



MANAGEMENT'S DISCUSSION AND ANALYSIS OF FINANCIAL CONDITIONS AND RESULTS OF OPERATIONS

For the three-month period ended June 30, 2023

August 28, 2023

This Management's Discussion and Analysis ("MD&A") of Origen Resources Inc. (the "Company" and "Origen") provides analysis of the Company's financial results for the three-month period ended June 30, 2023. The following information should be read in conjunction with the condensed interim consolidated financial statements including the notes thereto for the three-month period ended June 30, 2023 and with the audited financial statements for the year ended March 31, 2023, and the notes to those financial statements, prepared in accordance with International Financial Reporting Standards ("IFRS") and interpretations of the International Financial Reporting Interpretations Committee ("IFRIC"). Financial information contained herein is expressed in Canadian dollars, unless stated otherwise. All information in this MD&A is current as of August 28, 2023 unless otherwise indicated. Readers are cautioned that this MD&A contains "forward-looking statements" and that actual events may vary from management's expectations. Readers are encouraged to read the cautionary note contained herein regarding such forward-looking statements. This MD&A was reviewed, approved and authorized for issue by the Company's Audit Committee, on behalf of our Board of Directors, on August 24, 2023.

Description of Business

The Company was incorporated under the Business Corporations Act (British Columbia) ("BCBCA") on September 12, 2019. The address of its head office is located at Suite 488-625 Howe Street, Vancouver, British Columbia, Canada V6C 2T6. The Company's registered and records office is 1008 – 550 Burrard Street, Vancouver, British Columbia, Canada, V6C 2B5. The Company is listed on the Canadian Securities Exchange ("CSE") under the symbol ORGN and the Frankfurt Exchange under the symbol 4VX.

Origen is a dynamic mineral exploration company focused on project generation and exploration of its key assets that span a variety of commodities and jurisdictions.

The Company's key assets are made up of an option to earn a 100% interest in the Los Sapitos Lithium Project located in Argentina, a 100% interest in the NFLD Lithium Projects located in Newfoundland, and a 100%





interest in the LGM Property located in the Golden Triangle of British Columbia. In addition to property assets, Origen holds investments in West Mining Corp. (CSE: WEST), Forty Pillars Mining Corp. (CSE: PLLR) ("Forty Pillars"), Generation Gold Corp (TSXV: GEN), NevGold Corp. (TSXV: NAU) and Hawthorn Resources Corp. (CSE: HWTN).

Corporate

On July 27, 2023, the Company appointed Jason Cubitt to its board of directors. With a 30-year record in the natural resource industry, Mr. Cubitt brings extensive experience as a founder, sell-side dealer and buy-side institutional investor. He holds executive and board positions in both private and publicly traded companies, most recently as CEO and then non-executive director of Solis Minerals Ltd. Previously, Mr. Cubitt served as the director of investments for Vertus Investment Advisory and co-founded Ascenta Asset Management, where he held the position of managing director.

Overall Performance

The ability of the Company to continue as a going concern is dependent on its ability to obtain additional equity financing and achieve future profitable operations. As at June 30, 2023, the Company had working capital of \$222,211 (March 31, 2023 - \$179,412) and had not yet achieved profitable operations. The Company expects to incur further losses in the development of its business. All of these circumstances comprise a material uncertainty which may cast significant doubt on the Company's ability to continue as a going concern. While the Company has been successful in securing financings in the past, there is no assurance that it will be able to do so in the future. If the going concern assumption were not appropriate for these consolidated financial statements, it could be necessary to restate the Company's assets and liabilities on a liquidation basis.

There are many external factors that can adversely affect general workforces, economies and financial markets globally. Examples include, but are not limited to, the COVID-19 global pandemic and political conflict in other regions. It is not possible for the Company to predict the duration or magnitude of adverse results of such external factors and their effect on the Company's business or ability to raise funds.

2

Management Discussion and Analysis – June 30, 2023

Mineral Properties

		Arlington Property	Bonanza Mountain Project	Broken Handle Project	Wishbone Property	LGM Property	Middle Ridge Property	NFLD Lithium Project	Los Sapitos Lithium	Total
Acquisition Costs										
Closing, March 31, 2022	\$	133,420 \$	463,926	337,500 \$	- \$	624,833 \$	93,500	\$ 75,888	\$ 140,306 \$	1,869,373
Additions		-	-	-	-	-	40,000	-	186,334	226,334
Recoveries		(20,000)	-	(44,500)	-	-	-	-	-	(64,500)
Closing, March 31, 2023		113,420	463,926	293,000	-	624,833	133,500	75,888	326,640	2,031,207
Additions		-	-	-	2,101,879	-	-	-	-	2,101,879
Closing, June 30, 2023		113,420	463,926	293,000	2,101,879	624,833	133,500	75,888	326,640	4,133,086
Exploration Costs										
Closing, March 31, 2022		101,817	(4,317)			350,950	115,033	352,940	19,000	935,423
Assays		101,017	(4,517)	_	_	56,326	113,033	27,334	3,053	86,713
Drilling		_	_	_	_	405,014	_	27,334		405,014
Equipment, field supplies, and other		_	_	_	_	877,280	_	201,711	133,845	1,212,836
Recoveries		(137,263)	-	-	-	(27,570)	-	(83,050)	-	(247,883)
Closing, March 31, 2023	-	(35,446)	(4,317)	-	-	1,662,000	115,033	498,935	155,898	2,392,103
Assays		-	-	-	-	-	-	-	18,419	18,419
Equipment, field supplies, and other		-	-	-	-	-	-	12,474	50,193	62,667
Staking		-	-	-	-	-	-	251,255	-	251,255
Closing, June 30, 2023		(35,446)	(4,317)	-	-	1,662,000	115,033	762,664	224,510	2,724,444
Balance, June 30, 2023	\$	77,974 \$	459,609	293,000 \$	2,101,879 \$	2,286,833 \$	248,533	\$ 838,552	\$ 551,150 \$	6,857,530



Below is a description of the material mineral projects and the underlying agreements:

Arlington Property, British Columbia

The Company owned a 100% interest in the Arlington Property located in British Columbia. On April 15, 2021, the Company increased the size of its Arlington property through the purchase of a 100% interest in the Fresh Pot claims in Beaverdell, British Columbia by paying \$3,500 in cash and issuing 200,000 common shares with a fair value of \$66,000. The Fresh Pot claims are subject to a 1% NSR royalty, which can be purchased by the Company for \$1,000,000.

The Company entered into an option agreement with Generation Gold Corp. (formerly Jessy Ventures Corp.) ("GEN") on September 17, 2021, whereby GEN has the right to acquire a 60% interest in the Arlington Property. Pursuant to the option agreement, GEN will be paying the Company \$185,000, issuing 2,000,000 common shares and incurring \$750,000 in exploration expenditures on the property as follows:

- Paying \$10,000 upon signing as a non-refundable deposit (received);
- Issuing 200,000 common shares upon final receipt of final approval of the option agreement by the TSX Venture Exchange (the "Exchange Approval Date") (received 200,000 common shares of GEN valued at \$20,000);
- Paying \$25,000, issuing 300,000 common shares and incurring \$125,000 in exploration expenditures on or before the first anniversary of the Exchange Approval Date;
- Paying \$50,000, issuing 500,000 common shares and incurring \$250,000 in exploration expenditures on or before the second anniversary of the Exchange Approval Date; and
- Paying \$100,000, issuing 1,000,000 common shares and incurring \$375,000 in exploration expenditures on or before the third anniversary of the Exchange Approval Date.

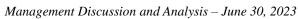
Any shortfall in cumulative exploration expenditures can be settled in either cash or common shares at the option of the Company. GEN was also required to reimburse the Company for the costs that have been incurred on the recently completed exploration program on the Fresh Pot claims totaling approximately \$110,000 within 5 days of the Exchange Approval Date. On October 13, 2022, the terms of the required reimbursement were amended such that GEN issued 900,000 common shares at a deemed price of \$0.10 per share (received 900,000 common shares of GEN valued at \$90,000) and paid \$20,000 in cash (received).

Upon exercise of the option, the Company will be granted a 1.5% NSR royalty on the property, of which GEN can purchase 1% of the NSR royalty for \$1,000,000 within one year of commencement of commercial production.

On December 21, 2022, GEN announced that it received final approval from the TSX Venture Exchange and changed its name from Jessy Ventures Corp. to Generation Gold Corp.

Bonanza Mountain Project, British Columbia

The Company holds a 100% interest in the Bonanza Mountain Project in the historic Knight's Mining Camp, Grand Forks area, British Columbia. To complete the obligation to earn its 100% interest, the Company issued 300,000 common shares, valued at \$54,000, during the year ended March 31, 2021.





On June 12, 2020, the Company granted Tearlach an option to acquire a 75% interest in the project by paying an aggregate of \$210,000 (\$35,000 received), issuing 500,000 common shares over a 3-year period (100,000 common shares received), and incurring \$500,000 in exploration expenditures.

During the year ended March 31, 2022, Tearlach elected to terminate the option agreement.

Broken Handle Project, British Columbia

On May 11, 2020, the Company acquired a 100% interest in the Broken Handle Project located in Grand Forks, British Columbia, through issuance of 1,500,000 shares valued at \$352,500. The property is subject to a 1% NSR royalty. The Company has the option to purchase 0.5% of the 1% NSR royalty for \$1,000,000.

On December 15, 2020, the Company granted Hawthorn an option to acquire a 75% interest in the project by incurring \$500,000 in exploration expenditures on the property, paying the Company \$250,000 (\$35,000 received) and issuing 1,000,000 common shares (150,000 common shares received) as follows:

- Paying \$15,000 upon signing (received);
- Paying \$25,000 (received) and issuing 150,000 common shares (received 150,000 shares of Hawthorn valued at \$19,500) within 15 days of listing approval from a recognized Canadian stock exchange and acceptance of the 43-101 report ("Exchange Approval Date");
- Issuing 200,000 common shares and incurring \$100,000 in exploration expenditures on or before 12 months after the Exchange Approval Date;
- Paying \$60,000 on or before 18 months of the Exchange Approval Date;
- Paying \$70,000 and issuing 250,000 common shares on or before the second anniversary of the Exchange Approval Date; and
- Paying \$80,000, issuing 400,000 common shares and incurring \$400,000 in exploration expenditures on or before the third anniversary of the Exchange Approval Date.

Upon exercise of the option, the Company will be granted a 1.5% NSR royalty on the property, of which Hawthorn can purchase 1% of the NSR royalty for \$1,000,000 within one year of commencement of commercial production. This transaction is deemed to be a related party transaction by virtue of common directors.

On February 23,2023, Hawthorn announced that it received final approval from the CSE.

LGM Property and Wishbone Property, British Columbia

On May 27, 2020, the Company entered into a Sale and Assignment Agreement to acquire a 100% interest in the LGM Property located in British Columbia and an option to acquire a 100% interest in the Wishbone Property located in British Columbia from Orogenic Regional Exploration Ltd. ("Orogenic"). The transaction is deemed to be a related party transaction by virtue of two common directors.

In consideration for the assignment and the property transfer, the Company:

• Paid a non-interest-bearing advance to Orogenic in the amount of \$25,000 which was repayable by September 10, 2020 with a fee of up to \$10,000 (\$35,000 was received, of which \$10,000 was recorded as recovery against acquisition costs);

5



- Issued 5,000,000 common shares (issued and valued at \$700,000); and
- Granted Orogenic a right to appoint a further member to the Board of Directors of the Company.

The LGM and Wishbone Properties are subject to NSR royalties of 2% and 1%, respectively.

During the year ended March 31, 2021, the Company paid \$63,500 in relation to reclamation deposits associated with the LGM and Wishbone Properties.

Wishbone Property

Pursuant to the option agreement dated May 29, 2019 to acquire 100% interest of the Wishbone Property, the Company was to:

- Pay \$10,000 (paid by Orogenic) and issue 100,000 common shares (issued by Orogenic) upon execution of option agreement;
- Pay \$15,000 (paid) and issue 100,000 common shares (issued and valued at \$14,000) by May 29, 2020;
- Pay \$25,000 (paid) and issue 100,000 common shares (issued and valued at \$35,000) by May 29, 2021;
- Pay \$50,000 and issue 200,000 common shares by May 29, 2022 (paid and issued by Forty Pillars);
- Pay \$50,000 (paid) and issue 200,000 common shares by May 29, 2023 (issued and valued at \$30,000).
- On exercise of the option, advance royalty payments of \$10,000 cash commencing on May 29, 2024 until the commencement of commercial production.

On October 4, 2021, the Company entered into an assignment agreement with Forty Pillars to transfer to Forty Pillars a 100% interest in the Wishbone Property.

In consideration for the assignment and the property transfer, the Company:

- Received \$1,000,000 in cash from Forty Pillars;
- Issued a \$2,000,000 promissory note to Forty Pillars with a three-year term bearing interest at 5% per annum, payable monthly; and
- Received a 1% NSR royalty of which 50% of the NSR can be purchased by Forty Pillars prior to commercial production for \$1,000,000.

Forty Pillars was obligated to make the remaining share issuances and cash payments under the original property agreement. Forty Pillars has also reimbursed the Company \$140,089 for geophysical exploration costs incurred.

During the year ended March 31, 2022, the Company recorded a gain on sale of Wishbone of \$2,795,413.

On June 28, 2023, the Company entered into an agreement whereby it repurchased the rights to the Wishbone Property from Forty Pillars in exchange for extinguishment of the promissory note of \$2,021,879 and recognized additions to exploration and evaluation assets of \$2,021,879.





Training ement 2 the above to the area training and the co, 202

LGM Property

The LGM project hosts three highly prospective exploration zones comprising the Red, Grizzly and Lucifer zones, and borders Evergold Corp.'s Snoball project. In the Red Zone area, the newly exposed gossanous exploration targets lie within Hazelton Group rocks along the Northmore Fault and bear geological and structural similarities to mineralization on the adjacent Snoball property immediately to the northwest. The Grizzly prospect is a Cu-Au porphyry target defined by a 1200 m x 500 m Cu-Au soil anomaly and the Lucifer target consists of a 300m x 300m gold-in-soil anomaly discovered by Noranda in 1991 and has only experienced minimal field exploration to date.

On August 5, 2020, the Company announced the commencement of fieldwork at three gold-copper target areas (Red Zone, Grizzly, and Lucifer) on the LGM Property, comprising 26,771 hectares in the highly prospective Golden Triangle of Northwest British Columbia.

On July 21, 2022, the Company announced that it has mobilized crews for its inaugural drill program at the LGM Property.

Key Highlights

- All drill targets are shallow and have never been tested.
- New district-scale copper-molybdenum porphyry target with associated anomalous rhenium values in the heart of the Golden Triangle.
- Priority gold target in addition to adjacent copper-molybdenum porphyry target.
- Coincident geochemical, geophysical and alteration anomalies was the focus of drilling.
- Drilling had commenced at the Hidden Gold Zone, one of three high priority targets.

Three priority areas in the 4 km by 5km district-scale Lulu porphyry area ("Lulu") were drilled during the program. The targets exhibit geochemical and geophysical similarities to other large nearby porphyry deposits and encompasses multiple high-priority prospects of which the Long Ridge, Hidden Gold and the Lulu targets will be tested in this program. LGM drilling sites were selected to support testing multiple geological, geochemical and geophysical targets from each location, thereby maximizing the Company's ability to continue advancing this project. Modelling of the magnetics and VTEM geophysical surveys flown last summer has upgraded the potential and priority ranking for both the copper-molybdenum-rhenium Long Ridge and the Hidden Gold zones. The geophysics has revealed coincident magnetic and EM conductivity features that closely overlap the Long Ridge surface geochemical anomaly, making for a very compelling drill target. In addition, the geophysical features extend to the north of Long Ridge into an unexplored area, indicating a larger target than currently expressed by the geochemical anomaly. At the Hidden Gold zone, geophysical interpretation has highlighted potential structural controls, and the geophysics displays a larger target corridor underlying the zone than currently defined by the surface geochemical anomaly. Assays from this drilling program should be received shortly.

Middle Ridge Property, Newfoundland

On October 28, 2020, the Company entered into an option agreement to acquire a 100% interest in the Middle Ridge Pond Property located in Newfoundland from private vendors. Pursuant to the option agreement, the Company is to:

7



- Pay \$16,000 (paid) and issue 100,000 common shares (issued and valued at \$13,000) by November 1,
 2020;
- Pay \$15,000 (paid) and issue 150,000 common shares (issued and valued at \$49,500) by November 1,
 2021;
- Pay \$25,000 (paid by Nord) and issue 200,000 common shares by November 1, 2022 (issued and valued at \$40,000);
- Pay \$25,000 and issue 250,000 common shares by November 1, 2023; and
- Pay \$35,000, issue 400,000 common shares and incur exploration expenditures of \$750,000 by November 1, 2024.

The property is subject to a 2% NSR royalty, of which 1% NSR royalty can be purchased for \$1,000,000.

On November 4, 2022, the Company entered into an assignment and assumption agreement with Nord Battery Resources (formerly 1345984 B.C. Ltd) ("Nord") for the Middle Ridge Property. Nord is a private company that intends to enter into a transaction with a publicly traded entity (the "Transaction"). In consideration for the agreement, Nord will issue 500,000 common shares to the Company on completion of the Transaction, and assume the \$25,000 option payment due November 1, 2022 (paid by Nord) and the subsequent option payments and share issuances of the underlying agreement. On July 6, 2023, the Company extended the due date of Nord's issuance of 500,000 common shares to September 30, 2023.

NFLD Lithium Project, Newfoundland

During the year ended March 31, 2021, the Company acquired a 100% interest in the NFLD Lithium Project by staking.

On June 10, 2021, the Company purchased additional lithium claims within the NFLD Lithium Project. The Company paid a total of \$2,770, issued 100,000 common shares (issued and valued at \$33,000) and granted a 1% NSR royalty to private vendors. 0.5% of the NSR royalty can be purchased prior to commercial production for \$500,000. An 'Area of Mutual Interest' was also granted within the existing boundaries of the NFLD Lithium Project (the "AMI"). If the Company stakes new claims within the AMI, the staked claims will become part of the NFLD Lithium Project and its NSR royalty. If the vendors staked or caused to stake any new claims within the AMI on or before June 10, 2023, the Company must issue an additional 10,000 common shares per claim staked.

On September 21, 2022 ("Effective Date"), the Company granted Nord an option to acquire a 100% interest in the project. Pursuant to the option agreement, Nord was to:

- Pay \$100,000 (received \$74,000) and issue 7,000,000 common shares of a public, or soon to be public company within 90 days of the Effective Date; and
- Pay \$150,000 and grant the Company a 1.5% NSR royalty within 12 months of the Effective Date.

During the year ended March 31, 2023, Nord elected to terminate the option agreement. The \$74,000 in option payments received and \$2,000 in legal fees were repaid to Nord through the issuance of 304,000 units to Nord on May 24, 2023, valued at \$76,000.



Los Sapitos Lithium Project, Argentina

On October 1, 2021, the Company entered into an option agreement to acquire a 100% interest in the Los Sapitos Lithium Project (the "Project") located in Argentina from private vendors. On September 30, 2022, October 18, 2022 and November 30, 2022, certain terms of the option agreement were amended. Pursuant to the option agreement, the Company is to:

- Pay USD\$25,000 (paid) upon signing;
- Pay USD\$25,000 (paid) and issue 200,000 common shares (issued and valued at \$72,000) on November 15, 2021;
- Pay USD\$10,000 (paid) and issue 200,000 common shares by October 15, 2022 (issued and valued at \$34,000);
- Pay USD\$75,000 by December 15, 2022 (paid);
- Incur USD\$200,000 in exploration expenditures on or before December 15, 2022 (satisfied in March 2023);
- Pay USD\$75,000 and issue 200,000 common shares on each anniversary of December 15, 2021 for four years beginning on the second anniversary until the Company completes a reorganization; and
- Incur an additional USD\$4,800,000 in exploration expenditures on or before December 15, 2026.

If the Company re-organizes its lithium assets in a reorganization to an affiliate company or sale transaction to a third-party company, acceptable by the private vendors, the required exploration expenditures totaling USD\$5,000,000 are not required. In addition, the Company shall:

- a) Issue to the private vendors the greater of:
 - 1,000,000 common shares of the affiliate or third-party company; or
 - Number of common shares of the affiliate or third-party company having a fair market value of USD\$1,000,000.
- b) Use its best efforts to enter into five year services contracts with Petra Gold Servicios Mineros S.R.L and one of the private vendors, for the supply of geological and logistical services, and corporate management services, respectively.

As the payment of USD\$75,000 (paid in March 2023) by December 15, 2022 was not met, the Company paid a late fee of USD\$5,000 each month to the private vendors (paid for December 2022, January 2023, February 2023, and March 2023).

On September 6, 2022, the Company announced that it has received results from its initial sampling program on its prospective lithium bearing Los Sapitos project in San Juan Province, Argentina.

Highlights

- Evidence of three lithium target styles (brine, hot spring and clay hosted) within the Los Sapitos area;
- Of the 12 sites sampled, four of these contained clay mineralogy favourable for hosting lithium;
- Brine temperatures increase toward the higher lithium values suggesting a hot spring near or as a source of lithium; and
- Sites with illite clay signatures have significantly higher lithium by strong acid digestion.



During the year ended March 31, 2021, the Company staked additional concessions to expand the area of the Project. The total Project area includes 7 concessions in the San Juan province and 3 concessions in the La Rioja province. In February 2023, the provincial government passed a resolution to cease the concessions in the La Rioja province. As at March 31, 2023, management has filed a legal appeal against this decision for which a conclusion remains pending with the Supreme Court of the province.

On July 24, 2023 the Company released partial preliminary lithium results from sampling at its Los Sapitos Lithium Project. A series of silt samples collected from the Los Sapitos salar were treated with both an acid and a purified water wash. The results show that significant lithium is found both in clays and in evaporite mineralization on the eastern margin of the basin with results of up to 824 milligrams per litre (mg/L). Brine samples collected from the western part of the basin returned the most anomalous results from a small depression in the west of the salar, close to those found during previous sampling programs. Basin morphology is now thought to be governed by a regional thrust faulting that runs through the property forming a significant depression and catchment for lithium-bearing fluids. Sampling to the southwest returned both clay and brines with elevated lithium, further evidence that a separate basin exists at lower elevations in the Los Sapitos area.

<u>Investments</u>

	Number of Common Shares			Fair Value		
	June 30,	March 31,		June 30,		March 31,
	2023	2023		2023		2023
West Mining Corp. (WEST)	10,000	10,000	\$	350	\$	450
Opawica Explorations Inc. (OPW)	-	44,500	\$	-	\$	6,230
Generation Gold Corp. (GEN)	1,100,000	1,100,000	\$	82,500	\$	77,000
NevGold Corp. (NAU)	-	31,500	\$	-	\$	12,285
Hawthorn Resources Corp. (HWTN)	150,000	150,000	\$	21,000	\$	19,500
			\$	103,850	\$	115,465

	Number of Share Purchase Warrants			Fair Value			
	June 30, March 31,			June 30,		March 31,	
	2023	2023		2023		2023	
Opawica Explorations Inc. (OPW)	-	37,500	\$	-	\$	-	
Alpha Copper Corp. (ALCU) (1)	350,000	350,000	\$	45	\$	2,233	
Forty Pillars Mining Corp. (PLLR) (2)	5,000,000	5,000,000	\$	917	\$	7,598	
			\$	962	\$	9,831	

⁽¹⁾ Each share purchase warrant is exercisable for one common share at an exercise price of \$0.60 per common share until January 21, 2024.

The movements in investments during the three months ended June 30, 2023 and the year ended March 31, 2023 are summarized as follows:

⁽²⁾ Each share purchase warrant is exercisable for one common share at an exercise price of \$0.24 per common share until October 28, 2024.



	Con	nmon Shares	S	hare Purchase Warrants	Tot	al Investments
Balance, March 31, 2022	\$	773,367	\$	478,405	\$	1,251,772
Additions		238,495		-		238,495
Disposals		(367,354)		-		(367,354)
Realized gain		16,403		-		16,403
Unrealized loss		(545,446)		(468,574)		(1,014,020)
Balance, March 31, 2023		115,465		9,831		125,296
Disposals		(18,658)		-		(18,658)
Realized gain		143		-		143
Unrealized gain (loss)		6,900		(8,869)		(1,969)
Balance, June 30, 2023	\$	103,850	\$	962	\$	104,812

Exploits Gold Corp.

On June 4, 2020, the Company entered into a strategic investment agreement with Exploits Gold Corp. ("Exploits Gold"). Exploits Gold was a private exploration company. The Company was granted an exclusive one year right of first refusal to acquire any of the new projects generated by Exploits Gold in exchange for 666,667 common shares of Exploits Gold for gross proceeds of \$100,000.

On September 1, 2020, the Company entered into a share purchase and sale agreement with Crest Resources Inc. ("Crest") to purchase additional shares of Exploits Gold. The Company purchased 3,000,000 common shares of Exploits Gold from Crest in exchange for 4,200,000 common shares of the Company valued at \$840,000. This transaction is non-arm's length due to common directors between the companies.

Exploits Gold was acquired by Exploits Discovery Corp. (formerly Mariner Resources Corp.) ("Exploits") on September 18, 2020, resulting in the Company's strategic investment becoming a reporting issuer traded on the CSE.

During the year ended March 31, 2023, the Company sold 582,222 common shares of Exploits for net proceeds of \$142,681.

These transactions are deemed to be related party transactions by virtue of common directors.

West Mining Corp.

During the year ended March 31, 2021, the Company acquired 110,000 units of West Mining Corp. ("West") at a price of \$0.18 per unit totaling \$19,800. Each unit is comprised of one common share and one-half of one common share purchase warrant. Each whole warrant is exercisable into a common share at an exercise price of \$0.35 for 2 years. On initial recognition, no value was assigned to the share purchase warrants. The common share purchase warrants expired on December 15, 2022.

On November 4, 2020, the Company received 500,000 common shares of West in relation to the Kagoot Brook Project valued at \$90,000.

During the year ended March 31, 2022, the Company sold 100,000 common shares of West for net proceeds of \$69,093.



Tearlach Resources Ltd.

On January 22, 2021, the Company received 100,000 common shares of Tearlach Resources Ltd. ("Tearlach") in relation to the Bonanza Mountain Project valued at \$8,000.

During the year ended March 31, 2023, the Company sold 100,000 common shares of Tearlach for net proceeds of \$14,810.

Opawica Explorations Inc.

On May 31, 2021, the Company purchased 750,000 units of Opawica Explorations Inc. ("Opawica") for a total of \$300,000. Each unit is comprised of one common share and one-half of one share purchase warrant, with each whole warrant exercisable at \$0.60 per common share until May 31, 2023. This transaction is non-arm's length as an officer and director of the Company is also an officer and director of Opawica. On initial recognition, no value was assigned to the share purchase warrants. The common share purchase warrants expired unexercised on May 31, 2023.

During the year ended March 31, 2022, the Company purchased an additional 200,000 common shares of Opawica for \$72,133.

On March 9, 2023, Opawica completed a share consolidation on a 10 for 1 basis. All references to Opawica share and per share amounts in these consolidated financial statements have been retroactively restated for the share consolidation.

During the year ended March 31, 2023, the Company sold 50,500 common shares of Opawica for net proceeds of \$7,363.

During the three months ended June 30, 2023, the Company sold 44,500 common shares of Opawica for net proceeds of \$6,138.

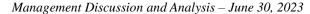
Alpha Copper Corp. (CAVU Energy Metals Corp.)

On January 21, 2022, the Company purchased 500,000 units of CAVU Energy Metals Corp. ("CAVU") for a total of \$200,000. Each unit is comprised of one common share and one share purchase warrant, with each whole warrant exercisable at \$0.60 per common share until January 21, 2024. On initial recognition, no value was assigned to the share purchase warrants.

During the year ended March 31, 2023, the Company sold 500,000 common shares of CAVU for net proceeds of \$125,810.

On December 19, 2022, CAVU was acquired by Alpha Copper Corp. ("ALCU") pursuant to a plan of arrangement. As a result, each holder of a common share of CAVU received 0.7 common share of ALCU. Warrants of CAVU were also exchanged for ALCU warrants based on the 0.7 exchange ratio. Prior to the exchange date, the Company had sold all of its common shares of CAVU.

As at June 30, 2023, the ALCU warrants were valued using the Black-Scholes option pricing model with the following inputs: expected life – 0.56 years; risk-free rate of 4.58%; stock price of \$0.11; exercise price of \$0.85; and volatility of 94%.





13



Forty Pillars Mining Corp.

On October 28, 2021, the Company purchased 5,000,000 units of Forty Pillars at a price of \$0.20 per unit. Each unit is comprised of one common share and one common share purchase warrant, with each warrant exercisable for one common share at an exercise price of \$0.24 per common share until October 28, 2024. On initial recognition, no value was assigned to the share purchase warrants.

The Company has used the equity method to account for its common shares of Forty Pillars and has recognized an investment in associate on the consolidated financial statements.

On February 22, 2022, Forty Pillars completed a share consolidation on a 2 for 1 basis. All references to Forty Pillar share and per share amounts in these condensed interim consolidated financial statements have been retroactively restated.

As at June 30, 2023, the warrants were valued using the Black-Scholes option pricing model with the following inputs: expected life -1.33 years; risk-free rate of 4.21%; stock price of \$0.02; exercise price of \$0.24; and volatility of 100%.

NevGold Corp.

On July 25, 2022, the Company purchased 200,000 common shares of NevGold Corp. ("NevGold") for a total of \$108,995.

During the year ended March 31, 2023, the Company sold 168,500 common shares of NevGold for net proceeds of \$76,690.

During the three months ended June 30, 2023, the Company sold 31,500 common shares of NevGold for net proceeds of \$12,520.

Generation Gold Corp.

On December 16, 2022, the Company received 1,100,000 common shares of Generation Gold Corp. ("GEN") in relation to the Arlington Property option agreement valued at \$110,000. 200,000 common shares were received pursuant to final approval of the option agreement by the TSX Venture Exchange, and 900,000 common shares were received pursuant to the required reimbursement.

Hawthorn Resources Corp.

On March 30, 2023, the Company received 150,000 common shares of Hawthorn Resources Corp. ("Hawthorn") in relation to the Broken Handle Project option agreement valued at \$19,500.

Results of Operations

During the quarter ended June 30, 2023, the Company incurred a net loss of \$59,631 as compared to a net loss of \$1,023,809 for the quarter ended June 30, 2022.

Significant expenditures / movements included:

• Consulting fees of \$38,000 (2022 - \$20,500) – the increase related to higher consulting fees due to increased corporate activity.



- Unrealized loss on investments of \$1,969 (2022 \$793,541) the decrease is due to marking to market the Company's investments at period-end.
- Gain on extinguishment of promissory note of \$125,496 (2022 \$Nil) the increase is due to the
 extinguishment of the Forty Pillars promissory note receivable due to the Company's repurchase of
 the rights to the Wishbone Property.

Summary of Quarterly Reports

Results for the most recent quarters ending with the last quarter for the period ended June 30, 2023:

	Three Months Ended					
	June 30, 2023 \$	March 31, 2023 \$	December 31, 2022 \$	September 30, 2022 \$		
Interest income	46,227	46,044	47,873	49,965		
Net loss	(59,631)	(700,957)	(248,241)	(541,458)		
Basic loss per common share	(0.00)	(0.02)	(0.01)	(0.01)		
Diluted loss per common share	(0.00)	(0.02)	(0.01)	(0.01)		

	Three Months Ended					
	June 30, 2022 \$	March 31, 2022 \$	December 31, 2021 \$	September 30, 2021 \$		
Interest income	49,629	51,317	44,931	44,931		
Net (loss) income	(1,023,809)	(122,503)	2,247,398	(1,737,092)		
Basic (loss) earnings per common share	(0.03)	(0.00)	0.07	(0.05)		
Diluted (loss) earnings per common share	(0.03)	(0.00)	0.07	(0.05)		

During the three-month period ended September 30, 2021, the Company recognized an unrealized loss on the Company's investments of \$1,134,111, and a realized loss on the Company's investments of \$326,363.



During the three-month period ended December 31, 2021, the Company recognized a realized gain on the Company's investments of \$142,225. The Company also recognized a gain of \$2,795,413 on the sale of the Wishbone property.

During the three-month period ended March 31, 2022, the Company recognized an unrealized gain on the Company's investments of \$253,633, and a realized loss on the Company's investments of \$206,243.

During the three-month period ended June 30, 2022, the Company recognized an unrealized loss on the Company's investments of \$793,541, and an equity loss on its Investment in Forty Pillars of \$149,902.

During the three-month period ended September 30, 2022, the Company recognized a loss on sale of Investment in Forty Pillars of \$312,869, and an equity loss on its Investment in Forty Pillars of \$50,874.

During the three-month period ended December 31, 2022, the Company recognized share-based payments of \$54,107, and an equity loss on its Investment in Forty Pillars of \$38,165.

During the three-month period ended March 31, 2023, the Company recognized share-based payments of \$137,705, an impairment of Investment in Forty Pillars of \$734,999 and an unrealized loss on the Company's investments of \$55,944.

During the three-month period ended June 30, 2023, the Company recognized a gain on extinguishment of promissory note of \$125,496, and an equity loss of its Investment in Forty Pillars of \$81,940.

Mineral exploration is typically a seasonal business, and accordingly, the Company's operating expenses, and cash requirements will fluctuate depending upon the season and the level of activity. The Company's primary source of funding is through the issuance of share capital. When the capital markets are depressed, the Company's activity level normally declines accordingly. As capital markets strengthen, and the Company is able to secure equity financing with favourable terms, the Company's activity levels, and the size and scope of planned exploration projects will typically increase.

Related Party Transactions

Key management personnel are the persons responsible for the planning, directing and controlling the activities of the Company and include both executive and non-executive directors, and entities controlled by such persons. The Company considers all directors and officers of the Company to be key management personnel.

During the three months ended June 30, 2023, the Company entered into the following transactions with related parties:

Paid or accrued exploration costs of \$251,258 (2022 - \$161,207) that were capitalized as exploration and evaluation assets to a company controlled by a director of the Company.

Paid or accrued exploration costs of \$2,213 (2022 - \$Nil) that were capitalized as exploration and evaluation assets to a director of the Company.



Paid or accrued management fees of \$22,500 (2022 - \$22,500) to a company controlled by a director and Chief Executive Officer of the Company.

Paid or accrued management fees of \$nil (2022 - \$22,500) to a company controlled by a former director and President of the Company.

Paid or accrued consulting fees of \$18,000 (2022 - \$18,000) to a company controlled by a director of the Company.

Paid or accrued consulting fees of \$10,000 (2022 - \$Nil) to a director of the Company.

Paid or accrued rent of \$5,400 (2022 - \$5,400) to a company controlled by a director and Chief Executive Officer of the Company.

Paid or accrued professional fees of \$8,063 (2022 - \$7,628) to a company of which the Chief Financial Officer of the Company is an owner.

Paid or accrued professional fees of \$3,000 (2022 - \$3,000) to a company controlled by a director and Chief Executive Officer of the Company.

As at June 30, 2023, \$233,073 (March 31, 2023 - \$306,742) was included in accounts payable and accrued liabilities owing to officers and directors of the Company in relation to services provided and reimbursement of expenses.

Liquidity and Capital Resources

	June 30,	March 31,	
	2023	2023	
As At	\$	\$	
Working capital	222,211	179,412	
Deficit	(2,007,442)	(1,947,811)	
Cash	402,561	473,058	
Current assets	529,392	745,219	
Current liabilities	307,181	565,807	
Shareholders' equity	7,143,241	6,459,689	

The Company does not have any commitments for material capital expenditures, and none are presently contemplated other than normal operating requirements. The Company is dependent on the sale of common shares to finance its exploration activities, property acquisition payments and general and administrative costs. There can be no assurance that financing, whether debt or equity, will always be available to the Company in the amount required at any particular time, for any particular period, or if available, that it can be obtained on terms satisfactory to the Company.

The Company does not generate sufficient cash flow from operations to fund its exploration activities, its acquisitions and its administration costs. The Company is reliant on equity financing to provide the necessary cash to continue its operations.



	Three-month period ended June 30, 2023 \$	Three-month period ended June 30, 2022 \$
Cash used in operating activities	(532,143)	(322,649)
Cash used in investing activities	(251,537)	(276,183)
Cash provided by financing activities	713,183	68,210
Change in cash	(70,497)	(530,622)

Off Balance Sheet Agreements

As at June 30, 2023, the Company had no material off-balance sheet arrangements such as guarantee contracts, contingent interest in assets transferred to an entity, derivative instruments obligations or any obligations that trigger financing, liquidity, market or credit risk to the Company.

Subsequent Event

On August 8, 2023, the Company announced its intention to execute a normal course issuer bid ("NCIB") through the facilities of the CSE. Under the NCIB, the Company intends to acquire up to 2.22 million common shares in the capital of the Company, representing approximately 5% of its issued and outstanding common shares. No more than 2% of the outstanding shares may be purchased in any 30-day period. The NCIB will commence on August 15, 2023 and end no later than August 15, 2024. The Company may terminate the NCIB earlier if it feels it is appropriate to do so. PI Financial Corp. has been appointed to conduct the NCIB.

Critical Accounting Policies and Estimates

The details of the Company's accounting policies are presented in Note 3 of the financial statements for the year ended March 31, 2023.

Management Financial Risks

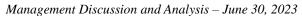
Financial instruments measured at fair value are classified into one of three levels in the fair value hierarchy according to the relative reliability of the inputs used to estimate the fair values. The three levels of the fair value hierarchy are:

Level 1 – Unadjusted quoted prices in active markets for identical assets or liabilities;

Level 2 – Inputs other than quoted prices that are observable for the asset or liability either directly or indirectly; and

Level 3 – Inputs that are not based on observable market data.

The fair values of the Company's cash, receivables and accounts payable and accrued liabilities approximate their carrying values due to their short-term nature. The Company's fair value of investments (except for warrants) were based on the quoted market prices of the shares as at June 30, 2023 and was therefore measured using Level 1 inputs. The fair value of the warrants were determined using certain Level 3 inputs,







as the Black-Scholes option pricing model was utilized. The Company's promissory note was measured as the present value of the discounted future cash flows.

The Company's risk exposures and the impact on the Company's financial instruments are summarized below:

Credit risk

Credit risk is the risk of potential loss to the Company if the counterparty to a financial instrument fails to meet its contractual obligations. The Company's credit risk is primarily attributable to its liquid financial assets including cash and receivables. The Company limits exposure to credit risk on liquid financial assets through maintaining its cash with high-credit quality financial institutions.

The majority of the Company's cash is held with major Canadian based financial institutions. Receivables are due from a government agency.

Liquidity risk

The Company's approach to managing liquidity risk is to ensure that it will have sufficient liquidity to meet liabilities when due. As at June 30, 2023, the Company had a cash balance of \$402,561 to settle current liabilities of \$307,181.

Market risk

Market risk is the risk of loss that may arise from changes in market factors such as interest rates, foreign exchange rates, and commodity and equity prices.

a) Interest rate risk

Interest rate risk is the risk the fair value or future cash flows of a financial instrument will fluctuate because of changes in market interest rates. Financial assets and liabilities with variable interest rates expose the Company to cash flow interest rate risk. The Company does not hold any financial liabilities with variable interest rates. The promissory note receivable bore interest at 5% per annum. The Company does maintain bank accounts which earn interest at variable rates, but it does not believe it is currently subject to any significant interest rate risk.

b) Foreign currency risk

Foreign currency risk is the risk that the fair value or future cash flows will fluctuate as a result of changes in foreign exchange rates. The Company's operations are carried out in Canada and Argentina. The Company does not have financial assets or liabilities in a foreign currency.

c) Price risk

The Company is exposed to price risk with respect to commodity and equity prices. Equity price risk is defined as the potential adverse impact on the Company's earnings due to movements in individual equity prices or general movements in the level of the stock market. Commodity price risk is defined as the potential adverse impact on earnings and economic value due to commodity price movements and volatilities. The Company closely monitors the commodity prices of precious metals, individual equity movements and the stock market to determine the appropriate course of action to be taken by the Company.



The Company's investments of \$104,812 are subject to fair value fluctuations. As at June 30, 2023, if the fair value of the Company's investments had decreased/increased by 10% with all other variables held constant, loss and comprehensive loss for the three-months ended June 30, 2023 would have been approximately \$10,500 higher/lower.

Risk and Uncertainties

The Company's operations and results are subject to a number of different risks at any given time. These factors include, but are not limited to, disclosure regarding exploration, additional financing, project delay, titles to properties, price fluctuations and share price volatility, operating hazards, insurable risk and limitations of insurance, management, foreign country and regulatory requirements, currency fluctuations and environmental regulation risk.

- a) the state of the capital markets, which will affect the ability of the Company's to finance mineral property acquisitions and expand its contemplated exploration programs;
- b) the prevailing market prices for base metals and precious metals;
- c) the consolidation and potential abandonment of the Company's property as exploration results provide further information relating to the underlying value of the property; and
- d) the ability of the Company to identify and successfully acquire additional mineral properties in which the Company may acquire an interest whether by option, joint venture or otherwise, in addition to or as an alternative to the property.

Other Risk Factors

Additional Financing

The Company has limited financial resources and provides no assurance that it will obtain additional funding for future acquisitions and development of projects or to fulfill its obligations under applicable agreements. The Company provides no assurance that it will be able to obtain adequate financing in the future or that the terms of such financing will be favourable. Failure to obtain such additional financing could result in delay or indefinite postponement of further exploration and development of the Company's properties with the possible dilution or loss of such interests. Further, revenues, financings and profits, if any, will depend upon various factors, including the success, if any, of exploration programs and general market conditions for natural resources. The Company provides no assurance that it can operate profitably or that it will successfully implement its plans for its further exploration and development of its properties.

Permits and Licenses

The Company will require licenses and permits from various governmental and non-governmental authorities for its operations. The Company has obtained, or plans to obtain, all necessary licenses and permits required to carry on the activities it is currently conducting or which it proposes to conduct under applicable laws and regulations. However, such licenses and permits are subject to change in regulations and in various operating



circumstances. The Company provides no assurance that it will obtain all necessary licenses and permits required to carry out exploration, development and mining operations.

Political Regulatory Risks

Any changes in government policy may result in changes to laws affecting ownership of assets, mining policies, monetary policies, taxation, rates of exchange, environmental regulations, and labour relations, repatriation of income and return of capital. This may affect both the Company's ability to undertake exploration and development activities in respect of the properties in the manner currently contemplated, as well as its ability to continue to explore, develop and operate the properties. The possibility that future governments may adopt substantially different policies, which might extend to expropriation of assets, cannot be ruled out.

Currency Risk

Currency fluctuations may affect the cash flow which the Company may realize from its operations, since most mineral commodities are sold in a world market in United States dollars. The Company's costs are incurred primarily in Canadian dollars.

Dependence on Key Individuals

The Company is dependent on a relatively small number of key personnel, the loss of any one of whom could have an adverse effect on the Company. In addition, the Company will be highly dependent upon contractors and third parties in the performance of its exploration and development activities. The Company provides no guarantee that such contractors and third parties will be available to carry out such activities on behalf of the Company or be available upon commercially acceptable terms.

Competitive Factors in the Precious and Base Metals Markets

Most mineral resources including precious and base metals are essentially commodities markets in which one would expect to be a small producer with an insignificant impact upon world production. As a result, production, if any, would be readily sold and would likely have no impact on world market prices. The significant downturn in the world economies in recent months has driven the commodities prices much lower which has made raising capital more difficult than past years.

Outstanding Share Data

The following table summarizes the outstanding share capital as of the date of the MD&A:

	Number	Exercise Pric	e Expiry Date
Common Shares	44,452,654	n/a	n/a
Stock Options	850,000	\$0.15	June 1, 2025
Stock Options	450,000	\$0.17	October 17, 2025
Stock Options	500,000	\$0.23	January 21, 2026
Stock Options	325,000	\$0.29	December 3, 2026
Stock Options	125,000	\$0.23	January 18, 2027
Stock Options	150,000	\$0.24	February 14, 2028
Stock Options	600,000	\$0.26	February 16, 2028
Warrants	800,000	\$0.50	July 29, 2024
Warrants	1,500,000	\$0.40	September 13, 2024
Warrants	532,000	\$0.40	November 24, 2024
Warrants	1,000,000	\$0.40	December 19, 2024

Escrowed Shares and Warrants

As at June 30, 2023, nil (March 31, 2023 - 233,424) common shares and nil (March 31, 2023 - 56,620) share purchase warrants of the Company were held in escrow. All escrowed common shares and share purchase warrants were released on May 5, 2023.

Forward-Looking Information

This MD&A, which contains certain forward-looking statements, are intended to provide readers with a reasonable basis for assessing the financial performance of the Company. All statements, other than statements of historical fact, are forward-looking statements. The words "believe", "expect", "anticipate", "contemplate", "target", "plan", "intends", "continue", "budget", "estimate", "may", "will", "schedule" and similar expressions identify forward looking statements. Forward looking statements are necessarily based upon a number of estimates and assumptions that, while considered reasonable by the Company, are inherently subject to significant business, economic and competitive uncertainties and contingencies.

Known and unknown factors could cause actual results to differ materially from those projected in the forward-looking statements. Such factors include, but are not limited to, fluctuations in the currency markets such as Canadian dollar, fluctuations in the prices of commodities, changes in government legislation, taxation, controls, regulations and political or economic developments in Canada, the United States, or other countries in which the Company carries or may carry on business in the future, risks associated with mining or development activities, the speculative nature of exploration and development, including the risk of obtaining necessary licenses and permits, and quantities or grades of reserves. Many of these uncertainties and contingencies can affect the Company's actual results and could cause actual results to differ materially from those expressed or implied in any forward-looking statements made by, or on behalf of, the Company. Readers are cautioned that forward-looking statements are not guarantees of future performance. There can be no assurance that such statements will prove to be accurate and actual results and future events could



differ materially from those acknowledged in such statements. The Company disclaims any intention or obligation to update or revise any forward-looking statements whether as a result of new information, future events or otherwise, except to the extent required by applicable laws.

Disclosure Controls and Procedures

Disclosure controls and procedures are intended to provide reasonable assurance that information required to be disclosed is recorded, processed, summarized, and reported within the time periods specified by securities regulations and that the information required to be disclosed is accumulated and communicated to management. Internal controls over financial reporting are intended to provide reasonable assurance regarding the reliability of financial reporting and the preparation of financial statements for external purposes in accordance with IFRS. In connection with National Instrument 52-109 (Certificate of Disclosure in Issuer's Annual and Interim Filings) ("NI 52-109"), the Chief Executive Officer and Chief Financial Officer of the Company have filed a Venture Issuer Basic Certificate with respect to the financial information contained in the condensed interim consolidated financial statements for the three-month period ended June 30, 2023 and this accompanying MD&A (together, the "Interim Filings").

In contrast to the full certificate under NI 52-109, the Venture Issuer Basic Certificate does not include representations relating to the establishment and maintenance of disclosure controls and procedures and internal control over financial reporting, as defined in NI 52-109. For further information the reader should refer to the Venture Issuer Basic Certificates filed by the Company with the Interim Filings on SEDAR at www.sedar.com.

Additional Information in relation to the Company

Additional information relating to the Company is available:

- (a) On SEDAR+ at www.sedarplus.ca under Origen Resources Inc
- (b) On Origen's website at https://origenresources.com/
- (c) In the Company's quarterly financial statements for the three-month period ended June 30, 2023 or the audited financial statements for the year ended March 31, 2023.