UNITED STATES SECURITIES AND EXCHANGE COMMISSION Washington, D.C. 20549

FORM 10-K

(Mark One)

[X] ANNUAL REPORT UNDER SECTION 13 OR 15(d) OF THE SECURITIES EXCHANGE ACT OF 1934

For the Fiscal Year Ended January 31, 2019

[] TRANSITION REPORT UNDER SECTION 13 OR 15(d) OF THE SECURITIES EXCHANGE ACT OF 1934

For the transition period from ______ to _____

Commission File Number 000-52055

RED METAL RESOURCES LTD.

(Exact name of registrant as specified in its charter)

<u>Nevada</u> (State or other jurisdiction of 20-2138504 (I.R.S. Employer Identification No.)

incorporation or organization) Identifica <u>278 Bay Street, Suite 102, Thunder Bay, ON P7B 1R8</u>

(Address of principal executive offices)

Registrant's telephone number, including area code: (807) 345-7384

Securities registered pursuant to Section 12(b) of the Act:

Title of each class N/A Name of each exchange on which each is registered N/A

Securities registered pursuant to Section 12(g) of the Act: Common Stock, \$0.001 par value

Indicate by check mark if the registrant is a well-known seasoned issuer, as defined in Rule 405 of the Securities Act. Yes [] No [X]

Indicate by check mark if the registrant is not required to file reports pursuant to Section 13 or Section 15(d) of the Act. Yes [] No [X]

Indicate by check mark whether the registrant (1) has filed all reports required to be filed by Section 13 or 15(d) of the Securities Exchange Act of 1934 during the preceding 12 months (or for such shorter period that the registrant was required to file such reports); and (2) has been subject to such filing requirements for the past 90 days. Yes [X] No []

Indicate by check mark whether the registrant has submitted electronically and posted on its corporate Web site, if any, every Interactive Data File required to be submitted and posted pursuant to Rule 405 of Regulation S-T (229.405 of this chapter) during the preceding 12 months (or for such shorter period that the registrant was required to submit and post such files). Yes [X] No []

Indicate by check mark if disclosure of delinquent filers pursuant to Item 405 of Regulation S-K is not contained herein, and will not be contained, to the best of registrant's knowledge, in definitive proxy or information statements incorporated by reference in Part III of this Form 10-K or any amendment to this Form 10-K.

Indicate by check mark whether the registrant is a large accelerated filer, an accelerated filer, a non-accelerated filer, a smaller reporting company or, an emerging growth company. See the definitions of "large accelerated filer," "accelerated filer," "smaller reporting company", and "emerging growth company", in Rule 12b-2 of the Exchange Act.

Large accelerated filer []	Accelerated filer []
Non-accelerated filer []	Smaller reporting company [X]
(Do not check if smaller reporting company)	Emerging growth company []

If an emerging growth company, indicate by check mark if the registrant has elected not to use the extended transition period for complying with any new or revised financial accounting standards provided pursuant to Section 13(a) of the Exchange Act.

Indicate by check mark whether the issuer is a shell company (as defined in Rule 12b-2 of the Exchange Act). Yes [] No [X]

State the aggregate market value of the voting and non-voting common equity held by non-affiliates computed by reference to the price at which the common equity was last sold, or the average bid and asked price of such common equity, as of the last business day of the registrant's most recently completed second fiscal quarter. As of July 31, 2018, the aggregate market value of the voting and non-voting common equity held by non-affiliates computed by reference to the average bid and ask price of the common equity was \$1,216,315.

Indicate the number of shares outstanding of each of the registrant's classes of common stock, as of the latest practicable date. The number of shares of the registrant's common stock, \$0.001 par value per share, outstanding as of May 16, 2019, was 37,504,588.

TABLE OF CONTENTS

Note about Forward-Looking Statements2Iem 1: Business2General2Upproved nineral properties4Competition19Raw materials19Dependence on major customers19Patterns' Trademarks' Licenses/Franchises/Concessions/Royalty Agreements/Labor Contracts19Dependence on major customers19Patterns' Trademarks' Licenses/Franchises/Concessions/Royalty Agreements/Labor Contracts19Dependence on major customers20Struchtures on research and development20Number of total employees and number of full-time employees20Item 1A: Risk Factors20Item 1B: Unresolved Staff Comments25Iem 2: Properties25Iem 3: Local Proceedings25Iem 4: Mine Safety Disclosures26Iem 5: Market for Registrant's Common Equity, Related Stockholder Matters and Issuer Purchases of Equity Securities26Iem 7: Management's Discussion and Analysis of Financial Condition and Results of Operations27Iem 7: Outoritatiants and Supplementary Data35Index to Financial Statements35Iem 9: Controls and Procedures36Iem 9: Other Information37Iem 10: Directors, Executive Officers and Corporate Governance37Iem 10: Directors, Executive Officers and Corporate Governance37Iem 10: Directors, Executive Officers and Corporate Governance37Iem 11: Executive Compensation40Iem 12: Security Ownership of Certain Beneficial Owners and Management	Glossary of Selected Mining and Technical Terms	1
General 2 Upproved mineral properties 2 Competition 19 Raw materials 19 Dependence on major customers 19 Patents Trademarks Licences Franchises Concessions Royalty Agreements/Labor Contracts 19 Costs and effects of compliance with environmental laws 20 Expenditures on research and development 20 Number of total employees and number of full-time employees 20 Item 1A: Risk Factors 20 Item 1B: Unresolved Staff Comments 25 Item 2: Properties 25 Item 3: Legal Proceedings 25 Item 4: Mine Safety Disclosures 26 Item 5: Market for Registrant's Common Equity, Related Stockholder Matters and Issuer Purchases of Equity Securities 26 Item 6: Selected Financial Data 27 Item 7: Management's Discussion and Analysis of Financial Condition and Results of Operations 27 Item 8: Financial Statements 35 Index to Financial Statements 35 Index to Financial Statements 36 Item 9: Changes in and Disagreements with Accountants on Accounting and Financial Disclosure 36 Item 9: Charlos and Proceedares	Note about Forward-Looking Statements	2
Upproved mineral properties 4 Connection 19 Raw materials 19 Dependence on main customers 19 Patents Trademarks/Licenses/Franchises/Concessions/Royally Agreements/Labor Contracts 20 Expenditures on research and development 20 Number of total employees and number of full-time employees 20 Item 1A: Risk Factors 20 Item 1B: Unresolved Staff Comments 25 Item 2: Properties 25 Item 3: Legal Proceedings 25 Item 4: Mine Safety Disclosures 26 Item 5: Market for Registrant's Common Equity, Related Stockholder Matters and Issuer Purchases of Equity Securities 26 Item 7: Management's Discussion and Analysis of Financial Condition and Results of Operations 27 Item 8: Financial Statements 35 Index to Financial Statements 35 Item 9: Changes in and Disagreements with Accountants on Accounting and Financial Disclosure 36 Item 9: Changes in and Disagreements with Accountants on Accounting and Financial Disclosure 36 Item 9: Changes in and Disagreements with Accountants on Accounting and Financial Disclosure 36 Item 9: Changes in and Disagreements with Accountants on Accounting and Fina	Item 1: Business	2
Upproved mineral properties 4 Connection 19 Raw materials 19 Dependence on main customers 19 Patents Trademarks/Licenses/Franchises/Concessions/Royally Agreements/Labor Contracts 20 Expenditures on research and development 20 Number of total employees and number of full-time employees 20 Item 1A: Risk Factors 20 Item 1B: Unresolved Staff Comments 25 Item 2: Properties 25 Item 3: Legal Proceedings 25 Item 4: Mine Safety Disclosures 26 Item 5: Market for Registrant's Common Equity, Related Stockholder Matters and Issuer Purchases of Equity Securities 26 Item 7: Management's Discussion and Analysis of Financial Condition and Results of Operations 27 Item 8: Financial Statements 35 Index to Financial Statements 35 Item 9: Changes in and Disagreements with Accountants on Accounting and Financial Disclosure 36 Item 9: Changes in and Disagreements with Accountants on Accounting and Financial Disclosure 36 Item 9: Changes in and Disagreements with Accountants on Accounting and Financial Disclosure 36 Item 9: Changes in and Disagreements with Accountants on Accounting and Fina	General	2
Competition 19 Raw matrials 19 Dependence on major customers 19 Petents/Trademarks/Licenses/Franchise/Concessions/Royalty Agreements/Labor Contracts 19 Costs and effects of compliance with environmental laws 20 Expenditures on research and development 20 Number of total employees and number of full-time employees 20 Item 1A: Risk Factors 20 Item 1B: Unresolved Staff Comments 25 Item 2: Properties 25 Item 3: Lecal Proceedings 25 Item 4: Mine Safety Disclosures 26 Item 5: Market for Registrant's Common Equity, Related Stockholder Matters and Issuer Purchases of Equity Securities 26 Item 7: Management's Discussion and Analysis of Financial Condition and Results of Operations 27 Item 7: Auangement's Discussion and Analysis of Financial Condition and Results of Operations 27 Item 7: Auangement's Discussion and Analysis of Financial Condition and Results of Operations 27 Item 7: Auantitative Disclosures about Market Risk 34 Item 9: Changes in and Disagreements with Accountants on Accounting and Financial Disclosure 36 Item 9: Changes in and Disagreements with Accountants on Accounting and Financial Disclosure <		
Dependence on major customers 19 Patents/Trademarks/Licenses/Franchises/Concessions/Royalty Agreements/Labor Contracts 19 Costs and effects of compliance with environmental laws 20 Expenditures on research and development 20 Number of total employees and number of full-time employees 20 Iem 1A: Risk Factors 20 Iem 1B: Unresolved Staff Comments 25 Item 2: Properties 25 Iem 3: Legal Proceedings 25 Iem 4: Mine Safety Disclosures 26 Item 5: Market for Registrant's Common Equity, Related Stockholder Matters and Issuer Purchases of Equity Securities 26 Item 7: Management's Discussion and Analysis of Financial Condition and Results of Operations 27 Item 7: Management's Discussion and Analysis of Financial Condition and Results of Operations 27 Item 7: Management's Discussion and Analysis of Financial Condition and Results of Operations 27 Item 7: Management's Discussion and Analysis of Financial Condition and Results of Operations 27 Item 7: Management's Discussion and Analysis of Financial Condition and Results of Operations 27 Item 7: Management's Discussion and Analysis of Financial Condition and Results of Operations 26 Item 17: Quantitative and Supplementary Data <td></td> <td>19</td>		19
Patents/Tradematks/Licenses/Franchises/Concessions/Royalty/Agreements/Labor Contracts 19 Costs and effects of compliance with environmental laws 20 Expenditures on research and development 20 Number of total employees and number of full-time employees 20 Item 1A: Risk Factors 20 Item 1A: Risk Factors 20 Item 1B: Unresolved Staff Comments 25 Item 3: Legal Proceedings 25 Item 3: Legal Proceedings 26 Item 4: Mine Safety Disclosures 26 Item 5: Market for Registrant's Common Equity, Related Stockholder Matters and Issuer Purchases of Equity Securities 26 Item 7: Management's Discussion and Analysis of Financial Condition and Results of Operations 27 Item 7A: Quantitative and Qualitative Disclosures about Market Risk 34 Item 9. Changes in and Disagreements with Accountants on Accounting and Financial Disclosure 36 Item 9A: Controls and Procedures 36 Item 9B: Other Information 37 Item 11: Executive Compensation 40 Item 12: Security Ownership of Certain Beneficial Owners and Management 40 Item 12: Security Ownership of Certain Beneficial Owners and Management 41 Item 12: Secu	Raw materials	19
Costs and effects of compliance with environmental laws20Expenditures on research and development20Number of total employees and number of full-time employees20Item 1A: Risk Factors20Item 1B: Unresolved Staff Comments25Item 2: Properties25Item 3: Legal Proceedings25Item 4: Mine Safety Disclosures26Item 5: Market for Registrant's Common Equity, Related Stockholder Matters and Issuer Purchases of Equity Securities26Item 6: Selected Financial Data27Item 7: Management's Disclosures about Market Risk34Item 8: Financial Statements and Supplementary Data35Index to Financial Statements35Item 9: Changes in and Disagreements with Accounting and Financial Disclosure36Item 9: Changes in and Disagreements with Accountants on Accounting and Financial Disclosure37Item 11: Executive Officers and Corporate Governance37Item 12: Security Ownership of Certain Beneficial Owners and Management41Item 14: Principal Accounting Fees and Services42Item 14: Principal Accounting Fees and Services42		19
Expenditures on research and development20Number of total employees and number of full-time employees20Item 1A: Risk Factors20Item 1B: Unresolved Staff Comments25Item 2: Properties25Item 3: Legal Proceedings25Item 4: Mine Safety Disclosures26Item 5: Market for Registrant's Common Equity, Related Stockholder Matters and Issuer Purchases of Equity Securities26Item 5: Market for Registrant's Common Equity, Related Stockholder Matters and Issuer Purchases of Equity Securities26Item 6: Selected Financial Data27Item 7: Management's Discussion and Analysis of Financial Condition and Results of Operations27Item 7: Quantitative and Qualitative Disclosures about Market Risk34Item 8: Financial Statements35Index to Financial Statements35Item 9: Changes in and Disagreements with Accountants on Accounting and Financial Disclosure36Item 9B: Other Information37Item 10: Directors, Executive Officers and Corporate Governance37Item 11: Executive Compensation40Item 12: Security Ownership of Certain Beneficial Owners and Management41Item 13: Certain Relationships and Related Transactions, and Director Independence42Item 14: Principal Accounting Fees and Services42		
Number of total employees and number of full-time employees20Item 1A: Risk Factors20Item 1B: Unresolved Staff Comments25Item 2: Properties25Item 3: Legal Proceedings25Item 4: Mine Safety Disclosures26Item 5: Market for Registrant's Common Equity, Related Stockholder Matters and Issuer Purchases of Equity Securities26Item 6: Selected Financial Data27Item 7: Management's Discussion and Analysis of Financial Condition and Results of Operations27Item 7: Management's Discussion and Analysis of Financial Condition and Results of Operations35Index to Financial Statements35Index to Financial Statements35Item 9A: Controls and Procedures36Item 9B: Other Information37Item 10: Directors, Executive Officers and Corporate Governance37Item 11: Executive Compensation40Item 12: Security Ownership of Certain Beneficial Owners and Management41Item 14: Principal Accounting Fees and Services42Item 14: Principal Accounting Fees and Services42		
Item 1A: Risk Factors 20 Item 1A: Risk Factors 20 Item 1B: Unresolved Staff Comments 25 Item 2: Properties 25 Item 3: Legal Proceedings 25 Item 4: Mine Safety Disclosures 26 Item 5: Market for Registrant's Common Equity, Related Stockholder Matters and Issuer Purchases of Equity Securities 26 Item 5: Market for Registrant's Common Equity, Related Stockholder Matters and Issuer Purchases of Equity Securities 26 Item 6: Selected Financial Data 27 Item 7: Management's Disclosures about Market Risk 34 Item 8: Financial Statements and Supplementary Data 35 Index to Financial Statements 35 Item 9A: Controls and Procedures 36 Item 9D: Other Information 37 Item 10: Directors, Executive Officers and Corporate Governance 37 Item 13: Certain Relationships and Related Transactions, and Director Independence 42 Item 13: Certain Relationships and Related Transactions, and Director Independence 42		
Item IB: Unresolved Staff Comments 25 Item 2: Properties 25 Item 3: Legal Proceedings 25 Item 3: Legal Proceedings 25 Item 4: Mine Safety Disclosures 26 Item 5: Market for Registrant's Common Equity, Related Stockholder Matters and Issuer Purchases of Equity Securities 26 Item 5: Market for Registrant's Common Equity, Related Stockholder Matters and Issuer Purchases of Equity Securities 26 Item 6: Selected Financial Data 27 Item 7: Management's Discussion and Analysis of Financial Condition and Results of Operations 27 Item 7A: Ouantitative and Qualitative Disclosures about Market Risk 34 Item 8: Financial Statements and Supplementary Data 35 Index to Financial Statements 35 Item 9D: Changes in and Disagreements with Accountants on Accounting and Financial Disclosure 36 Item 9B: Other Information 37 Item 10: Directors, Executive Officers and Corporate Governance 37 Item 11: Executive Compensation 40 Item 12: Security Ownership of Certain Beneficial Owners and Management 41 Item 13: Certain Relationships and Related Transactions, and Director Independence 42 Item 14: Prinicipial Accounting Fees and Services	Number of total employees and number of full-time employees	20
Item 2: Properties 25 Item 3: Legal Proceedings 25 Item 4: Mine Safety Disclosures 26 Item 5: Market for Registrant's Common Equity, Related Stockholder Matters and Issuer Purchases of Equity Securities 26 Item 5: Selected Financial Data 27 Item 7: Management's Discussion and Analysis of Financial Condition and Results of Operations 27 Item 7A: Quantitative and Qualitative Disclosures about Market Risk 34 Item 8: Financial Statements and Supplementary Data 35 Index to Financial Statements 35 Item 9: Changes in and Disagreements with Accountants on Accounting and Financial Disclosure 36 Item 9B: Other Information 37 Item 10: Directors, Executive Officers and Corporate Governance 37 Item 11: Executive Compensation 40 Item 12: Security Ownership of Certain Beneficial Owners and Management 41 Item 14: Principal Accounting Fees and Services 42	Item 1A: Risk Factors	20
Item 2: Properties 25 Item 3: Legal Proceedings 25 Item 4: Mine Safety Disclosures 26 Item 5: Market for Registrant's Common Equity, Related Stockholder Matters and Issuer Purchases of Equity Securities 26 Item 5: Selected Financial Data 27 Item 7: Management's Discussion and Analysis of Financial Condition and Results of Operations 27 Item 7A: Quantitative and Qualitative Disclosures about Market Risk 34 Item 8: Financial Statements and Supplementary Data 35 Index to Financial Statements 35 Item 9: Changes in and Disagreements with Accountants on Accounting and Financial Disclosure 36 Item 9B: Other Information 37 Item 10: Directors, Executive Officers and Corporate Governance 37 Item 11: Executive Compensation 40 Item 12: Security Ownership of Certain Beneficial Owners and Management 41 Item 14: Principal Accounting Fees and Services 42	Itam 1D: Unresolved Staff Comments	25
Item 3: Legal Proceedings 25 Item 4: Mine Safety Disclosures 26 Item 5: Market for Registrant's Common Equity, Related Stockholder Matters and Issuer Purchases of Equity Securities 26 Item 6: Selected Financial Data 27 Item 7: Management's Discussion and Analysis of Financial Condition and Results of Operations 27 Item 7A: Quantitative and Qualitative Disclosures about Market Risk 34 Item 8: Financial Statements and Supplementary Data 35 Index to Financial Statements 35 Item 9: Changes in and Disagreements with Accounting and Financial Disclosure 36 Item 9B: Other Information 37 Item 10: Directors, Executive Officers and Corporate Governance 37 Item 12: Security Ownership of Certain Beneficial Owners and Management 41 Item 13: Certain Relationships and Related Transactions, and Director Independence 42 Item 14: Principal Accounting Fees and Services 43	Item TB. Unresolved Statt Comments	23
Item 3: Legal Proceedings 25 Item 4: Mine Safety Disclosures 26 Item 5: Market for Registrant's Common Equity, Related Stockholder Matters and Issuer Purchases of Equity Securities 26 Item 6: Selected Financial Data 27 Item 7: Management's Discussion and Analysis of Financial Condition and Results of Operations 27 Item 7A: Quantitative and Qualitative Disclosures about Market Risk 34 Item 8: Financial Statements and Supplementary Data 35 Index to Financial Statements 35 Item 9: Changes in and Disagreements with Accounting and Financial Disclosure 36 Item 9B: Other Information 37 Item 10: Directors, Executive Officers and Corporate Governance 37 Item 12: Security Ownership of Certain Beneficial Owners and Management 41 Item 13: Certain Relationships and Related Transactions, and Director Independence 42 Item 14: Principal Accounting Fees and Services 43	Item 2: Properties	25
Item 4: Mine Safety Disclosures 26 Item 5: Market for Registrant's Common Equity, Related Stockholder Matters and Issuer Purchases of Equity Securities 26 Item 5: Selected Financial Data 27 Item 7: Management's Discussion and Analysis of Financial Condition and Results of Operations 27 Item 7: Management's Discussion and Analysis of Financial Condition and Results of Operations 27 Item 7: Management's Discussion and Analysis of Financial Condition and Results of Operations 27 Item 7A: Quantitative and Qualitative Disclosures about Market Risk 34 Item 8: Financial Statements and Supplementary Data 35 Index to Financial Statements 35 Item 9: Changes in and Disagreements with Accountants on Accounting and Financial Disclosure 36 Item 9B: Other Information 37 Item 10: Directors, Executive Officers and Corporate Governance 37 Item 11: Executive Compensation 40 Item 12: Security Ownership of Certain Beneficial Owners and Management 41 Item 13: Certain Relationships and Related Transactions, and Director Independence 42 Item 14: Principal Accounting Fees and Services 43		20
Item 5: Market for Registrant's Common Equity, Related Stockholder Matters and Issuer Purchases of Equity Securities 26 Item 6: Selected Financial Data 27 Item 7: Management's Discussion and Analysis of Financial Condition and Results of Operations 27 Item 7A: Quantitative and Qualitative Disclosures about Market Risk 34 Item 8: Financial Statements and Supplementary Data 35 Index to Financial Statements 35 Item 9: Changes in and Disagreements with Accountants on Accounting and Financial Disclosure 36 Item 9B: Other Information 37 Item 10: Directors, Executive Officers and Corporate Governance 37 Item 11: Executive Compensation 40 Item 12: Security Ownership of Certain Beneficial Owners and Management 41 Item 13: Certain Relationships and Related Transactions, and Director Independence 42 Item 14: Principal Accounting Fees and Services 43	Item 3: Legal Proceedings	25
Item 6: Selected Financial Data 27 Item 7: Management's Discussion and Analysis of Financial Condition and Results of Operations 27 Item 7A: Quantitative and Qualitative Disclosures about Market Risk 34 Item 8: Financial Statements and Supplementary Data 35 Index to Financial Statements 35 Item 9: Changes in and Disagreements with Accountants on Accounting and Financial Disclosure 36 Item 9B: Other Information 37 Item 10: Directors, Executive Officers and Corporate Governance 37 Item 11: Executive Compensation 40 Item 12: Security Ownership of Certain Beneficial Owners and Management 41 Item 13: Certain Relationships and Related Transactions, and Director Independence 42 Item 14: Principal Accounting Fees and Services 43	Item 4: Mine Safety Disclosures	26
Item 7: Management's Discussion and Analysis of Financial Condition and Results of Operations 27 Item 7A: Quantitative and Qualitative Disclosures about Market Risk 34 Item 8: Financial Statements and Supplementary Data 35 Index to Financial Statements 35 Item 9: Changes in and Disagreements with Accountants on Accounting and Financial Disclosure 36 Item 9A: Controls and Procedures 36 Item 10: Directors, Executive Officers and Corporate Governance 37 Item 11: Executive Compensation 40 Item 12: Security Ownership of Certain Beneficial Owners and Management 41 Item 13: Certain Relationships and Related Transactions, and Director Independence 42 Item 14: Principal Accounting Fees and Services 43	Item 5: Market for Registrant's Common Equity, Related Stockholder Matters and Issuer Purchases of Equity Securities	26
Item 7A: Quantitative and Qualitative Disclosures about Market Risk 34 Item 8: Financial Statements and Supplementary Data 35 Index to Financial Statements 35 Item 9: Changes in and Disagreements with Accountants on Accounting and Financial Disclosure 36 Item 9A: Controls and Procedures 36 Item 9B: Other Information 37 Item 10: Directors, Executive Officers and Corporate Governance 37 Item 12: Security Ownership of Certain Beneficial Owners and Management 41 Item 13: Certain Relationships and Related Transactions, and Director Independence 42 Item 14: Principal Accounting Fees and Services 43	Item 6: Selected Financial Data	27
Item 7A: Quantitative and Qualitative Disclosures about Market Risk 34 Item 8: Financial Statements and Supplementary Data 35 Index to Financial Statements 35 Item 9: Changes in and Disagreements with Accountants on Accounting and Financial Disclosure 36 Item 9A: Controls and Procedures 36 Item 9B: Other Information 37 Item 10: Directors, Executive Officers and Corporate Governance 37 Item 12: Security Ownership of Certain Beneficial Owners and Management 41 Item 13: Certain Relationships and Related Transactions, and Director Independence 42 Item 14: Principal Accounting Fees and Services 43		
Item 8: Financial Statements and Supplementary Data 35 Index to Financial Statements 35 Item 9: Changes in and Disagreements with Accountants on Accounting and Financial Disclosure 36 Item 9A: Controls and Procedures 36 Item 9B: Other Information 37 Item 10: Directors, Executive Officers and Corporate Governance 37 Item 11: Executive Compensation 40 Item 12: Security Ownership of Certain Beneficial Owners and Management 41 Item 13: Certain Relationships and Related Transactions, and Director Independence 42 Item 14: Principal Accounting Fees and Services 43	Item 7: Management's Discussion and Analysis of Financial Condition and Results of Operations	27
Index to Financial Statements 35 Item 9: Changes in and Disagreements with Accountants on Accounting and Financial Disclosure 36 Item 9A: Controls and Procedures 36 Item 9B: Other Information 37 Item 10: Directors, Executive Officers and Corporate Governance 37 Item 11: Executive Compensation 40 Item 12: Security Ownership of Certain Beneficial Owners and Management 41 Item 13: Certain Relationships and Related Transactions, and Director Independence 42 Item 14: Principal Accounting Fees and Services 43	Item 7A: Quantitative and Qualitative Disclosures about Market Risk	34
Item 9: Changes in and Disagreements with Accountants on Accounting and Financial Disclosure 36 Item 9A: Controls and Procedures 36 Item 9B: Other Information 37 Item 10: Directors, Executive Officers and Corporate Governance 37 Item 11: Executive Compensation 40 Item 12: Security Ownership of Certain Beneficial Owners and Management 41 Item 13: Certain Relationships and Related Transactions, and Director Independence 42 Item 14: Principal Accounting Fees and Services 43	Item 8: Financial Statements and Supplementary Data	35
Item 9: Changes in and Disagreements with Accountants on Accounting and Financial Disclosure 36 Item 9A: Controls and Procedures 36 Item 9B: Other Information 37 Item 10: Directors, Executive Officers and Corporate Governance 37 Item 11: Executive Compensation 40 Item 12: Security Ownership of Certain Beneficial Owners and Management 41 Item 13: Certain Relationships and Related Transactions, and Director Independence 42 Item 14: Principal Accounting Fees and Services 43		25
Item 9A: Controls and Procedures 36 Item 9B: Other Information 37 Item 10: Directors, Executive Officers and Corporate Governance 37 Item 11: Executive Compensation 40 Item 12: Security Ownership of Certain Beneficial Owners and Management 41 Item 13: Certain Relationships and Related Transactions, and Director Independence 42 Item 14: Principal Accounting Fees and Services 43	Index to Financial Statements	35
Item 9B: Other Information 37 Item 10: Directors, Executive Officers and Corporate Governance 37 Item 11: Executive Compensation 40 Item 12: Security Ownership of Certain Beneficial Owners and Management 41 Item 13: Certain Relationships and Related Transactions, and Director Independence 42 Item 14: Principal Accounting Fees and Services 43	Item 9: Changes in and Disagreements with Accountants on Accounting and Financial Disclosure	36
Item 10: Directors, Executive Officers and Corporate Governance 37 Item 11: Executive Compensation 40 Item 12: Security Ownership of Certain Beneficial Owners and Management 41 Item 13: Certain Relationships and Related Transactions, and Director Independence 42 Item 14: Principal Accounting Fees and Services 43	Item 9A: Controls and Procedures	36
Item 11: Executive Compensation 40 Item 12: Security Ownership of Certain Beneficial Owners and Management 41 Item 13: Certain Relationships and Related Transactions, and Director Independence 42 Item 14: Principal Accounting Fees and Services 43	Item 9B: Other Information	37
Item 11: Executive Compensation 40 Item 12: Security Ownership of Certain Beneficial Owners and Management 41 Item 13: Certain Relationships and Related Transactions, and Director Independence 42 Item 14: Principal Accounting Fees and Services 43	Item 10: Directors, Executive Officers and Corporate Governance	37
Item 12: Security Ownership of Certain Beneficial Owners and Management 41 Item 13: Certain Relationships and Related Transactions, and Director Independence 42 Item 14: Principal Accounting Fees and Services 43		
Item 13: Certain Relationships and Related Transactions, and Director Independence 42 Item 14: Principal Accounting Fees and Services 43	Item 11: Executive Compensation	40
Item 14: Principal Accounting Fees and Services 43	Item 12: Security Ownership of Certain Beneficial Owners and Management	41
	Item 13: Certain Relationships and Related Transactions, and Director Independence	42
Item 15: Exhibits 44	Item 14: Principal Accounting Fees and Services	43
	Item 15: Exhibits	44

GLOSSARY OF SELECTED MINING AND TECHNICAL TERMS

The following is a glossary of selected mining terms used in the United States and Canada and referenced in this Annual Report on Form 10-K:

form	Definition				
Term	Silver				
Ag	A chemical test performed on a sample of ores or minerals to determine the amount of valuable metals				
Assay	contained.				
A					
Au	Gold				
Bulk sample	A large sample of mineralized rock, frequently hundreds of tonnes, selected in such a manner as to be				
	representative of the potential mineral deposit (orebody) being sampled and used to determine				
0	metallurgical characteristics.				
Core	The long cylindrical piece of rock, about an inch in diameter, brought to surface by diamond drilling				
Core sample	One or several pieces of whole or split parts of core selected as a sample for analysis or assay.				
Cross-cut	A horizontal opening driven from a shaft and (or near) right angles to the strike of a vein or other				
	orebody. The term is also used to signify that a drill hole is crossing the mineralization at or near right				
2	angles to it.				
Cu	Copper				
Cut-off grade	The lowest grade of mineralized rock that qualifies as ore grade in a given deposit, and is also used as				
	the lowest grade below which the mineralized rock currently cannot be profitably exploited. Cut-off				
	grades vary between deposits depending upon the amenability of ore to gold extraction and upon costs				
	of production.				
Diorite	An intrusive igneous rock composed chiefly of sodic plagioclase, hornblende, biotite or pyroxene.				
Drift	A horizontal or nearly horizontal underground opening driven along a vein to gain access to the deposit.				
Exploration	Prospecting, sampling, mapping, diamond drilling and other work involved in searching for or defining				
	a mineral deposit.				
Fault	A break in the earth's crust caused by tectonic forces which have moved the rock on one side with				
~ .	respect to the other.				
Grade	Term used to indicate the concentration of an economically desirable mineral or element in its host rock				
	as a function of its relative mass. With gold or silver, this term may be expressed as grams per tonne				
9	(g/t) or ounces per tonne (opt or oz/t).				
Gram	0.0321507 troy ounces				
g/t	Grams per metric tonne				
Hydrothermal	Processes associated with heated or superheated water, especially mineralization or alteration.				
Km	Kilometre(s). Equal to 0.62 miles.				
М	Metre(s). Equal to 3.28 feet.				
Metamorphic	Affected by physical, chemical, and structural processes imposed by depth in the earth's crust.				
Mine	An excavation on or beneath the surface of the ground from which mineral matter of value is extracted.				
	nA payment made by a producer of metals based on the value of the gross metal production from the				
("NSR")	property, less deduction of certain limited costs including smelting, refining, transportation and				
	insurance costs.				
Orebody	A term used to denote the mineralization contained within an economic mineral deposit.				
Outcrop	An exposure of rock or mineral deposit that can be seen on the surface, that is, not covered by soil or				
	water.				
Oxidation	A chemical reaction caused by exposure to oxygen that results in a change in the chemical composition				
	of a mineral.				

Table 1. Glossary

Term	Definition
Oz	Ounce. A measure of weight in gold and other precious metals, correctly troy ounces, which weigh 31.1
	grams as distinct from an imperial ounce which weigh 28.4 grams.
RC drilling	Reverse Circulation drilling, is one of the drilling methods, where drill cuttings are returned to surface
	inside the rods.
Shaft	A vertical passageway to an underground mine for moving personnel, equipment, supplies and material
	including ore and waste rock.
Strike	The direction, or bearing from true north, of a vein or rock formation measure on a horizontal surface.
Stringer	A narrow vein or irregular filament of a mineral or minerals traversing a rock mass.
Sulphides	A group of minerals which contains sulfur and other metallic elements such as copper and zinc. Gold is
	usually associated with sulphide enrichment in mineral deposits.
Tailings	Material rejected from a mill after most of the recoverable valuable minerals have been extracted.
Vein	A fissure, fault or crack in a rock filled by minerals that have travelled upwards from some deep source.
Zone	An area of distinct mineralization.

NOTE ABOUT FORWARD-LOOKING STATEMENTS

This Annual Report on Form 10-K contains "forward-looking statements". These forward-looking statements are based on our current expectations, assumptions, estimates and projections about our business and our industry. Words such as "believe," "anticipate," "expect," "intend," "plan," "may," and other similar expressions identify forward-looking statements. In addition, any statements that refer to expectations, projections or other characterizations of future events or circumstances are forward-looking statements. These forward-looking statements are subject to certain risks and uncertainties that could cause actual results to differ materially from those reflected in the forward-looking statements. Factors that might cause such a difference include, but are not limited to, those discussed in the sections of this Annual Report titled "Risk Factors", "Business" and "Management's Discussion and Analysis of Financial Condition and Results of Operations", as well as the following:

- general economic conditions, because they may affect our ability to raise money
- our ability to raise enough money to continue our operations
- changes in regulatory requirements that adversely affect our business
- changes in the prices for minerals that adversely affect our business
- political changes in Chile, which could affect our interests there
- other uncertainties, all of which are difficult to predict and many of which are beyond our control

You are cautioned not to place undue reliance on these forward-looking statements, which relate only to events as of the date on which the statements are made. We undertake no obligation to publicly revise these forward-looking statements to reflect events or circumstances that arise after the date of this Annual Report. You should refer to and carefully review the information in future documents we file with the Securities and Exchange Commission.

ITEM 1: BUSINESS

General

Red Metal Resources Ltd. was incorporated in Nevada on January 10, 2005, as Red Lake Exploration, Inc. We changed our name to Red Metal Resources Ltd. on August 27, 2008.

On August 21, 2007, we formed Minera Polymet Limitada ("Polymet"), a limited liability company, under the laws of the Republic of Chile. On September 28, 2015 we changed Polymet's incorporation from Limited Liability Company to a Closed Stock Corporation ("SpA"). We own 99% of Polymet, which holds our Chilean mineral property interests. To comply with Chilean legal requirements, 1% of Polymet is owned by a Chilean resident, an experienced manager who has organized an office and other resources for us to use. Polymet's office is located in Vallenar, III Region of Atacama, Chile. When we refer to "Red Metal", the "Company", "we", "us" or "our" in this report, we mean Red Metal Resources Ltd. together with Minera Polymet SpA.

Our resident agent's office is at 711 S. Carson Street, Suite 4, Carson City, Nevada, 89701. Our business office is at 278 Bay Street, Suite 102, Thunder Bay, ON P7B 1R8. Our telephone number is (807) 345-7384; our email address is <u>admin@redmetalresources.com</u>; and our web address is <u>www.redmetalresources.com</u>. Information on our web site is not a part of this Annual Report on Form 10-K.

We are a start-up mineral exploration company with no material revenue generating operations. We are in the business of acquiring and exploring mineral claims. All of our claims are located in the III Region of Atacama, Chile. To date we have not determined whether our claims contain mineral reserves that are economically recoverable and have not produced revenues from our principal business.

Our ability to realize a return on our investment in mineral claims depends upon whether we maintain the legal ownership of the claims. Title to mineral claims involves risks inherent in the process of determining the validity of claims and the ambiguous transfer history characteristic of many mineral claims. To the best of our knowledge, and after consultation with an attorney knowledgeable in the practice of mining, we believe that we have taken the steps necessary to ensure that we have good title to our mineral claims. We have had our contracts and deeds notarized, recorded in the registry of mines and published in the mining bulletin; we review the mining bulletin regularly to determine whether other parties have staked claims over our ground. We have discovered no such claims.

Chile's mining and land tenure policies

Chile's mining and land tenure policies were established to secure the property rights of both domestic and foreign investors to stimulate development of mining in Chile. The government of Chile owns all mineral resources, but exploration and exploitation of these resources are permitted through exploration and mining concessions. A mineral concession must pass through three stages to become a permanent mining concession, namely, pedimento, manifestacion and mensura.

A pedimento is an initial exploration claim. It can be placed on any area, whereas the survey to establish a permanent mensura claim can only be completed on free areas where no other mensuras exist. A pedimento is valid for a maximum of two years. At the end of this period it may either be reduced in size by at least 50% and renewed for an additional two years or entered into the manifestacion process to establish a permanent mensura claim. New pedimentos can overlap existing pedimentos, but the pedimento with the earliest filing date takes precedence providing the claim holder maintains the pedimento in accordance with the mining code and the applicable regulations.

Manifestacion, or mensura in process, is the process by which a pedimento is converted to a permanent mining claim. At any stage during its two-year life, the holder of a pedimento can submit a manifestacion application, which is valid for 220 days. To begin the manifestacion process, the owner must request a survey (mensura) within 220 days. After the survey request is accepted, the owner has approximately 12 months to have the claim surveyed by a government-licensed surveyor, inspected and approved by the national mining service, and affirmed as a mensura (equivalent to a patented claim) by a judge. Thereafter, an abstract describing the claim is published in Chile's official mining bulletin (published weekly) and 30 days later the claim is inscribed in the appropriate mining registry.

A mensura is a permanent property right that does not expire so long as the annual fees (patentes) are paid in a timely manner. Failure to pay the patentes for an extended period can result in the claim being listed for sale at auction, where a third party can acquire a claim for the payment of the back taxes owed and a penalty.

As of the date of this annual report on Form 10-K, our Chilean mineral properties include mensura and mensura in process claims.

Strategic relationships

We have a close working relationship with Minera Farellon Limitada ("Minera Farellon"), a Chilean company owned equally by Kevin Mitchell, Polymet's 1% shareholder and our former legal representative in Chile, and Richard Jeffs, who holds more than 5% of our shares of common stock (see Table 20). Minera Farellon investigates potential claims and often ties them up, by staking new claims, optioning or buying others' claims, all at its own cost. This gives us an opportunity to review the claims prior to making a decision whether they are of interest to us.

If we are interested, then we either proceed to acquire an interest in the property directly from the owner, or, if Minera Farellon has already obtained an interest, we take an option to acquire its interest. Minera Farellon, located in the city of Vallenar, also provides some of our logistical support in Vallenar, which enables us to limit our operating expenses to those needed from time to time.

Unproved mineral properties

Due to a lack of operating capital, during the fiscal year ended January 31, 2019, we conducted no material exploratory operations on any of our properties. Until we are able to raise operating capital, which we cannot assure that we can do, we will not be able to initiate new exploration efforts or continue the exploration efforts we have begun. In the past we entered into several various agreements, being the joint ventures or the option agreements to acquire an interest in our claims. These agreements give us confidence there are opportunities to raise funds by selling some of our properties or by entering into joint venture agreements to continue developing some of our properties.

As of the date of this Annual Report on Form 10-K we have three active properties which we have assembled since the beginning of 2007 - the Farellon, Mateo and Perth. In addition to our active properties, as an exploration company, from time to time we may stake, purchase or option claims to allow ourselves the time and access to fully consider the geological potential of the claims. This allows us to generate new properties in areas that have not been explored.

Active properties

Table 2: Active properties

		Hecta	res	
Property	Percentage, type of claim	Gross area	Net area ^a	
Farellon				
Farellon Alto 1 - 8 claim	100%, mensura	66		
Quina 1 - 56 claim	100%, mensura	251		
Exeter 1 - 54 claim	100%, mensura	235		
Cecil 1 - 49 claim	100%, mensura	228		
Teresita claim	100%, mensura	1		
Azucar 6 - 25 claim	100%, mensura	88		
Stamford 61 - 101 claim	100%, mensura	165		
Kahuna 1 - 40 claim	100%, mensura	200		
	·	1,234	1,234	
Perth				
Perth 1 al 36 claim	100%, mensura	109		
Lancelot I 1 al 27 claim	100%, mensura in process	300		
Lancelot II	100%, pedimento	200		
Merlin I	100%, pedimento	300		
Rey Arturo 1 al 29 claim	100%, mensura in process	300		
Galahad I	100%, pedimento	300		
Percival	100%, pedimento	300		
Tristan II	100%, pedimento	300		
Camelot	100%, pedimento	300		
		2,409		
Overlapped claims ^(a)		(109)	2,300	
Mateo				
Margarita claim	100%, mensura	56		
Che 1 & 2 claims	100%, mensura	76		
Irene & Irene II claims	100%, mensura	60		
Mateo 4 and 5 claims	100%, mensura	600		
Mateo 1, 2, 3, 10A, 10B, 12, 13 claims	100%, mensura in process	861		
		1,653		
Overlapped claims ^(a)		(469)	1,184	
Tr			4,718	

^a Certain mensura in process claims overlap other claims. The net area is the total of the hectares we have in each property (i.e. net of overlapped claims).

Our active properties as of the date of this filing are set out in Figure 1. These properties are accessible by road from Vallenar as illustrated in Figure 1 below.

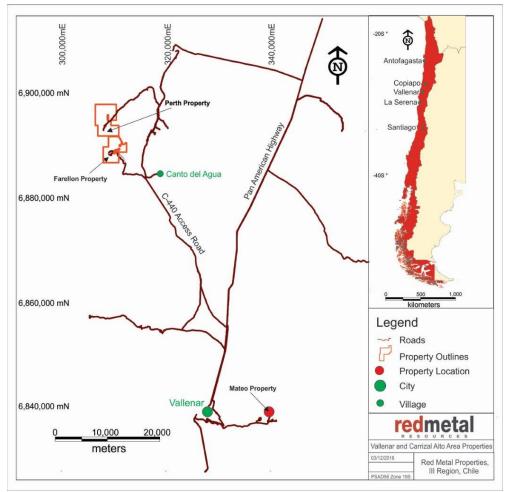


Figure 1: Location and access to active properties

FARELLON PROPERTY

The Farellon property consists of eight mensura mining claims in the historical Carrizal Alto mining district southwest of the Carrizal Alto mine. Table 3 describes the claims and Figure 2 illustrates them.

Table 3: Farellon property

Claim	Size (ha)
Farellon Alto 1 - 8	66
Quina 1 - 56	251
Exeter 1 - 54 claim	235
Cecil 1 - 49	228
Teresita	1
Azucar 6 - 25	88
Stamford 61 - 101	165
Kahuna 1 - 40	200
	1,234

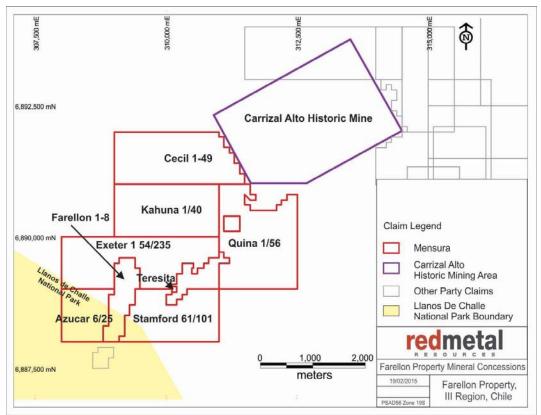


Figure 2: Farellon Property

FARELLON ALTO 1 - 8 CLAIM

The Farellon Alto 1 - 8 (the "Farellon Claim") is the first mineral claim that we acquired in Chile. It covers 66 hectares and is centered about 309,150 east and 6,888,800 south UTM PSAD56 Zone 19 in Province of Huasco, Commune of Huasco, III Region of Atacama, Chile.

We acquired the claim on April 25, 2008, for \$550,000 and owe a royalty equal to 1.5% of the net proceeds that we receive from the processor to a maximum of \$600,000 with a monthly minimum of \$1,000 when we start exploiting the minerals extracted from the claim (the "Original Royalty"). We can pay any unpaid balance of the royalty at any time.

On May 23, 2013, we entered into a rental agreement with Minera Farellon Limitada ("Minera Farellon"), to allow Minera Farellon to conduct certain exploration and mining activities on the Farellon Claim in exchange for a 10% royalty on gross smelter returns. This agreement was amended on June 5, 2014, when Polymet gave the permission to conduct certain exploration and mining activities on Farellon Alto 1 - 6 claims directly to Kevin Mitchell, leaving Minera Farellon the right to work on Farellon Alto 7 - 8 claims. And on October 21, 2014, the agreement was further amended to transfer the right to mine Farellon Alto 7 - 8 claims from Minera Farellon to Kevin Mitchell. In addition, the Company decreased the royalty on gross smelter returns payable by Mr. Mitchell from initial 10% to 5%. The 10% royalty was reinstated as of June 2015.

On December 9, 2013, in anticipation of exploration and mining activities carried out by Mr. Mitchell and Minera Farellon, we amended our option agreement with the vendor of Farellon Alto 1 - 8 Claim to allow us to carry out the exploration and mining activities without triggering the requirement to start paying the Original Royalty. The Amended Agreement allows us to work on the Farellon Claim, while paying the Vendor 5% royalty on net smelter returns maintaining a monthly minimum of \$1,000 (the "Amended Royalty"); however, we can stop the exploration of the Farellon Claim at any time, which will cease our requirement to continue paying the Amended Royalty.

During the first quarter of our fiscal 2018, Mr. Mitchell stopped all mining operations on Farellon Alto 1-8 Claim. This stopped our recurrent royalty income from this source; however, at the same time it resulted in no royalty obligations to original vendor of the Farellon Alto 1 - 8 Claim.

CECIL 1 - 49 CLAIM

On September 17, 2008, we bought the Cecil 1 - 49, Cecil 1 - 40 and Burghley 1 - 60 claims for \$27,676. On December 1, 2009, we initiated the manifestacion process when we applied to convert the Cecil 1 - 40 and Burghley 1 - 60 exploration (pedimento) claims to mining (mensura) claims. In January 2013 we abandoned the manifestacion process for the Cecil 1-40 and Burghley 1-60 claims due to the fact that several mensuras underlying the claims covered the most prospective ground as outlined in our prospecting and mapping program completed in April 2012.

The Cecil 1 - 49 (the "Cecil Claim") covers 228 hectares and is centered at 310,250 east and 6,891,500 south UTM PSAD56 Zone 19 and lies approximately 1.7 kilometers north of the Farellon Claim border. The Cecil Claim covers a 700 metre strike length of a mineralized vein interpreted to be part of the same mineralizing system as the Farellon Alto 1 - 8 vein (the "Farellon Vein"). An investigation completed during the Farellon Claim acquisition uncovered a broad regional reconnaissance sampling program completed in 1996 showing results from the areas covered by the Cecil Claim. Results from the 1996 sampling show copper and gold grades similar to grades returned from the Farellon Vein, indicating that the Cecil Claim could have similar mineralized bodies.

During the year ended January 31, 2016, we fully impaired the Cecil 1 - 49 claim due to a lack of financial resources that would allow for substantive expenditures on further exploration and evaluation of the mineral resources within the Cecil Claim. We intend to maintain our right to the Cecil Claim and will resume the exploration activities once funding is available.

QUINA 1 - 56 CLAIM

On December 15, 2014, we entered into an option agreement with David Marcus Mitchell to earn 100% interest in the Quina 1-56 clam (the "Quina Claim"). The Quina Claim covers 251 hectares and is centered at 310,063 east and 6,890,435 south UTM PSAD56 Zone 19 and is contiguous to the Farellon Property. Acquisition of the Quina Claim added approximately 2 kilometers of strike length of the Farellon Veins.

In order to acquire the 100% interest in the Quina Claim, we were required to pay a total of \$150,000, which we were able to pay in a combination of shares of our common stock and cash over four years, as detailed in the following schedule:

Date	Opti	on Payment
Upon execution of the Option Agreement ("Execution date") (paid)	\$	25,000
12 months subsequent to the Execution date (paid)		25,000
24 months subsequent to the Execution date (paid)		25,000
36 months subsequent to the Execution date (paid)		25,000
48 months subsequent to the Execution date (paid)		50,000
Total	\$	150,000

On December 9, 2018, we made our final cash payment of \$50,000 to acquire 100% interest in Quina Claim. The vendor retains a 1.5% royalty from net smelter returns ("NSR") on the Quina Claim, which we have the right to buy out for a one-time payment of \$1,500,000.

EXETER 1-54 CLAIM

On June 3, 2015, we entered into an option agreement, made effective on June 15, 2015, with Minera Stamford S.A., to earn 100% interest in a mining claim Exeter 1-54 (the "Exeter claim"). The Exeter claim totals 235 hectares and is contiguous to our Farellon Property, which is located in the Carrizal Alto mining district, located approximately 75 kilometers northwest of the city of Vallenar, 150 kilometers south of Copiapo and 20 kilometers west of the Pan American Highway.

In order to acquire 100% interest in the Exeter claim, we were required to pay a total of \$150,000 as detailed in the following schedule:

	Option Payment
Upon execution of the Option Agreement (paid)	\$ 25,000
On or before May 12, 2016 (paid)	25,000
On or before May 12, 2017 (paid)	25,000
On or before May 12, 2018 (paid)	25,000
On or before May 12, 2019 (paid)	50,000
Total	\$ 150,000

On May 13, 2019, we made our final cash payment of \$50,000 to acquire 100% interest in Exeter Claim. The vendor retains a 1.5% royalty from net smelter returns ("NSR") on the Exeter claim, which we have the right to buy out for a one-time payment of \$750,000.

OTHER CLAIMS

On August 21, 2012, we acquired four mineral claims - Azucar 6-25, Kahuna 1-40, Stamford 61-101, and Teresita - through the government auction for a total price of \$19,784. The Azucar claim is the most prospective of these claims as it covers a 1,200 metre strike length of a mineralized vein interpreted to be part of the same mineralizing system as the Farellon Vein. Three parallel veins have also been identified on the Azucar claim during the 2012 mapping and prospecting program and can be seen on Figure 3.

Location and means of access

The Farellon property is approximately 40 kilometers west of the Pan-American Highway, about 1 hour and 15 minutes by vehicle from the town of Vallenar which has a population of 40,000 and modern facilities. High-tension power lines and a fiber-optic communications line run along the highway and both power and rail are connected to the Cerro Colorado iron ore mine only 20 kilometers from the Farellon property. The area is serviced from Copiapó, a city of 70,000 with daily air and bus services to Santiago and other centers.

The Farellon property can be accessed by driving approximately 20 kilometers north on the Pan-American Highway from Vallenar then turning northwest towards Canto del Agua. From Canto del Agua, the Farellon property is approximately 10 kilometers along a well-maintained gravel road. There are numerous gravel roads in the area, so a guide is necessary to access the property the first time. All of the roads are well maintained and can support large machinery necessary to transport drills, backhoes and bulldozers. Water is readily available in Canto del Agua and could probably be found on the Farellon property where all of the historic drill holes intersected water.

Exploration history

The Farellon property is in the Carrizal Alto mining district and lies 5 kilometers along strike south of the center of the historic Carrizal Alto copper-gold mine. Veins of the Farellon property were exploited as part of the Carrizal Alto mines. We have located no hard data summarizing all of the past mining activity, but tailings, slag dumps and the size of the shafts and some of the shallow surface workings are evidence of extensive historical mining.

Mine workings of various sizes are all along the Farellon property, but only one modern exploration program has been completed. In 1996, the Farellon and two other veins, the Fortuna and the Theresa, were explored by an Australian junior mining company Minera Stamford S.A. Their exploration included a large mapping and surface sampling program followed by a 34-hole RC drilling program. Of these 34 drill holes, 23 were drilled on the Farellon Alto 1 - 8 claim. The RC drilling program on the Farellon claim consistently intersected oxide and sulphide facies mineralization along a 2 kilometer-long zone covering the Farellon claim and strike extents to the south. Mineralization is 2 to 35 meters wide with an average width of 5 meters. The mineralized zone consists of one or more discrete veins and, in places, stockwork veining and mineralization. While drilling covered the length of the property, gaps up to 350 meters are untested and infill drilling is required to confirm an economic ore body.

Table 4 presents the significant intersections from the 23 holes drilled on the Farellon claim in the 1996 drilling.

Drill hole	Drill hole Significant intervals (m)		e Significant intervals (m) Assay results			
FAR-96	From	То	Length	Gold (g/t)	Copper (%)	Cobalt (%)
06	49	54	5	0.15	0.73	0.01
07	25	34	9	0.38	1.05	0.02
09	57	84	27	0.51	0.91	0.03
010	31	36	5	1.00	0.68	0.04
011	20	26	6	0.67	0.46	0.02
013	86	93	7	0.87	1.68	0.04
014	77	83	6	0.66	0.85	0.06
015	59	79	20	0.99	0.98	0.06
015	99	109	10	0.18	1.02	0.03
016	24	26	2	0.95	1.57	0.02
010	64	70	6	0.73	0.81	0.07
020	14	16	2	0.46	1.85	0.05
020	39	43	4	0.75	0.90	0.03
021	22	25	3	4.17	5.29	0.11
022	29	39	10	1.53	1.31	0.04
022	100	108	8	3.72	2.49	0.06
	50	53	3	0.48	1.10	0.06
023	59	64	5	0.28	0.78	0.03
	132	147	15	0.60	1.42	0.03
024	33	36	3	0.94	2.89	0.06
025	65	85	20	0.97	1.22	0.02
028	55	58	3	0.12	0.52	0.06
020	30	34	4	0.18	1.15	0.07
029	82	87	5	0.09	0.96	0.01

 Table 4: Farellon historic significant intersections (1996)

Geology

The Farellon area has two major lithological units: Paleozoic metamorphic sediments consisting of schists, phyllites and quartzites; and the Franja Central diorites. The metamorphosed sediments outcrop in the western part of the property and have been metamorphosed to lower greenschist facies and then extensively overprinted by hydrothermal alteration. Hydrothermal alteration is directly associated with the shear zone. The diorite underlies the eastern part of the project area and has been extensively intruded by northeasterly trending intermediate mafic dykes. At the Farellon property, a small stock-like felsic body named Pan de Azucar intrudes the diorite. The intrusive relationship between the diorite and metamorphic sediments always appear to be tectonic. Within the property and at the main Carrizal Alto workings to the north, the major mineralization is intimately related to the south-southwest trending mylonitic sheared contact between the metamorphic sediments and the diorite. The shear is considered a splay of the main Atacama Fault Zone and dips 30° to 65° west. This contact parallels the regional geological trend and coincides with a major lineament which extends for hundreds of kilometers. The sheared contact is 50 meters to 200 meters wide over the 1.7-kilometre strike length of the Farellon property. Veins are typically 3 to 15 meters wide, striking south-southwest and dipping approximately 65 degrees to the northwest.

Mineralization

The Farellon property lies within the Candelaria iron oxide-copper-gold (IOCG) belt of Chile. Ore bodies in the belt occur in veins, breccias, stringer bodies and layer parallel replacement bodies and are typically associated with north-south trending faults related to the Atacama Fault Zone. All IOCG deposits have a strong association with iron oxides in the form of hematite or magnetite. In the Candelaria region, larger ore bodies are located where the fault zones intersect a lithological contact with significant rheological contrast such as a sedimentary and volcanic intrusive contact.

Economic IOCG deposits are generally polymetallic and can include iron, copper, gold, zinc, lead, uranium and cobalt among others. The Farellon property historically has been exploited for copper and to a lesser extent, gold. Cobalt mineralization was observed during the 1996-97 exploration work, but we have found no records of cobalt extraction.

Exploration Activities

Drilling (Summer 2011). During June through September 2011 we conducted a combined RC/diamond drill program on the Farellon property. The program was designed to continue to expand on the results of the 2009 drill program, as well as to continue confirming historical results along the strike. During this program we completed 11 drillholes for a total of 2,233m with the goal not only of better defining structural controls on mineralization but to examine the continuity of mineralization along strike and at depth. The target of the program was to outline a 700m mineralized strike length down to 200m vertical depth with approximate 75m intercept spacing, and to infill gaps 300m further to the north to increase intercepts to 150m spacing.

Many of the existing intercepts in this area were from the 1996/97 drill program, but no geological information can be located for these drill holes. By infilling the area with drilling at 75 meter pierce points the aim was to increase confidence in the continuity and increase knowledge of the nature and structural controls on mineralization to aid further exploration planning. 2011 drill results confirmed that mineralization is still present downdip of past drilling intercepts and still open at depth. Infill drilling continued to confirm the continuity of the mineralization and aided in the development of a 3D model that will be used for any future drill planning.

2011 drilling confirmed the overall regional shear structural controls on mineralization occurring within the oblique fault contact between overlying Paleozoic Metasediments and underlying Jurassic intermediate intrusives. Supergene mineralization seems to occur within local faults not immediately within the lithological fault contact - possibly fault splays emanating off the main regional structure. In the 2011 drillholes, supergene copper-gold mineralization was intersected 50-150m downhole with abundant carbonate and iron oxide precipitation.

Hypogene mineralization occurred below 150m hosted in quartz and carbonate veins which appear closer to the main shear fault zone contact. Approximately within 20m downhole of intersected hypogene mineralized veins the lithological contact was encountered, passing through to the underlying intrusive package. The 2011 drill program was generally positive in better defining structural controls on mineralization and proving continuity of mineralization along strike and at depth. However, more drilling is needed to continue to expand on the mineralized zone along strike and at depth, and prove up infill targets for initial resource estimation.

In spring of 2012 we commissioned Micon to complete a second 43-101 technical report. Micon now recommends that we conduct a much larger phase of exploration consisting of 5,000 meters of diamond drilling and 10,000 meters of RC drilling, and geophysical surveys and geological mapping. A geophysics survey using both magnetics and induced polarization will help to identify further mineralized structures on the property that may not have been noticed in the historic mapping. A phase two drill program would be at defined spacing to outline the continuity of mineralization leading to initial resource estimation. The depth of the drilling would be dependent on the results of the phase one drilling program. The estimated cost of this phase is \$1.9 million.

Significant results of assays from the 2011 drill program are presented in Table 5 below.

	A	Assay interval (m)			ade
Drill Hole ID	From	То	Length	Copper %	Gold g/t
FAR-11-001	36	49	13	2.51	0.35
FAR-11-001	78	85	7	0.43	0.04
FAR-11-002		No Signi	ficant Intersection	ns. Zone faulted off	
FAR-11-003	150	155	5	0.40	0.28
FAR-11-003	177	182	5	0.44	0.15
FAR-11-004	141	145	4	0.73	0.01
FAR-11-005	124	133	9	0.84	0.26
FAR-11-006	80	112	32	1.35	0.99
FAR-11-007	56	74	18	0.50	0.40
FAR-11-008	98	102	4	0.85	0.26
FAR-11-009	202	211.55	9.55	0.95	0.42
FAR-11-010	179.13	183	3.87	0.50	0.39
FAR-11-011	54	56	2	0.97	0.48

Table 5: Farellon drilling results (2011)

Figure 3 below illustrates the Farellon geology and the 2006, 2009 and 2011 drillhole collar locations as well as surface traces of mineralized vein systems:

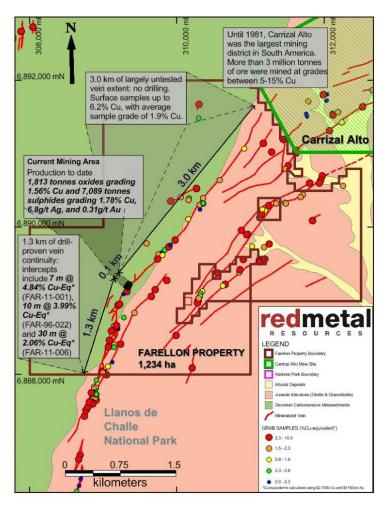


Figure 3: Farellon Property Geology

QA/QC, sampling procedures and analytical methods. Samples were taken at intervals between 0.5 and 2 metres. Sampling started at the collar of the hole and proceeded to the toe or bottom of the drill hole. Samples were taken at two metre intervals outside the previously identified main zone of interest. Through the main zone of interest samples were taken at one metre intervals. Generally, the sample recovery was good to excellent for the 2011 drilling program. Table 5 above summarizes significant assay results. They are reported as drill lengths as we have not established the width of the mineralized zone.

Our quality assurance, quality control (QA/QC) protocol consists of the addition of standards, blanks and laboratory duplicates to the sample stream. We inserted these into the sample series using the same number sequence as the samples themselves. One of the QA/QC check samples is inserted every 25 samples and it alternates between standards, blanks and laboratory duplicates.

Spring 2012 mapping program: In April of 2012 we completed a detailed mapping, prospecting and rock sampling program over the Farellon Property. This program was designed to extend the known mineralized zone to the north and the south and to identify the best potential to expand on the known mineralized zone. As a result of the mapping program, new ground was acquired at public auction in August 2012 to cover the strike extent of the mineralized veins.

2013 Drilling. In 2013 we drilled two RC drillholes on the Farellon Property. The two new drillholes, FAR-13-001 and 002, totaling 116 metres, were drilled 25 metres along strike and are intended to aid in identifying the most prospective area on the site to initiate small scale production. The results from the FAR-13-002 drillhole returned 2.15% Cu over 7m with .28 g/t Au; the FAR-13-001 drillhole returned 0.70% Cu over six meters with 0.20 g/t Au and including 1.25% Cu and 0.34 g/t Au over 2 meters.

2014 - 2016 Small Scale Mining. In January 2014 Minera Farellon Limitada started small scale mining activities on the Farellon Claim which in summer 2014 was continued by Mr. Mitchell. The main target of the development was an area intersected in 2011 and 2013 drilling campaigns, more specifically intercepts in drill holes FAR-11-001 of 3.95% Cu and 0.53 g/t Au over 8 meters, FAR-13-002 of 2.15% Cu and 0.28 g/t Au over 7 meters and FAR-13-001 of 0.70% Cu and 0.20 g/t Au over 6 meters including 1.25% Cu and 0.34 g/t Au over 2 meters (see news releases dated Sept. 21, 2011 and Jan. 24, 2014).

During our Fiscal 2017 Mr. Mitchell's mining activities reached down to seven levels and approximately 60 meters vertical depth to the sulphide zone of the mine. Copper, silver and gold were extracted in the development process and were sold to ENAMI (the Chilean national mining company). Since January 2015 and up to January 2017 approximately 1,813 tonnes of oxide ore were sold grading 1.56% Cu and a further 12,606 tonnes of sulphide or grading 1.82% Cu, 6.8g/t Ag and 0.22g/t Au. Mr. Mitchell terminated his mining activities in January 2018.

We did not have any mining or exploration activities on the Farellon Claim during our Fiscal 2019.

PERTH PROPERTY

Table (Douth much out

On March 10, 2011, we purchased for \$35,000 a group of 12 claims (the "Perth Property") consisting of one constituted mensura claim, the Perth claim, and 11 claims being converted to mensura claims. During our Fiscal 2017, we were notified that the surveying contractor originally hired to complete the work converting our Perth exploration claims into mining claims failed to complete the work in the time allotted. To correct the oversight, we have engaged services of a new surveying contractor who was able to complete the work on two claims, Lancelot I 1-27 and Rey Arturo 1-29, which are now awaiting confirmation from the Chilean government surveyor, and recommended starting the process over on the remaining claims. New exploration claims have been registered and we will make a decision on when to begin the process of converting these exploration claims into mining claims into mining claims over the next two years, as permitted by Mining Code of Chile. See Figure 4 for details.

Table 6 describes the current Perth claims and Figure 4 illustrates them.

Claim	Size (ha) ^(a)
Perth 1 al 36	109
Lancelot I 1 al 27	300
Lancelot II	200
Rey Arturo 1 al 29	300
Merlin I	300
Galahad I	300
Percival	300
Tristan II	300
Camelot	300
	2,409

^(a) Some claims overlap others, reducing our net area to 2,300 hectares, see Figure 4.

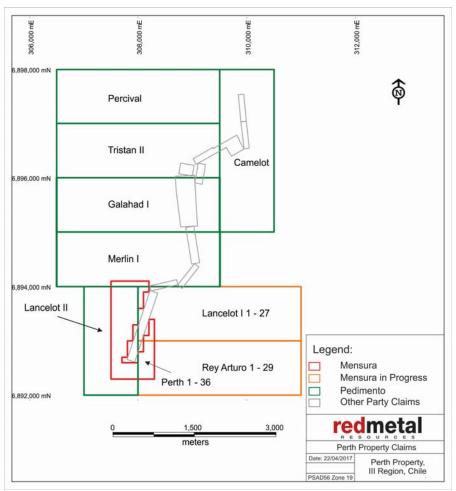


Figure 4. The Perth Property

The Perth property is adjacent to the west side of the historic Carrizal Alto mine and lies approximately 3.5 kilometers north of our Farellon project. It is a 45 minute drive from Vallenar city, with major road access, power and water supply close by. The Perth property lies on a similar geologic contact as the Farellon and Carrizal Alto properties.

Location and means of access

The Perth property is centered about 308,750 east and 6,895,000 south UTM PSAD56 Zone 19 approximately 75 km northwest of the city of Vallenar with the highest point at approximately 925 meters above sea level. The property is accessible by road from Vallenar. The Perth property is accessed by taking the Pan American Highway north from Vallenar for 20 kilometres, then turning northwest onto the road to Canto del Agua, a distance of 35 kilometres, then taking the Cardones Canyon road for 15 kilometres, and turning southwest towards Cerro Cachina Grande along a secondary gravel road for 14 kilometres to the property.

Exploration history

Exploration programs on the Perth property have historically been limited to surface sampling and mapping programs completed in 2007 and 2008. Significant results from historic channel samples across the veins are shown in Table 7. Numerous artisanal mine workings on the property have previously been exploited for both copper and gold; however, no records of grade or tonnage can be located.

Sample	Au g/t	Cu %	Co%	Length of Sample (m)
521617	2.5	0.39	0.03	1.0
521796	2.5	0.21	0.00	1.0
521629	2.8	0.76	0.19	3.5
56905	3.1	1.00	0.19	1.0
521610	3.5	0.30	0.02	0.5
521622	4.5	1.72	0.02	1.0
521788	4.5	0.19	0.00	2.0
56858	5.0	0.42	0.16	1.0
521789	5.5	0.29	0.00	2.0
521628	6.2	0.59	0.14	1.3
521609	10.7	0.35	0.07	1.0

Table 7: Perth historic significant intersections

Geology

The Perth property overlies the contact between Paleozoic metamorphic sediments and a Cretaceous tonalitic batholith. A swarm of north northeast trending fault-related copper gold bearing quartz veins crosscuts the property. Surface mapping and sampling records show twelve veins identified so far on the south end of the property. The veins average two metres wide but have been measured up to six metres wide.

In spring 2011 we completed a reconnaissance mapping and sampling program on the Perth property. Geological mapping during the program identified four major areas where mineralization in veins appears to be concentrated. Sampling consisted of 129 reconnaissance samples taken of vein material where veins outcropped at surface. Significant results are summarized below:

Table 8: Perth 2011 significant reconnaissance samples

Sample	Au g/t	Cu %
0003	7.47	1.73
0010	7.37	3.63
0016	8.86	2.29
0017	29.93	1.1
0033	21.66	2.85
0042	0.9	7.74
0077	10.2	2.43
0078	8.39	3.78
0097	4.42	0.14
0098	10.27	0.51
0099	3.61	0.19
0100	6.37	0.22
0110	22.58	1.51
0121	11.12	3.9

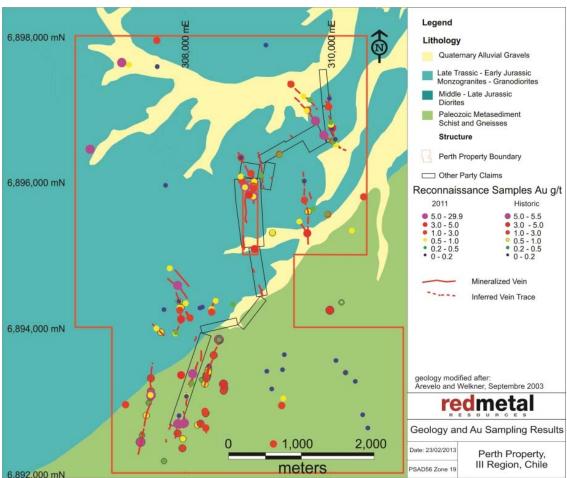


Figure 5 below illustrates the Perth geology as well as the historic and 2011 reconnaissance sample gold g/t assay results:

Figure 5. Perth Property Geology

Exploration Activity

2013 - 2014 Exploration. During 2013 - 2014 Geoactiva SpA ("Geoactiva"), who we granted an option to purchase 100% of the Perth property, which was cancelled in August 2014, conducted a drilling program on the Perth property and surrounding claims. The drilling program totaled 3,965 meters, of which 4 drillholes were drilled primarily on Perth property. A total of 35 surface reconnaissance samples and 728 surface chip samples were taken from the Perth property. Significant results of the surface reconnaissance samples are detailed in the table below:

15

Sample	Northing	Easting	Elevation	Length	Au g/t	Cu %
778	6895914.00	308888.00	772	Reconnaissance	16.500	2.874
1962	6893308.58	308065.74	648	1.10	15.260	0.927
1977	6895153.72	308780.84	714	2.10	14.430	0.715
2938	6895006.00	308352.00	888	0.50	14.000	3.616
1960	6893313.57	308068.57	648	1.10	9.770	1.364
2975	6894308.00	308364.00	727	0.40	8.922	1.841
1903	6892715.11	307888.80	588	0.60	8.520	1.563
1952	6892720.24	307889.38	588	1.50	8.370	2.142
1961	6893307.92	308066.42	647	1.10	8.140	2.830
1923	6893265.79	308261.54	622	0.30	7.600	1.036
1921	6893260.81	308515.88	638	0.40	7.380	2.428
1913	6893501.66	308143.50	687	0.60	6.730	7.156
252	6892373.78	307952.33	581	0.35	6.480	1.316
1821	6896660.00	309450.00	671	1.10	5.860	4.092
1813	6896586.00	310019.00	584	1.30	5.710	2.880
3037	6895254.00	308254.00	901	0.30	5.258	8.762
2951	6894414.00	308406.00	741	0.55	4.890	2.083
1972	6895140.00	308797.00	778	1.20	4.750	1.680
1975	6895151.55	308790.60	757	1.40	4.470	5.904
2007	6897060.00	309956.00	563	1.50	4.070	3.777
1905	6893092.03	308001.35	660	0.80	3.130	3.980

Table 9: Perth 2013 - 2014 reconnaissance samples

MATEO PROPERTY

The Mateo property consists of fourteen contiguous claims, as described in Table 10. The Mateo claims overlap the Che, Margarita and Irene claims to secure the areas around the claims. Some of them may overlap others' prior claims. We will acquire rights to these overlapped prior claims only if the owners forfeit their rights, and if we want the property. We acquired all of these claims for the same geological reasons and consider them one property, which we call the Mateo property.

During the year ended January 31, 2016, we fully impaired our Mateo Property due to a lack of financial resources that would allow for substantive expenditures on further exploration and evaluation of the mineral resources within the claims that comprise the Mateo Property. We intend to maintain the rights to the impaired claims and will resume the exploration activities once funding is available.

Table 10: Mateo property

Claim	Size (ha) ^(a)
Che Uno 1 - 8	32
Che Dos 1 - 10	44
Margarita 1 - 14	56
Irene Uno 1 - 2	10
Irene Dos 1 - 10	50
Mateo 4 and 5 claims	600
Mateo 1, 2, 3, 10A, 10B, 12, 13 claims	861
	1,653

^(a) Some claims overlap others, reducing our net area to 1,184 hectares.

CHE UNO AND CHE DOS CLAIMS

On October 10, 2008, Minera Farellon Limitada granted us the option to purchase the Che Uno and Che Dos claims. The Che claims cover 76 hectares centered about 339,002 east and 6,838,450 south UTM PSAD56 Zone 19. They are in the northwest corner of the Mateo property. On April 12, 2011 we completed the acquisition of the Che claims by paying approximately \$20,000 to Minera Farellon.

We continue to owe a royalty equal to 1% of the net proceeds that we receive from the processor to a maximum of \$100,000 with no monthly minimum when we start exploiting the minerals we extract from the claim. We have not yet exploited the claim.

MARGARITA CLAIM

We bought the Margarita mining claim on November 27, 2008, through a public auction for a total of \$15,984. The Margarita claim covers 56 hectares centered around 340,353 east and 6,838,347 south UTM PSAD56 Zone 19 located within the northeast corner of the Mateo claim.

IRENE UNO AND IRENE DOS CLAIMS

On September 7, 2010, we entered into a purchase agreement with Minera Farellon to buy the Irene Uno and Irene Dos mining claims. Under the terms of the agreement, as amended, we paid \$45,174 (equivalent of 21 million Chilean pesos) on May 10, 2011 to exercise the option and purchase the Irene claims. The Irene claims cover 60 hectares centered about 341,002 east and 6,838,101 south UTM PSAD56 Zone 19, are located within the northeast corner of the Mateo property, and share their western border with the Margarita claim.

MATEO CLAIMS

The Mateo claims consist of seven mensura in process - Mateo 1 through 3, 10A, 10B, 12 and 13, and two mensuras - Mateo 4 and 5, covering 1,461 hectares, which we staked between November 2008 and November 2011. The claims are centered about 337,675 east and 6,837,600 south UTM PSAD56 Zone 19 and cover a five-kilometer strike length of intensely altered volcanics with significant massive sulphide mineralization.

During the year ended January 31, 2015, we wrote off four Mateo claims as the due diligence work conducted on the claims revealed several earlier mensura claims underlying Mateo 9A, 9B, 9C and 10C claims.

Location and means of access

The Mateo property is centered about 337,675 east and 6,837,600 south UTM PSAD56 Zone 19 approximately 10 kilometers east of Vallenar with the highest point at approximately 1,050 meters above sea level. A well-used road leads from the city of Vallenar and crosses through the middle of the west half of the properties and along the southern border of the east half of the properties. Many unmarked dirt roads in the area provide reliable access to most areas of Mateo.

Description

The Mateo property is a copper-gold-silver project that lies in the Candelaria IOCG belt in the Chilean Coastal Cordillera. The Mateo property has undergone limited modern exploration including surface and underground RC drilling and artisanal mining on three separate mine sites, the Irene, Margarita and Santa Theresa mines. We have reviewed all available records of work completed to date, including some records of the mining activity. Our interpretation of the work completed to date indicates the potential for an economic ore body in mineralized mantos and skarn-style mineralization associated with IOCG deposits.

Exploration history

Historical work includes several drill programs completed by different Chilean private and public companies. Records exist from eight drillholes completed in 1994 on the Irene mine and include two full reports written by ENAMI (the Chilean national mining company) with interpretation of mineralization and recommendations for further exploration and mining work.

The Irene mine was investigated by ENAMI in 1994. Work completed during this time included surface RC drilling, including 490 meters in four RC drillholes, and underground diamond drilling, including 220 meters in four drillholes. We obtained ENAMI's reports of mining activities from 1994 through 1997. Approximately 11,875 tonnes of rock were mined in that time averaging 4.3% copper, 61.9 grams per tonne silver, and 1.01 grams per tonne gold. During the period from June 2009 to December 2010 the vendor of the Irene, Minera Farellon, conducted small scale mining activities on a different area of the Irene claims and mined 1,705 tonnes grading 1.39% Cu, 1.39g/t Ag, 0.29g/t Au in sulphides and 1,477 tonnes grading 1.98% Cu in oxides. The difference in grade between the historic work and the recent work is not an indication that further high grade material will not be found on the Mateo property and further modeling and exploration work needs to be completed to determine the best place to drill.

A private Chilean company, Minera Taurus, drilled 16 RC holes on the east end of the Irene claim, but we have no record from this drilling. An unknown company built a portal 250 meters long and approximately three meters wide by three meters high. The portal leads to three mined-out chimneys connected to the surface providing ventilation channels. On a recent property visit with ENAMI's geologists, we found an extension of the mineralized zone at the base of the tunnel below showing the potential for mineral resources.

Geology

Geologically, the Mateo property is located within the brittle-ductile north-south-trending Atacama Fault System that is known to host many of the major deposits in the Candelaria IOCG belt. Known mineralization is hosted in an andesitic volcaniclastic sequence assigned to the Bandurrias Formation. Widespread iron oxide and potassic alteration indicates an IOCG mineralizing system further supported by significant amounts of economic grade mineralization.

Exploration Activities

Exploration (2011). During August through October 2011 we carried out an in-depth geological mapping and sampling program on the Mateo property. The Mateo property has very diverse mineralization styles through the property which includes mantos, veins, breccias and porphyries with significant gold and copper. A total of 138 reconnaissance samples were collected over the property. The highest assay values returned from reconnaissance samples were 21g/t Au and 10.3% Cu but more common values were between 1-3g/t Au and 1-3% Cu. Table 11 summarizes the significant assay results.

Table 11: Significant intersections

Sample	Cu%	Au g/t
201272	7.37	1.12
202871	2.63	1.14
202852	7.11	1.18
202849	10.3	1.73
201220	4.29	2.07
201277	9.39	2.42
202850	2.58	2.46
202810	2.44	2.49
202882	2.57	3.08
202812	0.50	3.10
202815	0.62	3.57
202880	1.46	5.70
202826	5.30	6.85
201217	3.46	10.11
202813	0.69	21.72

The detailed mapping identified nine significant mineralized zones where further work is recommended.

2011 Ground Magnetic Survey. During September 2011 we engaged Quantec International Project Services Ltd. to complete a ground magnetic survey on the Mateo Property. The ground magnetic survey consisted of 70 survey lines with an EW orientation, and two control lines with a NS orientation. The survey lines were separated by 100m, and data was collected at 10m intervals on all lines. A total of 218.49km of magnetic data was collected. The survey outlined areas of high and low magnetic response. Areas of high magnetic response indicated the presence of elevated levels of magnetic minerals such as magnetite, pyrotite and hematite whereas areas of low magnetic response may be caused by alteration processes such as magnetite destruction or may simply indicate rock types that never had magnetic minerals.

This ground magnetic survey demarcated the northern and western extent with a large, high magnetic anomaly with a southwest to northeast orientation. This magnetic high may correlate with the Jilguero Intermediate Intrusive formation which is only partially exposed on the property and underlies the Jurassic Punta Del Cobre volcanics, and mixed sedimentary sequence.

Two possible correlations with geology are drawn when looking at the magnetic geophysical response. Firstly, all artisanal mines, reconnaissance samples and documented surface mineralization are exposed on the Western edge of the magnetic high in an area where magnetic high-low gradients are greatest transitioning from high to low. Secondly, magnetic highs appear to persist away from the main magnetic high body in a NW direction. Although these persisting magnetic highs are only small stringers in appearance they possibly correlate to dominant NW trending faults on the property that are often mineralized. Visual correlations between magnetic high/low contrasts and geology seem strong enough to suggest further exploration including sampling and drilling along the steepest gradient of magnetic high/low drop-off.

Competition

The mineral exploration business is an extremely competitive industry. We are competing with many other exploration companies looking for minerals. We are one of the smallest exploration companies and a very small participant in the mineral exploration business. Being a junior mineral exploration company, we compete with other similar companies for financing and joint venture partners, and for resources such as professional geologists, camp staff, helicopters and mineral exploration contractors and supplies. We do not represent a competitive presence in the industry.

Raw materials

The raw materials for our exploration programs include camp equipment, hand exploration tools, sample bags, first aid supplies, groceries and propane. All of these types of materials are readily available from a variety of local suppliers.

Dependence on major customers

We have no customers. Our first customer likely will be ENAMI, which refines and smelts copper from the ore that it buys from Chile's small- and medium-scale miners. ENAMI is located in Vallenar. We could also sell our ore to the Dos Amigos heap leach facility located approximately fifty kilometers south of Vallenar in Domeyko.

Patents/Trademarks/Licenses/Franchises/Concessions/Royalty Agreements/Labor Contracts

We have no intellectual property such as patents or trademarks, and, other than the royalties that were discussed under the "Unproved mineral properties" section, no royalty agreements or labor contracts.

Government controls and regulations

We are not required to obtain permits or submit operational plans in order to conduct exploration on our properties. The mining business, however, is subject to various levels of government controls and regulations, which are supplemented and revised from time to time. We cannot predict what additional legislation or revisions might be proposed that could affect our business or when any proposals, if enacted, might become effective. Such changes, however, could require more operating capital and expenditures and could prevent or delay some of our operations.

The various levels of government controls and regulations address, among other things, the environmental impact of mining and mineral processing operations. For mining and processing, legislation and regulations in various jurisdictions establish performance standards, air and water quality emission standards and other design or operational requirements for various components of operations, including health and safety standards. Legislation and regulations also establish requirements for decommissioning, reclaiming and rehabilitating mining properties following the cessation of operations, and may require that some former mining properties be managed for long periods of time. As we are not mining or processing, and are unlikely to do so for some years, we have not investigated these regulations.

None of the exploration work that we have completed to date requires an environmental permit. We must repair any damage done to the land during exploration. Some of our claims are within the boundaries of a national park. According to the Mining Code of Chile, we will have to get written authorization from the government to mine or complete any exploration work within the park boundaries. We submitted an application to the government in December 2011 to explore within the park boundaries. We received a response to our application requesting we complete an environmental study on the area we are applying to work in. As part of this study we will have to hire an environmental consultant to investigate if any significant archeological remains exist in the area we intend to work in. Mapping and prospecting work completed north of the park boundary on the Farellon property has shown potential to expand the mineralized zone to the north where exploitation would not fall within the park boundaries. The Company has decided to focus exploration north of the park boundary to determine the potential of the entire mineralized area to host an economic deposit before pursuing the application to work within the park boundary any further.

If our operations in Chile become profitable, any earnings that we remit abroad will be subject to Chilean withholding tax.

We believe that we are in substantial compliance with all material government controls and regulations at each of our mineral claims.

Costs and effects of compliance with environmental laws

We have incurred no costs to date for compliance with environmental laws for our exploration programs on any of our claims.

Expenditures on research and development

We have incurred no research or development costs since our inception on January 10, 2005.

Number of total employees and number of full-time employees

Red Metal does not have any employees. Caitlin Jeffs, Michael Thompson, Joao (John) da Costa, Jeffrey Cocks, and Cody McFarlane, who are directors and officers, provide their services to the Company as independent consultants. Polymet retains the services of Kevin Mitchell and an administrative assistant, who are Polymet's only employees, other services are provided by independent consultants. We contract for the services of geologists, prospectors and other consultants as we require them to conduct our exploration programs.

ITEM 1A: RISK FACTORS

IN ADDITION TO THE FACTORS DISCUSSED ELSEWHERE IN THIS ANNUAL REPORT, THE FOLLOWING RISKS AND UNCERTAINTIES COULD MATERIALLY ADVERSELY AFFECT OUR BUSINESS, FINANCIAL CONDITION AND RESULTS OF OPERATIONS. ADDITIONAL RISKS AND UNCERTAINTIES NOT PRESENTLY KNOWN TO US OR THAT WE CURRENTLY DEEM IMMATERIAL ALSO MAY IMPAIR OUR BUSINESS OPERATIONS AND FINANCIAL CONDITION.

During the fiscal years ended January 31, 2019 and 2018 we earned no revenue while our operating expenses totaled \$221,249 and \$231,150, respectively. If we do not find sources of financing as and when we need them, we may be required to cease our operations.

Mineral exploration and development are very expensive. During the fiscal year ended January 31, 2019, we had no revenue from our operations and our operating expenses totaled \$221,249. These expenses were further increased by \$79,598 in interest we accrued on current debt, and were in part offset by \$4,062 gain from foreign exchange fluctuations, and forgiveness of debt, which resulted in a recovery of \$162,723. During the fiscal year ended January 31, 2018, our operating expenses totaled \$231,150. These expenses were further increased by \$102,831 in interest we accrued on current debt and \$1,663 loss from foreign exchange fluctuations, and were in part offset by forgiveness of debt, which resulted in a recovery of \$41,807. Since inception, we accumulated a deficit of \$9,263,300. As of January 31, 2019, we had cash of \$8,686. Since inception, we have supported our operations through equity and debt financing and, to a minor extent, through option payments received on our option or joint venture agreements, and royalty payments from third-party vendors, who we allowed to mine our claims. Our ability to continue our operations, including exploring and developing our properties, will depend on our ability to generate operating revenue, obtain additional financing, or enter into joint venture agreements. Until we earn enough revenue to support our operations, which may never happen, we will continue to be dependent on loans and sales of our equity or debt securities to continue our development and exploration activities. If we do not find sources of financing as and when we need them, we may be required to severely curtail, or even to cease, our operations.

Since continuation of our operations depends on our ability to complete equity or debt financings, our management has expressed substantial doubt about our ability to continue as a going concern.

Our financial statements have been prepared assuming that we will continue as a going concern. From our inception on January 10, 2005, we have accumulated losses of \$9,263,300. As a result, our management has expressed substantial doubt about our ability to continue as a going concern. The continuation of our operations depends on our ability to complete equity or debt financings as we need capital or generate capital from profitable operations. Such financings may not be available or may not be available on reasonable terms. Our financial statements do not include any adjustments that could result from the outcome of this uncertainty.

Fluctuations in a state of global economy may have a negative effect on our business and operations.

Negative fluctuations in a state of global economy may cause general tightening in the credit markets, lower levels of liquidity, increases in the rates of default and bankruptcy, and lower business spending, all of which may have a negative effect on our business, results of operations, financial condition and liquidity. Our suppliers may not be able to supply us with needed raw materials on a timely basis, may increase prices or go out of business, which could result in our inability to carry out our planned exploration programs. Furthermore, it may become difficult to locate other mineral exploration companies with available funds who are willing to engage in risky ventures such as the exploration of our properties.

Such conditions may make it very difficult to forecast operating results, make business decisions and identify and address material business risks and our operating results, financial condition and business could be adversely affected.

Our business was formed in January 2005 and our operations, to date, have earned only minimal revenues. Due to the high costs of acquiring and exploring claims, we may never be profitable. We expect to continue to incur operating losses during the next 12 months.

We were incorporated on January 10, 2005, and to date have been involved primarily in organizational activities, acquiring and exploring mineral claims and obtaining financing. We have earned minimal revenues and we are not profitable. Whether we will be successful as a mining company must be considered in light of the costs, difficulties, complications and delays associated with our proposed exploration programs. These potential problems include, but are not limited to, finding claims with mineral deposits that can be cost-effectively mined, the costs associated with acquiring the properties and the unavailability of human or equipment resources. We cannot assure you that we will ever generate significant revenue from our operations or realize a profit. We expect to continue to incur operating losses during the next 12 months.

We owe \$615,389 to related parties. To pay out this debt or a portion thereof, we may issue shares of our common stock, which will result in substantial dilution to our existing shareholders.

As of January 31, 2019, we owed \$1,849 to related parties that are due in the next 12-month period for the services and reimbursable expenses they have provided to us; in addition, we owe our related parties \$613,540 on account of long-term notes payable, which are payable on or after July 31, 2021. We do not have the cash resources to pay the long-term debt; therefore we may decide to partially pay these individuals by issuing shares of our common stock to them. Because of the low market value of our common stock, the issuance of shares will result in substantial dilution to the percentage of our outstanding common stock owned by our current shareholders.

In some instances members of the board of directors or an officer may be liable for losses incurred by holders of our common stock. If a shareholder were to prevail in such an action in the U.S., it may be difficult for the shareholder to enforce the judgment against any of our directors or officers, who are not U.S. residents.

In certain instances, such as trading securities based on material non-public information, a director or officer may incur liability to shareholders for losses sustained by the shareholders as a result of the director's or officer's illegal or negligent activity. However, all of our directors and officers live and maintain a substantial portion of their assets outside the U.S. As a result it may be difficult or impossible to effect service of process within the U.S. upon these directors and officers or to enforce in the courts any judgment obtained here against them predicated upon any civil liability provisions of the U.S. federal securities laws.

Foreign courts may not entertain original actions predicated solely upon U.S. federal securities laws against these directors or officers and judgments predicated upon any civil liability provisions of the U.S. federal securities laws may not be directly enforceable in foreign countries.

As a result of the foregoing, it may be difficult or impossible for a shareholder to recover from any of these directors or officers if, in fact, the shareholder is damaged as a result of the negligent or illegal activity of an officer or director.

Mineral exploration is highly speculative and risky; we might not find mineral deposits that can be extracted cost effectively on our claims.

Exploration for mineral deposits is a speculative venture involving substantial risk. Problems such as unusual and unexpected rock formations often result in unsuccessful exploration efforts. We cannot assure you that our claims contain mineral deposits that can be extracted cost effectively.

Mineral exploration is hazardous. We could incur liability or damages as we conduct our business due to the dangers inherent in mineral exploration.

The search for minerals is hazardous. We could become liable for hazards such as pollution, cave-ins and other hazards against which we cannot insure or against which we may elect not to insure. We have no insurance for these kinds of hazards, nor do we expect to get such insurance for the foreseeable future. If we were to suffer from such a hazard, the costs of rectifying it could exceed our asset value and require that we liquidate our assets.

We have no known mineral reserves and if we cannot find any, we may have to cease operations.

It is unknown whether our properties contain viable mineral reserves. If we do not find a viable mineral reserve, or if we cannot exploit the mineral reserve, either because we do not have the money to do it or because it will not be economically feasible to do it, we may have to cease operations and you may lose your investment. Mineral exploration is a highly speculative endeavor. It involves many risks and is often non-productive. Even if mineral reserves are discovered on our properties, our production capabilities will be subject to further risks and uncertainties including:

- Costs of bringing the property into production including exploration work, preparation of production feasibility studies, and construction of production facilities, all of which we have not budgeted for;
- Availability and costs of financing;
- Ongoing costs of production; and
- Environmental compliance regulations and restraints.

In the future we may be required to comply with government regulations affecting mineral exploration and exploitation, which could adversely affect our business, the results of our operations and our financial condition.

The mining business is subject to various levels of government control and regulation, which are supplemented and revised from time to time. We cannot predict what legislation or revisions might be proposed that could affect our business or when any such proposals, if enacted, might become effective. Our exploration activities are subject to laws and regulations governing worker safety, and, if we explore within the national park that is part of our Farellon property, protection of endangered and other special status species as well as protection of significant archeological remains, if there are any, will likely require compliance with additional laws and regulations. The cost of complying with these regulations has not been burdensome to date, but if we mine our properties and process more than 5,000 tonnes of ore monthly, we will be required to submit an environmental impact study for review and approval by the federal environmental agency. We anticipate that the cost of such a study will be significant. If the study were to show too great an adverse impact on the environment, we might be unable to develop the property or we might have to engage in expensive remedial measures during or after developing the property, which could make production unprofitable. This requirement could materially adversely affect our business, the results of our operations and our financial condition if we were to proceed to mine a property or process ore on the property. We have no immediate or intermediate plans to process ore on any of our properties.

If we do not comply with applicable environmental and health and safety laws and regulations, we could be fined, enjoined from continuing our operations, and suffer other penalties. Although we make every attempt to comply with these laws and regulations, we cannot assure you that we have fully complied or will always fully comply with them.

We might not be able to market any minerals that we find on our mineral claims due to market factors that are beyond our control.

Even if we discover minerals that can be extracted cost-effectively, we may not be able to find a ready market for our minerals. Many factors beyond our control affect the marketability of minerals. These factors include market fluctuations, the proximity and capacity of natural resource markets and processing equipment, government regulations, including regulations relating to prices, taxes, royalties, land tenure, land use, importing and exporting minerals and environmental protection. We cannot accurately predict the effect of these factors, but any combination of these factors could result in an inadequate return on invested capital.

We are not certain that we can successfully compete in the mineral exploration business. We do not represent a significant presence in this industry.

The mineral exploration business is an extremely competitive industry. We are competing with many other exploration companies looking for minerals. We are one of the smallest exploration companies and we do not represent a significant presence in the mineral exploration business. Being a junior mineral exploration company, we compete with other similar companies for financing and joint venture partners, and for resources such as professional geologists, camp staff, helicopters and mineral exploration contractors and supplies. We may not have the means to compete successfully for these resources.

We conduct operations in a foreign jurisdiction, and are subject to certain risks that may limit or disrupt our business operations.

Our head office is in Canada and our mining operations are in Chile. Mining investments are subject to the risks normally associated with the conduct of any business in foreign countries including uncertain political and economic environments; wars, terrorism and civil disturbances; changes in laws or policies, including those relating to imports, exports, duties and currency; cancellation or renegotiation of contracts; royalty and tax increases or other claims by government entities, including retroactive claims; risk of expropriation and nationalization; delays in obtaining or the inability to obtain or maintain necessary governmental permits; currency fluctuations; restrictions on the ability of local operating companies to sell gold, copper or other minerals offshore for U.S. dollars, and on the ability of such companies to hold U.S. dollars or other foreign currencies in offshore bank accounts; import and export regulations, including restrictions on the export of gold, copper or other minerals; limitations on the repatriation of earnings; and increased financing costs.

These risks could limit or disrupt our exploration programs, cause us to lose our interests in our mineral claims, restrict the movement of funds, cause us to spend more than we expected, deprive us of contract rights or result in our operations being nationalized or expropriated without fair compensation, and could materially adversely affect our financial position or the results of our operations. If a dispute arises from our activities in Chile, we could be subject to the exclusive jurisdiction of courts outside North America, which could adversely affect the outcome of the dispute.

While we take the steps we believe are necessary to maintain legal ownership of our claims, title to mineral claims may be invalidated for a number of reasons, including errors in the transfer history or our acquisition of a claim we believed, after appropriate due diligence investigation, to be valid, but in fact, wasn't. If ownership of our claims was ultimately determined to be invalid, our business and prospects would likely be materially and adversely affected.

Our ability to realize a return on our investment in mineral claims depends upon whether we maintain the legal ownership of the claims. Title to mineral claims involves risks inherent in the process of determining the validity of claims and the ambiguous transfer history characteristic of many mineral claims. We take a number of steps to protect the legal ownership of our claims, including having our contracts and deeds notarized, recording these documents with the registry of mines and publishing them in the mining bulletin. We also review the mining bulletin regularly to determine whether other parties have staked claims over our ground. However, none of these steps guarantees that another party could not challenge our right to a claim. Any such challenge could be costly to defend and, if we lost our claim, our business and prospects would likely be materially and adversely affected.

We sometimes hold a significant portion of our cash in United States dollars, which could weaken our purchasing power in other currencies and limit our ability to conduct our exploration programs.

Currency fluctuations could affect the costs of our operations and affect our operating results and cash flows. Gold and copper are sold throughout the world based principally on the U.S. dollar price, but most of our operating expenses are incurred in local currencies, such as the Canadian dollar and the Chilean peso. The appreciation of other currencies against the U.S. dollar can increase the costs of our operations.

We sometimes hold a significant portion of our cash in U.S. dollars. Currency exchange rate fluctuations can result in conversion gains and losses and diminish the value of our U.S. dollars. If the U.S. dollar declined significantly against the Canadian dollar or the Chilean peso, our U.S. dollar purchasing power in Canadian dollars and Chilean pesos would also significantly decline and that could make it more difficult to conduct our business operations. We have not entered into derivative instruments to offset the impact of foreign exchange fluctuations.

Because our directors are not independent they can make and control corporate decisions that may be disadvantageous to other common shareholders.

Our securities are not listed on a national securities exchange or quoted on an inter-dealer quotation system that requires that directors be independent. Using the definition of "independent" in Rule 5605 of Nasdaq Rules, we have determined that none of our directors are independent. Our directors have a significant influence in determining the outcome of all corporate transactions or other matters, including mergers, consolidations, and the sale of all or substantially all of our assets. They also have the power to prevent or cause a change in control. The interests of our directors may differ from the interests of the other stockholders and thus result in corporate decisions that are disadvantageous to other shareholders.

We do not expect to declare or pay dividends in the foreseeable future.

We have never paid cash dividends on our common stock and have no plans to do so in the foreseeable future. We intend to retain any earnings to develop, carry on, and expand our business.

24

"Penny stock" rules may make buying or selling our common stock difficult, and severely limit its marketability and liquidity.

Because our securities are considered a penny stock, shareholders will be more limited in their ability to sell their shares. The SEC has adopted rules that regulate broker-dealer practices in connection with transactions in penny stocks. Penny stocks are generally equity securities with a price of less than \$5.00, other than securities registered on certain national securities exchanges or quoted on the NASDAQ system, provided that current price and volume information with respect to transactions in such securities is provided by the exchange or quotation system. Because our securities constitute "penny stocks" within the meaning of the rules, the rules apply to us and to our securities. The rules may further affect the ability of owners of shares to sell our securities in any market that might develop for them. As long as the trading price of our common shares is less than \$5.00 per share, the common shares will be subject to Rule 15g-9 under the Exchange Act. The penny stock rules require a broker-dealer, prior to a transaction in a penny stock, to deliver a standardized risk disclosure document prepared by the SEC, that:

- Contains a description of the nature and level of risk in the market for penny stocks in both public offerings and secondary trading;
- Contains a description of the broker's or dealer's duties to the customer and of the rights and remedies available to the customer with respect to a violation to such duties or other requirements of securities laws;
- Contains a brief, clear, narrative description of a dealer market, including bid and ask prices for penny stocks and the significance of the spread between the bid and ask price;
- Contains a toll-free telephone number for inquiries on disciplinary actions;
- Defines significant terms in the disclosure document or in the conduct of trading in penny stocks; and
- Contains such other information and is in such form, including language, type, size and format, as the SEC shall require by rule or regulation.

The broker-dealer also must provide, prior to effecting any transaction in a penny stock, the customer with: (a) bid and offer quotations for the penny stock; (b) the compensation of the broker-dealer and its salesperson in the transaction; (c) the number of shares to which such bid and ask prices apply, or other comparable information relating to the depth and liquidity of the market for such shares; and (d) a monthly account statement showing the market value of each penny stock held in the customer's account. In addition, the penny stock rules require that prior to a transaction in a penny stock not otherwise exempt from those rules; the broker-dealer must make a special written determination that the penny stock is a suitable investment for the purchaser and receive the purchaser's written acknowledgment of the receipt of a risk disclosure statement, a written agreement to transactions involving penny stocks, and a signed and dated copy of a written suitably statement. These disclosure requirements may have the effect of reducing the trading activity in the secondary market for our shares.

ITEM 1B: UNRESOLVED STAFF COMMENTS

As a smaller reporting company we are not required to provide this information.

ITEM 2: PROPERTIES

Our executive offices are located at 278 Bay Street, Suite 102, Thunder Bay, ON P7B 1R8. Our president, Caitlin Jeffs, provides this space free of charge although she is under no obligation to do so. We also have a field and administrative office in Vallenar, Chile, which we rent on a month to month basis at the rate of 550,000 Chilean pesos (approximately \$1,000) per month. We believe that these properties are suitable and adequate for our business operations.

We have assembled interests in three mineral properties in Chile - the Farellon, Mateo, and Perth - which we have described in Item 1 of this Annual Report on Form 10-K.

ITEM 3: LEGAL PROCEEDINGS

We are not a party to any pending legal proceedings and, to the best of our knowledge, none of our property or assets are the subject of any pending legal proceedings.

ITEM 4: MINE SAFETY DISCLOSURES

Not applicable.

ITEM 5: MARKET FOR REGISTRANT'S COMMON EQUITY, RELATED STOCKHOLDER MATTERS AND ISSUER PURCHASES OF EQUITY SECURITIES

Our common stock is quoted under the symbol RMES on the OTC Link alternative trading system on the OTC PINK marketplace. Table 12 presents the range of high and low bid quotes of our common stock for each quarter for the last two fiscal years as reported by the OTC Markets Group Inc. The bid prices represent inter-dealer quotations, without adjustments for retail mark-ups, markdowns or commissions and may not necessarily represent actual transactions.

Table 12: High and low bids

	High	Low
Fiscal year ended January 31, 2019		
First quarter	\$0.07	\$0.05
Second quarter	\$0.05	\$0.05
Third quarter	\$0.05	\$0.05
Fourth quarter	\$0.05	\$0.05
Fiscal year ended January 31, 2018		
First quarter	\$0.04	\$0.04
Second quarter	\$0.04	\$0.04
Third quarter	\$0.04	\$0.04
Fourth quarter	\$0.07	\$0.03

As of May 2, 2019, we had 40 shareholders of record according to a shareholder's list provided to us by our transfer agent. This number does not include an indeterminate number of shareholders whose shares are held by brokers in street name. Our transfer agent is Empire Stock Transfer, 1859 Whitney Mesa Dr. Henderson, Nevada, 89014.

Dividends

We have not declared any dividends on our common stock during the past two fiscal years or at any time in our history. The Nevada Revised Statutes (the "NRS"), provide certain limitations on our ability to declare dividends. Section 78.288 of Chapter 78 of the NRS prohibits us from declaring dividends where, after giving effect to the distribution of the dividend:

- a) we would not be able to pay our debts as they become due in the usual course of business; or
- b) except as may be allowed by our Articles of Incorporation, our total assets would be less than the sum of our total liabilities plus the amount that would be needed, if we were to be dissolved at the time of the distribution, to satisfy the preferential rights upon dissolution of stockholders who may have preferential rights and whose preferential rights are superior to those receiving the distribution.

We do not expect to declare any dividends in the foreseeable future as we expect to spend any funds legally available for the payment of dividends on the development of our business and exploration of our properties.

Securities Authorized for Issuance under Equity Compensation Plans

Table 13 provides information as of January 31, 2019, regarding the Red Metal Resources Ltd. 2011 Equity Incentive Plan (the "2011 Plan"), as amended on May 18, 2012, under which equity securities of Red Metal are authorized for issuance.

Table 13. Equity compensation plans

	Number of securities to be issued upon exercise of outstanding options, warrants and rights	Weighted-average exercise price of outstanding options, warrants and rights	Number of securities remaining available for future issuance under equity compensation plans (excluding securities reflected in column (a))
Plan category	(a)	(b)	(c)
Equity compensation plans approved by security holders	Nil	n/a	3,464,745

Recent Issuances of Unregistered Securities

On April 20, 2018, we issued 2,500,000 units of our common stock at a price of \$0.075 per unit for a total proceeds to \$187,500. Each unit consisted of one common share and one share purchase warrant entitling a holder to purchase one additional common share for a period of two years after closing at an exercise price of \$0.1875 per share. We may accelerate the expiration date of the warrants if the daily volume weighted average share price of our common shares equals to or is greater than CAD\$0.30 as posted on Canadian Securities Exchange, or USD\$0.225 as posted on OTC Link alternative trading system (or such other stock exchange as the Company's common shares are then trading on) for 10 consecutive trading days. The units were issued pursuant to the provisions of Regulation S of the U.S. Securities Act of 1933 (the "U.S. Securities Act.")

ITEM 6: SELECTED FINANCIAL DATA

As a smaller reporting company we are not required to provide this information.

ITEM 7: MANAGEMENT'S DISCUSSION AND ANALYSIS OF FINANCIAL CONDITION AND RESULTS OF OPERATIONS

Overview

Red Metal is a mineral exploration company engaged in locating, and eventually developing, mineral resources in Chile. Our business strategy is to identify, acquire and explore prospective mineral claims with a view to either developing them ourselves or, more likely, finding a joint venture partner with the mining experience and financial means to undertake the development. All of our claims are in the Candelaria IOCG belt in the Chilean Coastal Cordillera.

We have generated only minimal operating income from operations and are dependent upon the equity markets for our working capital.

Consistent with our historical practices we continue to monitor our costs in Chile by reviewing our mineral claims to determine whether they possess the geological indicators to economically justify the capital to maintain or explore them. Please refer to the section 'Unproved Mineral Properties' under Item 1 of this Annual Report for a detailed description of our unproved mineral assets and associated exploration campaigns.

Currently, we have two employees in Chile and engage part time assistants during our exploration programs and for administrative support. Most of our support - such as vehicles, office and equipment - is supplied under short-term contracts. The only long-term commitments that we have are for royalty payments on four of our mineral claims - Farellon, Quina, Exeter, and Che. These royalties are payable once exploitation begins.

The cost and timing of all planned exploration programs are subject to the availability of qualified mining personnel, such as consulting geologists and geo-technicians, and drillers and drilling equipment. Although Chile has a well-trained and qualified mining workforce from which to draw and few early-stage companies such as Red Metal compete for the available resources, if we are unable to find the personnel and equipment that we need when we need them and at the prices that we have estimated today, we might have to revise or postpone our plans.

Results of operations

SUMMARY OF FINANCIAL CONDITION

Table 14 summarizes and compares our financial condition at January 31, 2019, to the year ended January 31, 2018.

Table 14	· Com	parison	of fina	ncial	condition
I dole I l	· Com	pullison	or mu	nonui	contantion

	J	anuary 31, 2019	January 31, 2018
Working capital deficit	\$	(368,653)	\$ (3,007,331)
Current assets	\$	10,524	\$ 9,426
Unproved mineral properties	\$	730,549	\$ 694,616
Current liabilities	\$	379,177	\$ 3,016,757
Long-term liabilities	\$	613,540	\$ -
Common stock and additional paid in capital	\$	9,006,181	\$ 6,838,837
Accumulated other comprehensive income (loss)	\$	6,780	\$ (20,348)
Deficit	\$	(9,263,300)	\$ (9,129,238)

Selected Financial Results

YEARS ENDED JANUARY 31, 2019 AND JANUARY 31, 2018

Our results of operations for the years ended January 31, 2019 and 2018 and the changes between those periods are summarized in Table 15.

Table 15: Summary of operating results

	Year ended January 31,				Changes between the years ended January 31,		
		2019 2018		2018	2019 and 2018		
Operating expenses	\$	(221,249)	\$	(231,150)	\$	(9,901)	
Other items:							
Foreign exchange		4,062		(1,663)		5,725	
Forgiveness of debt		162,723		41,807		120,916	
Interest on current debt		(79,598)		(102,831)		(23,233)	
Net loss		(134,062)		(293,837)		(159,775)	
Unrealized foreign exchange gain (loss)		27,128		(46,501)		73,629	
Comprehensive loss	\$	(106,934)	\$	(340,338)	\$	(233,404)	

Revenue. We did not generate any revenue during the years ended January 31, 2019 and 2018. Due to the exploration rather than the production nature of our business, we do not expect to have significant operating revenue in the foreseeable future.

Operating expenses. Our operating expenses decreased by \$9,901, or 4.3%, from \$231,150 for the year ended January 31, 2018, to \$221,249 for the year ended January 31, 2019, and consisted of the following:

Table 16: Details of changes in operating expenses

		Year ended January 31,				Changes between the years ended January 31,		
	2	2019	2	2018	2019 and 2018			
Operating expenses								
Amortization	\$	492	\$	675	\$	(183)		
Consulting fees		30,000		60,000		(30,000)		
General and administrative		56,165		63,958		(7,793)		
Mineral exploration costs		15,432		1,868		13,564		
Professional fees		41,784		18,702		23,082		
Rent		5,099		10,245		(5,146)		
Regulatory		7,770		10,461		(2,691)		
Salaries, wages and benefits		64,507		65,241		(734)		
Total operating expenses	\$	221,249	\$	231,150	\$	(9,901)		

The most significant year-to-date changes included the following:

- Our mineral and exploration expenses increased by \$13,564, or 726.1%; from \$1,868 we incurred during the year ended January 31, 2018, to \$15,432 we incurred during the year ended January 31, 2019. The higher mineral exploration expenses during the year ended January 31, 2019, were associated with the payment of 2017/18 and 2018/19 property taxes and late payment fees for the claims that comprise our Mateo Property and for the Cecil claim, which is included in our Farellon Property; these claims were impaired during our Fiscal 2016, however, we retain ownership of these claims.
- Our professional fees increased by \$23,082, or 123.4%, from \$18,702 we incurred during the year ended January 31, 2018, to \$41,784 we incurred during the year ended January 31, 2019. The change was caused by reclassification of some of our vendor payables from administrative fees to professional fees.
- Our general and administrative expenses decreased by 12.2%, or \$7,793 to \$56,165 during the year ended January 31, 2019, as compared to \$63,958 we incurred in general and administrative expenses during the comparative period ended January 31, 2018. The decrease was associated mostly with reduced administrative fees which decreased due to reclassification of some of our vendor payables to professional fees.
- Our consulting fees decreased by 50%, or \$30,000 to \$30,000 during the year ended January 31, 2019, as compared to \$60,000 we incurred in consulting fees during the comparative period ended January 31, 2018. Majority of consulting fees we've incurred in the past was with Da Costa Management Corp. ("DCM"), an entity controlled by our CFO and director. DCM agreed to forgive all amounts the Company owed to DCM as at July 31, 2018, and agreed to provide its further services at no extra charge until such time that we are in position to pay DCM for the services they provide.
- Our salaries and wages expense for the year ended January 31, 2019 remained comparable to the salaries and wages expense we incurred during the year ended January 31, 2018, as a result of our efforts to control our operating costs.

Other items. To continue our operations we were required to incur additional debt with our debt holders. Our notes payable carry 8% interest, which resulted in \$79,598 in interest we accrued during the year ended January 31, 2019, a decrease of \$23,233 as compared to \$102,831 in interest we accrued during the year ended January 31, 2018. The reduction in interest expense resulted from the partial forgiveness of debt by non arms-length debt holders.

During the second quarter of our Fiscal 2019, we finalized negotiations with several arms-length debt holders, who agreed to forgive, partially or in full, the debt we owed to them. As a result of these negotiations, we recorded \$124,512 in extinguishment of debt by arms-length debt holders. In addition, the extinguishment of debt included \$38,211 associated with reversal of old debt which exceeded the statute of limitation.

Comprehensive loss. Our comprehensive loss for the year ended January 31, 2019, was \$106,934 as compared to the comprehensive loss of \$340,338 we recorded for the year ended January 31, 2018. During the year ended January 31, 2019, the comprehensive loss included \$27,128 gain associated with the foreign exchange translation of the carried balances denominated in other than our functional currencies. During the comparative year ended January 31, 2018, the comprehensive loss included \$46,501 loss associated with the foreign exchange translation of the carried balances denominated in other than our functional currencies.

Liquidity

Table 17: Working capital

	Janua	ry 31, 2019	Jan	uary 31, 2018	Changes between the years ended January 31, 2019 and 2018
Current assets	\$	10,524	\$	9,426	11.6%
Current liabilities		379,177		3,016,757	(87.4)%
Working capital deficit	\$	(368,653)	\$	(3,007,331)	(87.7)%

As of January 31, 2019, we had a cash balance of \$8,686, our working capital was represented by a deficit of \$368,653 and cash used in operations totaled \$213,581 for the period then ended.

We did not generate sufficient cash flows from our operating activities to satisfy our cash requirements for the year ended January 31, 2019. The amount of cash that we have generated from our operations to date is significantly less than our current debt obligations, including our debt obligations under our notes and advances payable.

There is no assurance that we will be able to generate sufficient cash from our operations to repay the amounts owing under these notes and advances payable, or to service our other debt obligations. If we are unable to generate sufficient cash flow from our operations to repay the amounts owing when due, we may be required to raise additional financing from other sources.

GOING CONCERN

The consolidated financial statements included in this Annual Report on Form 10-K have been prepared on a going concern basis, which implies that we will continue to realize our assets and discharge our liabilities in the normal course of business. We have not generated any significant revenues from mineral sales since inception, have never paid any dividends and are unlikely to pay dividends or generate significant earnings in the immediate or foreseeable future. Our continuation as a going concern depends upon the continued financial support of our shareholders, our ability to obtain necessary debt or equity financing to continue operations, and the attainment of profitable operations. Our ability to achieve and maintain profitability and positive cash flow depends upon our ability to locate profitable mineral claims, generate revenue from mineral production and control our production costs. Based upon our current plans, we expect to incur operating losses in future periods, which we plan to mitigate by controlling our operating costs and sharing mineral exploration expenses through joint venture agreements, if possible. At January 31, 2019, we had a working capital deficit of \$368,653 and accumulated losses of \$9,263,300 since inception. These factors raise substantial doubt about our ability to continue as a going concern. We cannot assure you that we will be able to generate significant revenues in the future. Our consolidated financial statements do not give effect to any adjustments that would be necessary should we be unable to continue as a going concern and therefore be required to realize our assets and discharge our liabilities in other than the normal course of business and at amounts different from those reflected in our financial statements.

INTERNAL AND EXTERNAL SOURCES OF LIQUIDITY

To date we have funded our operations by selling our securities and borrowing funds, and, to a minor extent, from mining royalties and geological services.

Sources and uses of cash

YEARS ENDED JANUARY 31, 2019 AND 2018

Table 18 summarizes our sources and uses of cash for the years ended January 31, 2019 and 2018.

Table 18: Summary of sources and uses of cash

	January 31,		
	 2019	2018	
Net cash used in operating activities	\$ (213,581) \$	(122,986)	
Net cash used in investing activities	(103,530)	(35,921)	
Net cash provided by financing activities	327,512	153,474	
Effect of foreign currency exchange	 (4,107)	146	
Net increase (decrease) in cash	\$ 6,294 \$	(5,287)	

Net cash used in operating activities

During the year ended January 31, 2019, we used net cash of \$213,581 in operating activities. We used \$216,695 to cover our cash operating costs, \$35,746 to decrease our accrued liabilities, and \$4,646 to pay back accrued interest on a non-related party loan. These uses of cash were offset by an increase to the amounts we owed to our related parties of \$36,962 and, to a minor extent, with \$4,751 decrease in our prepaid expenses and other receivables, and \$1,793 increase in accounts payable.

During the year ended January 31, 2018, we used net cash of \$122,986 in operating activities. We used \$232,318 to cover our cash operating costs and \$3,785 to repay interest accumulated on notes payable. These uses of cash were offset by increases in accounts payable of \$32,961 and accrued liabilities of \$9,544 and by decreases in prepaids and other receivables of \$77. In addition, our accounts payable to related parties increased by \$70,535, the increase was associated mainly with administration and consulting fees, as well as interest charged on unpaid trade accounts payable with related parties.

Certain non-cash changes included in the net loss for the period

During the year ended January 31, 2019, our outstanding notes payable to related parties resulted in accrual of \$70,138 in interest, and our notes payable to non-related party accumulated \$2,399 in interest. In addition, we recorded \$7,061 in interest associated with unpaid trade accounts payable with related parties, and \$492 in amortization.

During the second quarter of our Fiscal 2019, we finalized negotiations with several arms-length debt holders, who agreed to forgive, partially or in full, the debt we owed to them. As a result of these negotiations, we recorded \$124,512 in extinguishment of debt by arms-length debt holders. In addition, the extinguishment of debt included \$38,211 associated with reversal of old debt which exceeded the statute of limitation.

During the year ended January 31, 2018, our outstanding notes payable to related parties resulted in accrual of \$84,809 in interest expense; our trade accounts payable with related parties resulted in further \$14,614 in interest expense. Our notes payable to non-related party accumulated \$3,228 in interest expense. In addition, we recorded \$675 in amortization of equipment we use for mineral exploration. The above non-cash expenses were offset by \$41,807 recovery we recognized on the reversal of old debt which exceeded the statute of limitation under Chilean law.

Net cash used in investing activities

During the year ended January 31, 2019, we spent \$22,977 paying 2017/18 mineral property taxes which remained unpaid during our Fiscal 2018, and 2018/19 mineral property taxes on exploration claims comprising our Perth and Farellon Properties. We used \$25,000 to make the fourth option payment pursuant to our option agreement to acquire the Exeter claim, \$50,000 to pay the final option payment to acquire 100% interest in the Quina claim, and \$5,553 for mensura work on our Perth Property.

During the year ended January 31, 2018, we spent \$35,921 acquiring mineral claims. Of this amount \$25,000 was used to acquire Exeter claim and \$10,921 to pay annual mineral property taxes on our claims.

Net cash provided by financing activities

During the year ended January 31, 2019, we received \$187,500 on subscription to 2,500,000 units of our common stock at \$0.075 per unit.

During the year ended January 31, 2019, we borrowed \$52,045 and \$90,097 (CAD\$117,036) from our CEO. The loans are unsecured, payable on demand and bear interest at 8% per annum, compounded monthly. During the same period we repaid \$2,130 in notes payable to an arms-length party.

During the year ended January 31, 2019, we finalized negotiations with our related parties who agreed to restructure debt we owed to them as at July 31, 2018. As a result of these negotiations, our related parties agreed to forgive us the debt totaling \$1,979,844, which was comprised of \$456,369 in principal under the notes payable we issued to Mr. Jeffs, our major shareholder, \$317,420 in interest accrued on the notes payable we issued to Mr. Jeffs, Ms. Jeffs, our CEO, Fladgate Exploration Consulting Corporation ("Fladgate"), the Company of which Ms. Jeffs and Mr. Thompson are principals, and Mr. da Costa, our CFO. In addition, our related parties also agreed to forgive a total of \$1,206,055 we owed them on account of services they have provided to the Company. Remaining \$479,995 in notes payable we issued to Ms. Jeffs, Fladgate, and Mr. da Costa, have been amended to extend the repayment period to no less than three years, or July 31, 2021; all other terms of the notes payable remained substantially unchanged.

During the year ended January 31, 2018, we borrowed \$30,000 and \$19,580 (CAD\$26,000) from our significant shareholder, and \$5,740 and \$106,656 (CAD\$138,505) from our CEO. The loans are unsecured, payable on demand and bear interest at 8% per annum, compounded monthly. During the same period we paid \$8,502 to Mr. Kevin Mitchell to reduce our liability to Mr. Mitchell under the notes payable we issued to him.

Capital resources

Our ability to acquire and explore our Chilean claims is subject to our ability to obtain the necessary funding. We expect to raise funds through loans from private or affiliated persons and sales of our debt or equity securities. We have no committed sources of capital. If we are unable to raise funds as and when we need them, we may be required to curtail, or even to cease, our operations.

Contingencies and commitments

We had no contingencies at January 31, 2019.

As of the date of the filing of this Annual Report on Form 10-K we have the following long-term contractual obligations and commitments:

Farellon royalty. We are committed to paying the vendor a royalty equal to 1.5% on the net sales of minerals extracted from the Farellon Alto 1 - 8 claim up to a total of \$600,000. The royalty payments are due monthly once exploitation begins and are subject to minimum payments of \$1,000 per month. During our small scale mining operations that ceased in the first quarter of our Fiscal 2018, we were required to pay the vendor a royalty equal to 5% of the net sales of minerals extracted from the Farellon Alto 1 - 8 claim, subject to minimum payments of \$1,000 per month. These payments were discontinued once we stopped the small scale mining operation, and could not be offset against the original 1.5% royalty commitment.

Quina royalty. We are committed to paying a royalty equal to 1.5% on the net sales of minerals extracted from the Quina claim. The royalty payments are due semi-annually once commercial production begins, and are not subject to minimum payments.

Exeter royalty. We are committed to paying a royalty equal to 1.5% on the net sales of minerals extracted from the Exeter claim. The royalty payments are due semi-annually once commercial production begins, and are not subject to minimum payments. Should we decide to mine the Exeter claim prior to acquiring the option, we will be obligated to pay a minimum monthly royalty of \$2,500 up to 5,000 tonnes, and a further \$0.25 for every additional tonne mined.

Che royalty. We are committed to paying a royalty equal to 1% of the net sales of minerals extracted from the claims to a maximum of \$100,000 to the former owner. The royalty payments are due monthly once exploitation begins, and are not subject to minimum payments

Mineral property taxes. To keep our mineral claims in good standing we are required to pay mineral property taxes of approximately \$35,000 per annum.

Debt financing

Between February 1, 2017 and January 31, 2019, we borrowed a total of \$304,118 from related parties. Information about these transactions is included in the section of this report titled "Certain Relationships and Related Transactions, and Director Independence".

Challenges and risks

We do not anticipate generating any revenue over the next twelve months, therefore, we plan to fund our operations through any combination of equity or debt financing from the sale of our securities, private loans, joint ventures or through the sale of part interest in our mineral properties. Although we have succeeded in raising funds as we needed them, we cannot assure you that this will continue in the future. Many things, including, but not limited to, a downturn of the economy or a significant decrease in the price of minerals, could affect the willingness of potential investors to invest in risky ventures such as ours. We may consider entering into joint venture partnerships with other resource companies to complete a mineral exploration programs on our properties in Chile. If we enter into a joint venture arrangement, we would likely have to assign a percentage of our interest in our mineral claims to our joint venture partner in exchange for the funding.

As at January 31, 2019, we owed \$615,389 to related parties, of which \$613,540 was associated with loans and notes payable due on or after July 31, 2021, and remaining \$1,849 was due for services that have been provided to us by our related parties and that are due within the next 12-month period. We do not have the funds to pay this debt therefore we may decide to partially pay this debt with shares of our common stock. Because of the low price of our common stock, the issuance of the shares to pay the debt will likely result in substantial dilution to the percentage of outstanding shares of our common stock held by our existing shareholders.

Investments in and expenditures on mineral interests

Realization of our investments in mineral properties depends upon our maintaining legal ownership, producing from the properties or gainfully disposing of them.

Title to mineral claims involves risks inherent in the difficulties of determining the validity of claims as well as the potential for problems arising from the ambiguous conveyancing history characteristic of many mineral claims. Our contracts and deeds have been notarized, recorded in the registry of mines and published in the mining bulletin. We review the mining bulletin regularly to discover whether other parties have staked claims over our ground. We have discovered no such claims. To the best of our knowledge, we have taken the steps necessary to ensure that we have good title to our mineral claims.

Foreign exchange

We are subject to foreign exchange risk for transactions denominated in foreign currencies. Foreign currency risk arises from the fluctuation of foreign exchange rates and the degree of volatility of these rates relative to the United States dollar. We do not believe that we have any material risk due to foreign currency exchange.

Trends, events or uncertainties that may impact results of operations or liquidity

Since we rely on sales of our securities and loans to continue our operations any uncertainty in the equity markets can have a detrimental impact on our operations. Current trends in the industry and uncertainty that exists in equity markets have resulted in less capital available to us and less appetite for risk by investors. Furthermore, we have found that locating other mineral exploration companies with available funds who are willing to engage in risky ventures such as the exploration of our properties has become very difficult. If we are unable to raise additional capital, we may not be able to develop our properties or continue our operations.

Off-balance sheet arrangements

We have no off-balance sheet arrangements and no non-consolidated, special-purpose entities.

Related-party transactions

Related-party transactions are disclosed in Item 13 of this Annual Report.

Critical accounting estimates

The preparation of financial statements in conformity with U.S. Generally Accepted Accounting Principles requires management to make estimates and assumptions that affect certain of the reported amounts of assets and liabilities, disclosure of contingent assets and liabilities at the date of the financial statements and the reported amounts of revenues and expenses during the year. The company regularly evaluates estimates and assumptions. The company bases its estimates and assumptions on current facts, historical experience and various other factors it believes to be reasonable under the circumstances, the results of which form the basis for making judgments about the carrying values of assets and liabilities and the accrual of costs and expenses that are not readily apparent from other sources. The actual results experienced by the company may differ materially and adversely from the Company's estimates. To the extent there are material differences between the estimates and the actual results, future results of operations will be affected. The most significant estimates with regard to these financial statements relate to carrying values of unproved mineral properties, determination of fair values of stock-based transactions, and deferred income tax assets or liabilities.

Reclassifications

Certain comparative amounts in the accompanying consolidated financial statements have been reclassified to conform to the current year's presentation. These reclassifications had no effect on the consolidated results of operations or financial position for any year presented.

Financial instruments

Our financial instruments include cash, accounts receivable, accounts payable, accrued liabilities, and notes and amounts due to related parties. The fair values of these financial instruments approximate their carrying values due to their short maturities.

Recently adopted accounting guidance

Recent accounting pronouncements issued by the Financial Accounting Standards Board or other authoritative standards groups with future effective dates are either not applicable or are not expected to be significant to our financial statements.

ITEM 7A: QUANTITATIVE AND QUALITATIVE DISCLOSURES ABOUT MARKET RISK

As a smaller reporting company we are not required to provide this information.

ITEM 8: FINANCIAL STATEMENTS AND SUPPLEMENTARY DATA

Index to Financial Statements

	Page No.
Financial Statements	
Report of Independent Registered Public Accounting Firm	F-1
Consolidated Balance Sheets as of January 31, 2019 and January 31, 2018	F-2
Consolidated Statements of Operations for the years ended January 31, 2019 and 2018	F-3
Consolidated Statement of Stockholders' Deficit for the years ended January 31, 2019 and 2018	F-4
Consolidated Statements of Cash Flows for the years ended January 31, 2019 and 2018	F-5
Notes to the Consolidated Financial Statements	F-6

35



DALE MATHESON CARR-HILTON LABONTE LLP CHARTERED PROFESSIONAL ACCOUNTANTS

Report of Independent Registered Public Accounting Firm

To the shareholders and the board of directors of Red Metal Resources Ltd.

Opinion on the Consolidated Financial Statements

We have audited the accompanying consolidated balance sheets of Red Metal Resources Ltd. (the "Company") as of January 31, 2019 and 2018, the related consolidated statements of *operations, stockholders' deficit, and cash flows* for the years then ended, and the related notes (collectively referred to as the "financial statements"). In our opinion, the financial statements present fairly, in all material respects, the financial position of the Company *as of* January 31, 2019 and 2018, and the results of its operations and its cash flows for the years then ended, in conformity with accounting principles generally accepted in the United States of America.

Going Concern

The accompanying financial statements have been prepared assuming that the Company will continue as a going concern. As discussed in Note 1 to the financial statements, the Company has only generated minimal income to date. The Company requires additional funds to meet its obligations and the costs of its operations. These factors raise substantial doubt about the Company's ability to continue as a going concern. Management's plans in this regard are described in Note 1. The financial statements do not include any adjustments that might result from the outcome of this uncertainty.

Basis for Opinion

These financial statements are the responsibility of the Company's management. Our responsibility is to express an opinion on the Company's financial statements based on our audits. We are a public accounting firm registered with the Public Company Accounting Oversight Board (United States) ("PCAOB") and are required to be independent with respect to the Company in accordance with the U.S. federal securities laws and the applicable rules and regulations of the Securities and Exchange Commission and the PCAOB.

We conducted our audits in accordance with the standards of the PCAOB. Those standards require that we plan and perform the audit to obtain reasonable assurance about whether the financial statements are free of material misstatement, whether due to error or fraud. The Company is not required to have, nor were we engaged to perform, an audit of its internal control over financial reporting in accordance with the standards of the PCAOB. As part of our audits we are required to obtain an understanding of internal control over financial reporting but not for the purpose of expressing an opinion on the effectiveness of the Company's internal control over financial reporting. Accordingly, we express no such opinion in accordance with the standards of the PCAOB.

Our audits included performing procedures to assess the risks of material misstatement of the financial statements, whether due to error or fraud, and performing procedures that respond to those risks. Such procedures included examining, on a test basis, evidence regarding the amounts and disclosures in the financial statements. Our audits also included evaluating the accounting principles used and significant estimates made by management, as well as evaluating the overall presentation of the financial statements. We believe that our audits provide a reasonable basis for our opinion.

DALE MATHESON CARR-HILTON LABONTE LLP CHARTERED PROFESSIONAL ACCOUNTANTS

We have served as the Company's auditor since 2010. Vancouver, Canada May 16, 2019

RED METAL RESOURCES LTD. CONSOLIDATED BALANCE SHEETS (EXPRESSED IN US DOLLARS)

	Jar	nuary 31, 2019	Jai	nuary 31, 2018
ASSETS				
Current assets				
Cash	\$	8,686	\$	2,392
Prepaids and other receivables		1,838		7,034
Total current assets		10,524		9,426
Equipment		1,305		1,966
Unproved mineral properties		730,549		694,616
Total assets	\$	742,378	\$	706,008
LIABILITIES AND STOCKHOLDERS' DEFICIT				
Current liabilities				
	^		.	20-044
Accounts payable	\$	216,926	\$	387,961
Accrued liabilities		133,383		179,239
Due to related parties		1,849		1,196,798
Notes payable		27,019		34,384
Notes payable to related parties Total current liabilities		-		1,218,375
Total current habilities		379,177		3,016,757
Long-term notes to related parties		613,540		
Total liabilities		992,717		3,016,757
Total habilities		<i>992</i> ,/17		5,010,757
Stockholders' deficit				
Stockholdels denon				
Common stock, \$0.001 par value, authorized 500,000,000,				
37,504,588 and 35,004,588 issued and outstanding				
at January 31, 2019 and 2018, respectively		37,504		35,004
Additional paid-in capital		8,968,677		6,803,833
Deficit		(9,263,300)		(9,129,238)
Accumulated other comprehensive income (loss)		6,780		(20,348)
Total stockholders' deficit		(250,339)		(2,310,749)
Total liabilities and stockholders' deficit	\$	742,378	\$	706,008

The accompanying notes are an integral part of these consolidated financial statements

F-2

RED METAL RESOURCES LTD. CONSOLIDATED STATEMENTS OF OPERATIONS (EXPRESSED IN US DOLLARS)

	Year Ended January 31,				
	2019		2018		
Operating expenses:					
Amortization	\$ 492	\$	675		
Consulting fees	30,000		60,000		
General and administrative	56,165		63,958		
Mineral exploration costs	15,432		1,868		
Professional fees	41,784		18,702		
Rent	5,099		10,245		
Regulatory	7,770		10,461		
Salaries, wages and benefits	64,507		65,241		
	(221,249)		(231,150)		
Other items					
Foreign exchange gain (loss)	4,062		(1,663)		
Forgiveness of debt	162,723		41,807		
Interest on notes payable	(79,598)		(102,831)		
Net loss	(134,062)		(293,837)		
Unrealized foreign exchange gain (loss)	27,128		(46,501)		
Comprehensive loss	\$ (106,934)	\$	(340,338)		
Net loss per share - basic and diluted	\$ (0.00)	\$	(0.01)		
Weighted average number of shares	27 504 500		24 (00 20 4		
outstanding - basic and diluted	37,504,588		34,699,304		

The accompanying notes are an integral part of these consolidated financial statements

RED METAL RESOURCES LTD. CONSOLIDATED STATEMENT OF STOCKHOLDERS' DEFICIT (EXPRESSED IN US DOLLARS)

	Common Stock Issued					Accumulated							
	Number of Shares	Amount		Amount		1	dditional Paid-in Capital	Ac	ccumulated Deficit	Com	Other prehensive me / (Loss)		Total
Balance at January 31, 2017	34,647,445	\$	34,647	\$	6,779,190	\$	(8,835,401)	\$	26,153	\$	(1,995,411)		
Stock issued for mineral property	357,143		357		24,643		-		-		25,000		
Net loss for the year ended													
January 31, 2018	-		-		-		(293,837)		-		(293,837)		
Foreign exchange translation	-		-		-		-		(46,501)		(46,501)		
Balance at January 31, 2018	35,004,588		35,004		6,803,833		(9,129,238)		(20,348)		(2,310,749)		
Stock issued for cash	2,500,000		2,500		185,000		-		-		187,500		
Extinguishment of related party debt	-		-		1,979,844		-		-		1,979,844		
Net loss for the year ended													
January 31, 2019	-		-		-		(134,062)		-		(134,062)		
Foreign exchange translation	-		-		-		-		27,128		27,128		
Balance at January 31, 2019	37,504,588	\$	37,504	\$	8,968,677	\$	(9,263,300)	\$	6,780	\$	(250,339)		

The accompanying notes are an integral part of these consolidated financial statements

F-4

RED METAL RESOURCES LTD. CONSOLIDATED STATEMENTS OF CASH FLOWS (EXPRESSED IN US DOLLARS)

		For the year ended January 31,			
		2019		2018	
Cash flows used in operating activities:					
Net loss	\$	(134,062)	\$	(293,837)	
Adjustments to reconcile net loss to net cash used in operating activities:					
Accrued interest on related party notes payable		70,138		84,809	
Accrued interest on related party payables		7,061		14,614	
Accrued interest on notes payable		2,399		3,228	
Amortization		492		675	
Forgiveness of debt		(162,723)		(41,807)	
Changes in operating assets and liabilities:					
Prepaids and other receivables		4,751		77	
Accounts payable		1,793		32,961	
Accrued liabilities		(35,746)		9,544	
Due to related parties		36,962		70,535	
Repayment of interest accrued on notes payable		(4,646)		(3,785)	
Net cash used in operating activities		(213,581)		(122,986)	
Cash flows used in investing activities:					
Acquisition of unproved mineral properties		(103,530)		(35,921)	
Net cash used in investing activities		(103,530)		(35,921)	
Cash flows provided by financing activities:					
Cash received on issuance of notes payable to related parties		142,142		161,976	
Issuance of common stock for private placements		187,500			
Cash paid for notes payable		(2,130)		(8,502)	
Net cash provided by financing activities		327,512		153,474	
Effects of foreign currency exchange		(4,107)		146	
Effects of foreign currency exchange		(4,107)		140	
Increase (decrease) in cash		6,294		(5,287)	
Cash, beginning		2,392		7,679	
Cash, ending	\$	8,686	\$	2,392	
Sum lange of the lange of					
Supplemental disclosures:					
Cash paid for:	¢		¢		
Income tax	\$	-	\$	-	
Interest Non-cash investing transactions:	\$	4,646	\$	-	
Shares issued for mineral property	\$	-	\$	25,000	
	•			- ,. , *	

The accompanying notes are an integral part of these consolidated financial statements

RED METAL RESOURCES LTD. NOTES TO THE CONSOLIDATED FINANCIAL STATEMENTS JANUARY 31, 2019

NOTE 1 - ORGANIZATION AND BASIS OF PRESENTATION

Nature of Operations

Red Metal Resources Ltd. (the "Company") holds a 99% interest in Minera Polymet SpA ("Polymet") under the laws of the Republic of Chile. The Company is involved in acquiring and exploring mineral properties in Chile. The Company has not determined whether its properties contain mineral reserves that are economically recoverable.

The Company's consolidated financial statements are prepared on a going concern basis in accordance with US generally accepted accounting principles ("GAAP") which contemplates the realization of assets and discharge of liabilities and commitments in the normal course of business. The Company has generated only minimal income to date, and has accumulated losses of \$9,263,300 since inception. The Company has funded its operations through the issuance of capital stock and debt. Management plans to raise additional funds through equity and/or debt financings, and by entering into joint venture agreements. There is no certainty that further funding will be available as needed. These factors raise substantial doubt about the ability of the Company to continue operating as a going concern. The Company's ability to continue its operations as a going concern, realize the carrying value of its assets, and discharge its liabilities in the normal course of business is dependent upon its ability to raise new capital sufficient to fund its commitments and ongoing losses, the continued financial support from related party creditors, and ultimately on generating profitable operations.

NOTE 2 - SUMMARY OF SIGNIFICANT ACCOUNTING POLICIES

Basis of Presentation

These consolidated financial statements and related notes are presented in accordance with US GAAP, and are expressed in United States dollars. The Company has not produced revenues from its principal business. These financial statements include the accounts of the Company and its subsidiary, Polymet. All intercompany transactions and balances have been eliminated.

Reclassifications

Certain comparative amounts in the accompanying consolidated financial statements have been reclassified to conform to the current year's presentation. These reclassifications had no effect on the consolidated results of operations or financial position for any year presented.

Accounting Estimates

The preparation of financial statements in conformity with US GAAP requires management to make estimates and assumptions that affect certain of the reported amounts of assets and liabilities, disclosure of contingent assets and liabilities at the date of the financial statements and the reported amounts of revenues and expenses during the year. The Company regularly evaluates estimates and assumptions. The Company bases its estimates and assumptions on current facts, historical experience and various other factors it believes to be reasonable under the circumstances, the results of which form the basis for making judgments about the carrying values of assets and liabilities and the accrual of costs and expenses that are not readily apparent from other sources. The actual results experienced by the Company may differ materially and adversely from the Company's estimates. To the extent there are material differences between the estimates and the actual results, future results of operations will be affected. The most significant estimates with regard to these financial statements relate to carrying values of unproved mineral properties, asset retirement obligations, fair value of stock based transactions, and recognition of deferred tax assets or liabilities.

Fair Value of Financial Instruments

The carrying amounts reflected in the balance sheets for cash, other receivables, accounts payable, and amounts due to related parties approximate the respective fair values due to the short maturities of these items. The Company does not hold any investments that are available-for-sale.

The fair value hierarchy under US GAAP is based on the following three levels of inputs, of which the first two are considered observable and the last unobservable:

Level 1: Quoted prices (unadjusted) in active markets for identical assets or liabilities;

Level 2: Observable inputs other than Level I, quoted prices for similar assets or liabilities in active prices whose inputs are observable or whose significant value drivers are observable; and

Level 3: Assets and liabilities whose significant value drivers are unobservable by little or no market activity and that are significant to the fair value of the assets or liabilities.

The Company's notes payable and notes payable to related parties are based on Level 2 inputs in the ASC 820 fair value hierarchy. The notes payable and notes payable to related parties accumulate interest at a rate of 8% per annum, which is a representative of current borrowing rates, as such the fair value of these instruments is equivalent to their carrying value.

Asset Retirement Obligations

The Company records the fair value of an asset retirement obligation as a liability in the period in which it incurs an obligation associated with the retirement of tangible long-lived assets that result from the acquisition, construction, development and/or normal use of the assets. The estimated fair value of the asset retirement obligation is based on the current cost escalated at an inflation rate and discounted at a credit adjusted risk-free rate. This liability is capitalized as part of the cost of the related asset and amortized over its useful life. The liability accretes until the Company settles the obligation. To date the Company has not incurred any asset retirement obligations.

Long Lived Assets

The carrying value of long-lived assets, other than mineral properties, is reviewed on a regular basis for the existence of facts or circumstances that may suggest impairment. The Company recognizes impairment when the sum of the expected undiscounted future cash flows is less than the carrying amount of the asset. Impairment losses, if any, are measured as the excess of the carrying amount of the asset over its estimated fair value.

Foreign Currency Translation and Transaction

The functional currency for the Company and the Company's foreign subsidiary is the US dollar and the Chilean peso, respectively. The Company translates assets and liabilities to US dollars using year-end exchange rates and translates revenues and expenses using average exchange rates during the period. Exchange gains and losses arising from the translation of foreign entity financial statements are included as a component of other comprehensive income (loss).

Transactions denominated in currencies other than the functional currency of the legal entity are re-measured to the functional currency of the legal entity at the year-end exchange rates. Any associated transactional currency re-measurement gains and losses are recognized in current operations.

Income Taxes

Income taxes are determined using the liability method. Deferred tax assets and liabilities are recognized for the future tax consequences attributable to differences between the financial statement carrying amounts of assets and liabilities and their respective tax basis. Deferred tax assets and liabilities are measured using the enacted tax rates expected to apply to taxable income in the years in which those temporary differences are expected to be recovered or settled. The effect on deferred tax assets and liabilities of a change in tax rates is recognized in income in the period that includes that date of enactment. In addition, a valuation allowance is established to reduce any deferred tax asset for which it is determined that it is more likely than not that some portion of the deferred tax asset will not be realized.

The Company accounts for uncertainty in income taxes by applying a two-step method. First, it evaluates whether a tax position has met a more likely than not recognition threshold, and second, it measures that tax position to determine the amount of benefit, if any, to be recognized in the financial statements. The application of this method did not have a material effect on the Company's financial statements.

Loss per Share

The Company presents both basic and diluted loss per share ("LPS") on the face of the statements of operations. Basic LPS is computed by dividing net loss available to common shareholders by the weighted average number of shares outstanding during the year. Diluted LPS gives effect to all dilutive potential common shares outstanding during the period including convertible debt, stock options, and warrants, using the treasury stock method. Diluted LPS excludes all dilutive potential shares if their effect is anti-dilutive.

Mineral Properties

Acquisition costs (including option payments) and mineral property taxes are capitalized as mineral property costs. Mineral exploration costs are expensed as incurred until commercially mineable deposits are determined to exist within a particular property.

Option payments are considered acquisition costs provided that the Company has the intention of exercising the underlying option.

Property option agreements are exercisable entirely at the option of the optionee. Therefore, option payments (or recoveries) are recorded when payment is made (or received) and are not accrued.

Mineral properties are tested for impairment if facts or circumstances indicate that impairment exists. Examples of such facts and circumstances are as follows:

- the period for which the Company has the right to explore in the specific area has expired during the period or will expire in the near future, and is not expected to be renewed;
- substantive expenditure on further exploration for and evaluation of mineral resources in the specific area is neither budgeted nor planned;
- exploration for and evaluation of mineral resources in the specific area have not led to the discovery of commercially viable quantities of mineral resources and the entity has decided to discontinue such activities in the specific area; and
- sufficient data exist to indicate that, although a development in the specific area is likely to proceed, the carrying amount of the exploration and evaluation asset is unlikely to be recovered in full from successful development or by sale. The property should be valued at the lower of cost and net realizable value, where net realizable value is the estimated selling price less any cost to complete or sell the property.

After technical feasibility and commercial viability of extracting a mineral resource are demonstrable the capitalized balance, net of any impairment recognized, is then reclassified to either tangible or intangible mine development assets according to the nature of the asset.

Although the Company has taken steps that it considers adequate to verify title to mineral properties which it has an interest, these procedures do not guarantee the Company's title. Title to mineral properties in foreign jurisdictions is subject to uncertainty and consequently, such properties may be subject to prior undetected agreements or transfers and title may be affected by such instances.

Equipment

Equipment is recorded at cost and is being amortized over its estimated useful lives using the declining balance method at 30% per year.

Royalty Income

Royalty payments received from authorized contractors are recognized when the risks and rewards of ownership to delivered concentrate pass to the buyer and collection is reasonably assured.

Stock Options and Other Share-Based Compensation

For equity awards, such as stock options, total compensation cost is based on the grant date fair value and for liability awards, such as stock appreciation rights, total compensation cost is based on the settlement value. The Company recognizes stock-based compensation expense for all awards over the service period required to earn the award, which is the shorter of the vesting period or the time period an employee becomes eligible to retain the award at retirement, adjusted for the expected rate of forfeiture of the equity awards granted.

Recently Adopted Accounting Guidance

Recent accounting pronouncements issued by the Financial Accounting Standards Board or other authoritative standards groups with future effective dates are either not applicable or are not expected to be significant to the financial statements of the Company.

NOTE 3 - RELATED-PARTY TRANSACTIONS

The following amounts were due to related parties as at:

	Januar	y 31, 2019	January 31, 2018		
Due to a company owned by an officer (a)	\$	25	\$	699,882	
Due to a company controlled by directors (b)	Ψ	1,824	Ψ	371,303	
Due to a company controlled by a major shareholder (a)		-		85,906	
Due to a major shareholder (a)		-		39,707	
Total due to related parties	\$	1,849	\$	1,196,798	

(a) Amounts are unsecured, due on demand and bear no interest.

(b) Amounts are unsecured, due on demand, and prior to forgiveness of debt effected on July 31, 2018, bore interest at 10%. Subsequent to July 31, 2018, no interest is being accrued on the amounts owed to the company controlled by directors.

During the year ended January 31, 2019, the Company accrued \$7,061 (January 31, 2018 - \$14,614) in interest expense on trade accounts payable with related parties.

On July 31, 2018, debt owing by the Company to related parties of \$1,206,055 was forgiven. The gain on the extinguishment of debt was recorded in additional paid-in capital. The details of debt forgiveness are as follows:

	Jı	uly 31, 2018
Amounts due for services:		
Debt forgiven by the company owned by an officer	\$	721,947
Debt forgiven by the company controlled by directors		361,163
Debt forgiven by the company controlled by a major shareholder		85,374
Debt forgiven by the major shareholder		37,571
Total debt forgiven by related parties	\$	1,206,055

Transactions with Related Parties

During the years ended January 31, 2019 and 2018, the Company incurred the following expenses with related parties:

	Januar	y 31, 2019	January 31, 201		
Consulting fees paid or accrued to a company owned by the CFO	\$	30,000	\$	60,000	
Rent fees paid or accrued to a company controlled by a major shareholder	\$	5,184	\$	10,245	

Notes Payable Issued to Related Parties

	January 31, 2019		January 31,		
Notes payable to the Chief Executive Officer ("CEO") (c)	\$	502,448	\$	478,355	
Note payable to the Chief Financial Officer ("CFO") (c)	ψ	8,849	Ψ	13,724	
Note payable to a major shareholder (c)		-		569,064	
Note payable to a company controlled by directors (c)		102,243		157,232	
Total notes payable to related parties (d)	\$	613,540	\$	1,218,375	

The following amounts were due under the notes payable the Company issued to related parties:

(c) Amounts are unsecured and bear interest at 8%.

(d) As at January 31, 2019, the debt holders agreed to extend the repayment period until July 31, 2021; as such, the full amount due under the notes payable was reclassified to long-term notes payable.

During the year ended January 31, 2019, the Company accrued \$70,138 (January 31, 2018 - \$84,809) in interest expense on the notes payable to related parties.

During the year ended January 31, 2019, debt owing by the Company to related parties under the demand notes payable of \$773,789 was forgiven. The gain on the extinguishment of debt was recorded in additional paid-in capital. The details of forgiveness of the notes payable are as follows:

	July 31, 2018							
Amounts due for	Principal					Accru Principal Inter		
Accrued interest on note payable to the CEO	\$ -	\$ 127,674						
Accrued interest on note payable to the CFO	-	5,777						
Note payable including accrued interest to a major shareholder	456,369	128,666						
Accrued interest on note payable to the company controlled by directors	-	55,303						
Total notes payable and accrued interest forgiven by related parties	\$ 456,369	\$ 317,420						

NOTE 4 -FORGIVENESS OF DEBT

During the year ended January 31, 2019, the Company reached an agreement with its arms-length service providers who agreed to forgive portion of debt the Company owed to them as at July 31, 2018. As a result of these negotiations, the Company recognized \$162,723 as debt forgiveness, of which \$38,211 was associated with reversal of old debt which exceeded the statute of limitations.

NOTE 5 - UNPROVED MINERAL PROPERTIES

The following are the schedules of the Company's unproved mineral properties as at January 31, 2019 and 2018:

Mineral Claims at January 31, 2019	January 31, 2018		litions/ ments	 Effect of foreign roperty Taxes currency aid/ Accrued translation			uary 31, 2019
Farellon Project							
Farellon Alto 1-8 ⁽¹⁾	\$ 443,027	\$		\$ 10,635	\$	(42,394)	\$ 411,268
Quina	117,145		50,000	1,962		(10,588)	158,519
Exeter	92,741		25,000	1,837		(9,994)	109,584
	652,913		75,000	14,434		(62,976)	679,371
Perth Project	41,703		5,553	8,543		(4,621)	51,178
Total Costs	\$ 694,616	\$	80,553	\$ 22,977	\$	(67,597)	\$ 730,549

Mineral Claims at January 31, 2018	January 31, Additions/ 2017 Payments			Effect of foreign Property Taxes currency Paid/ Accrued translation			uary 31, 2018
Farellon Project							
Farellon Alto 1-8 ⁽¹⁾	\$ 412,782	\$		\$ 282	\$	29,963	\$ 443,027
Quina	80,315		25,000	3,790		8,040	117,145
Exeter	 57,165		25,000	3,549		7,027	92,741
	 550,262		50,000	7,621		45,030	652,913
Perth Project	 35,588			3,300		2,815	41,703
I chui I loject	 55,588			5,500		2,015	41,705
Total Costs	\$ 585,850	\$	50,000	\$ 10,921	\$	47,845	\$ 694,616

(1) During the year ended January 31, 2018, the small scale mining operations carried out by a third-party on the Farellon Alto 1-8 property (the "Farellon") were terminated, and as such the Company did not receive any royalty payments. In connection with the above, the Company had no obligation to make royalty payments to the original vendor of the Farellon.

Farellon Project, Quina Claim

On May 27, 2014, Polymet entered into a memorandum of understanding (the "MOU") with an unrelated party to acquire an option to earn a 100% interest in two mining claims contiguous to the Farellon Property. On December 15, 2014, the MOU was superseded by an option agreement to earn 100% interest in one of the mining claims included in the MOU, Quina 1-56 (the "Quina Claim").

In order to acquire the 100% interest in the Quina Claim, the Company was required to pay a total of \$150,000, which, at discretion of the Company, could be paid in a combination of shares of the Company and cash over four years, as detailed in the following schedule:

Date	Optic	on Payment	Shares Issued
Upon execution of the option agreement ("Execution date") (paid)	\$	25,000	500,000
12 months subsequent to the Execution date (paid)		25,000	833,333
24 months subsequent to the Execution date (paid)		25,000	357,143
36 months subsequent to the Execution date (pad)		25,000	357,143
48 months subsequent to the Execution date (paid)		50,000	n/a
Total	\$	150,000	2,047,619

The number of shares issued for each option payment was determined based on the average trading price of the Company's shares during a 30-day period prior to the payment. As of January 31, 2019, the Company holds 100% interest in Quina Claim.

The Company agreed to pay a 1.5% royalty from net smelter returns ("NSR") on the Quina Claim, which the Company can buy out for a one-time payment of \$1,500,000.

Farellon Project, Exeter Claim

On June 3, 2015, Polymet entered into an option agreement, made effective on June 15, 2015, with an unrelated party, to earn 100% interest in a mining exploration concession Exeter 1-54 (the "Exeter Claim").

In order to acquire 100% interest in the Exeter Claim, the Company is required to pay a total of \$150,000 as outlined in the following schedule:

	Opti	on Payment
Upon execution of the option agreement ("Execution date") (paid)	\$	25,000
On or before May 12, 2016 (paid)		25,000
On or before May 12, 2017 (paid)		25,000
On or before May 12, 2018 (paid)		25,000
On or before May 12, 2019 (paid subsequent to January 31, 2019, Note 8)		50,000
Total	\$	150,000

All of the above payments shall be made only if the Company wishes to keep the option agreement in force and finally to exercise the option to purchase.

In addition to the option payments, the Company agreed to pay a 1.5% NSR royalty on the Exeter Claim, which the Company may buy out for a one-time payment of \$750,000 any time after acquiring 100% of the Exeter Claim. Should the Company choose to mine the Exeter Claim prior to acquiring the option, the Company will be obligated to pay a minimum monthly royalty of \$2,500 up to 5,000 tonnes, and a further \$0.25 for every additional tonne mined.

NOTE 6- COMMON STOCK

On April 20, 2018, the Company issued 2,500,000 units of the Company's common stock at a price of \$0.075 per unit for total proceeds of \$187,500. Each unit consisted of one common share of the Company and one share purchase warrant entitling a holder to purchase one additional common share for a period of two years after closing at an exercise price of \$0.1875 per share. The Company may accelerate the expiration date of the warrants if the daily volume weighted average share price of the Company's common shares equals to or is greater than CAD\$0.30 as posted on Canadian Securities Exchange, or USD\$0.225 as posted on OTC Link alternative trading system (or such other stock exchange as the Company's common shares are then trading on) for ten consecutive trading days.

On December 9, 2017, the Company issued 357,143 shares of its common stock with a fair value of \$25,000 as consideration for the fourth option payment to acquire an interest in the Quina Claim (Note 5).

Warrants

At January 31, 2019, the Company had 2,500,000 warrants (January 31, 2018: nil) issued and exercisable. Each warrant entitles its holder to purchase one common share for a period of two years expiring on April 20, 2020, at an exercise price of \$0.1875 per share, subject to acceleration clause as described above.

NOTE 7 - INCOME TAXES

The provision for income taxes differs from the amount that would have resulted in applying the combined federal statutory tax rate as follows:

	January 31,	2019	Janua	ary 31, 2018
Net loss	\$ (134	,062)	\$	(293,837)
Statutory income tax rate		21%		21%
Expected in tax recovery at statutory income tax rates	(28	,100)		(62,000)
Permanent differences and other				
Difference in foreign tax rates, foreign exchange, other	(12	,000)		(8,000)
Change in tax rate				162,000
Other	(18	,900)		
Adjustment to prior year provisions versus statutory tax returns	1	8,000		330,000
Change in valuation allowance	4	1,000		(422,000)
Income tax recovery	\$		\$	

Temporary differences that give rise to the following deferred tax assets and liabilities at are:

	January 31, 2019	January 31, 2018
Deferred tax assets (liabilities)		
Federal loss carry forwards	\$ 715,000	\$ 715,000
Foreign loss carry forwards	925,000	877,000
Mineral properties	24,000	31,000
	1,664,000	1,623,000
Valuation allowance	(1,664,000)	(1,623,00)
	\$ 	\$

The Company has approximately \$3,402,738 of United States federal net operating loss carry forwards that may be offset against future taxable income. These losses may be carried forward indefinitely.

The Company also has approximately \$3,425,123 of Chilean tax losses. The Chilean tax losses can be carried forward indefinitely.

NOTE 8 - SUBSEQUENT EVENTS

Subsequent to January 31, 2019, the Company entered into a number of loan agreements with Ms. Jeffs, the Company's CEO and President, for \$34,618 (CAD\$44,200) and \$50,835. The loans are unsecured, due on or after July 31, 2021, with interest payable at a rate of 8% per annum (Note 3).

On May 13, 2019, the Company made its 5th and the final payment to acquire Exeter Claim, which is included in the Farellon Project (Note 5).

F-13

ITEM 9: CHANGES IN AND DISAGREEMENTS WITH ACCOUNTANTS ON ACCOUNTING AND FINANCIAL DISCLOSURE

Not applicable.

ITEM 9A: CONTROLS AND PROCEDURES

Report on Controls and Procedures

We carried out an evaluation, under the supervision and with the participation of our management, including our Chief Executive Officer and our Chief Financial Officer, of the effectiveness of our disclosure controls and procedures (as defined in Rules 13a-15(e) and 15d-15(e) under the Securities Exchange Act of 1934 ("Exchange Act")) as of January 31, 2019. Disclosure controls and procedures are designed to ensure that information required to be disclosed in reports filed or submitted under the Exchange Act is recorded, processed, summarized, and reported within the time periods specified in the SEC rules and forms and that such information is accumulated and communicated to management, including our Chief Executive Officer and our Chief Financial Officer, to allow timely decisions regarding required disclosures.

Based on that evaluation, our Chief Executive Officer and our Chief Financial Officer concluded that, due to the limited segregation of duties, our disclosure controls and procedures are not effective to ensure that information required to be disclosed by us in the reports that we file or submit under the Securities Exchange Act of 1934 is recorded, processed, summarized and reported within the time periods specified in the Securities and Exchange Commission's rules and forms.

Management's Report on Internal Controls over Financial Reporting

Our Chief Executive Officer and our Chief Financial Officer are responsible for establishing and maintaining internal control over financial reporting. Internal control over financial reporting is defined in Rule 13a-15(f) and 15d-15(f) promulgated under the Securities Exchange Act of 1934 as a process designed by, or under the supervision of, our principal executive and principal financial officers and effected by our board of directors, management and other personnel, to provide reasonable assurance regarding the reliability of financial reporting and the preparation of financial statements for external purposes in accordance with generally accepted accounting principles and includes those policies and procedures that:

- pertain to the maintenance of records that in reasonable detail accurately and fairly reflect the transactions and dispositions of our assets;
- provide reasonable assurance that transactions are recorded as necessary to permit preparation of financial statements in accordance with generally accepted accounting principles, and that our receipts and expenditures are being made only in accordance with authorizations of management and our directors; and
- provide reasonable assurance regarding prevention or timely detection of unauthorized acquisition, use or disposition of our assets that could have a material effect on the financial statements.

Because of its inherent limitations, our internal control over financial reporting may not prevent or detect misstatements. Therefore, even those systems determined to be effective can provide only reasonable assurance with respect to financial statement preparation and presentation. Projections of any evaluation of effectiveness to future periods are subject to the risk that controls may become inadequate because of changes in conditions, or that the degree of compliance with the policies or procedures may deteriorate.

Our Chief Executive Officer and our Chief Financial Officer assessed the effectiveness of our internal control over financial reporting as of January 31, 2019. In making this assessment, management used the criteria set forth by the Committee of Sponsoring Organizations of the Treadway Commission (COSO) in Internal Control-Integrated Framework

Based on our assessment, our Chief Executive Officer and our Chief Financial Officer determined that, as of January 31, 2019, our internal control over financial reporting was not effective due to limited segregation of duties.

Changes in Internal Control over Financial Reporting

There have been no changes in our internal control over financial reporting (as such term is defined in Rules 13a-15(f) and 15d-15 (f) under the Exchange Act) during the fourth quarter of the last fiscal year that have materially affected, or are reasonably likely to materially affect, our internal control over financial reporting.

ITEM 9B: OTHER INFORMATION

Not applicable.

ITEM 10: DIRECTORS, EXECUTIVE OFFICERS AND CORPORATE GOVERNANCE

Table 19 contains certain information regarding our directors and executive officers. There is a family relationship between Caitlin Jeffs and Michael Thompson. Directors serve until their successors are duly elected and qualified.

Table 19: Directors and officers

Name	Age	Position		
Caitlin Jeffs	43	Director, Chief Executive Officer, President and Secretary		
Michael Thompson	49	Director and Vice President of Exploration		
Joao (John) da Costa	54	Director, Chief Financial Officer and Treasurer		
Jeffrey Cocks	56	Director		
Cody McFarlane	32	Director		

Caitlin Jeffs, P. Geo. Ms. Jeffs has been our director since October 2007 and our President, Chief Executive Officer and Secretary since April 21, 2008. She has more than ten years of experience as an exploration geologist. Ms. Jeffs graduated from the University of British Columbia in 2002 with an honors bachelor of science in geology. She is a professional geologist on the register of the Association of Professional Geoscientists of Ontario. She worked for Placer Dome (CLA) Ltd. in Canada from February 2003 until May 2006 where she worked as both a project geologist managing drill programs for the exploration department at Placer Dome's Musselwhite Mine in Northwestern Ontario and then as part of the generative team evaluating potential projects in Northwestern Ontario. Placer Dome (since acquired by Barrick Gold Corp. and Gold Corp.) was a major mining company with operations in North America, Australia, Africa and South America. None of these companies is related to Red Metal. Ms. Jeffs was a self-employed consulting geologist from May 2006 to April 2007. She is one of the founders and the general manager of Fladgate Exploration Consulting Corporation, a firm of consulting geologists in Ontario, Canada, which provides its services to Red Metal. Since July 2012, Ms. Jeffs has been a director of Kesselrun Resources Ltd., a resource exploration company listed on the TSX Venture Exchange and focused on gold exploration in Ontario, Canada. She was a director of Trilogy Metals Inc., a resource exploration company listed on the TSX Venture Exchange and focused on gold exploration in Ontario, Canada. She was a director of Trilogy Metals Inc., a resource exploration company listed on the TSX Venture Exchange and focused on gold exploration in Ontario, Canada. She was a director of Trilogy Metals Inc., a resource exploration company listed on the TSX Venture Exchange and focused on gold exploration in Ontario, Canada. She was a director of Trilogy Metals Inc., a resource exploration company listed on the TSX Ventur

Michael Thompson, P. Geo. Mr. Thompson has been our director since October 2007 and our Vice President of Exploration since April 2008. He has more than 14 years of experience as an exploration geologist. Mr. Thompson graduated from the University of Toronto in 1997 with an honors bachelor of science in geology. He is a professional geologist on the register of the Association of Professional Geoscientists of Ontario. He worked in Canada for Teck Resources Ltd. from 1999 until 2002 as a project geologist managing exploration projects in Northwestern Ontario. From January 2003 until May 2006 he worked for Placer Dome (CLA) Ltd. as both a project geologist managing drill programs for the exploration department at Placer Dome's Musselwhite Mine in Northwestern Ontario and then as part of the generative team evaluating potential projects in Northwestern Ontario. Teck Resources and Placer Dome (since acquired by Barrick Gold Corp. and Gold Corp.) are major mining companies with operations in North America, Australia, Africa and South America. None of these former employers is related to Red Metal. Mr. Thompson was a self-employed consulting geologist from May 2006 to April 2007. He is one of the founders and the president of Fladgate Exploration Consulting Corporation, a firm of consulting geologists in Ontario, Canada, which provides its services to Red Metal. Since July 2012 Mr. Thompson has been President, CEO and a director of Kesselrun Resources Ltd., a resource exploration company listed on the TSX Venture Exchange and focused on gold exploration in Ontario, Canada. Since October 2011 Mr. Thompson has been a director of Fairmont Resources Inc., a resource exploration company listed on the TSX Venture Exchange. He lives with Caitlin Jeffs as a family.

We believe that the extensive education and experience that Ms. Jeffs and Mr. Thompson have as geologists make them uniquely qualified to serve as directors of our Company. Their knowledge of mining and geology provides them with the tools necessary to set goals for our business and to determine how those goals can be achieved.

Joao (John) da Costa. Mr. da Costa has been our director since May 2012 and our Chief Financial Officer and Treasurer since May 13, 2008. Mr. da Costa has more than twenty years of experience providing bookkeeping and accounting services for both private and public companies and is the founder and president of Da Costa Management Corp., a company that has provided management and accounting services to public and private companies since August 2003. Red Metal is a client of Da Costa Management Corp. Currently, Mr. da Costa is a director, Chief Financial Officer, Secretary and Treasurer of Triton Emission Solutions Inc., a publicly traded U.S. company, engaged in marketing of emission abatement technologies to marine industry. Mr. da Costa is also a director, Chief Financial Officer and Secretary of Kesselrun Resources Ltd., a Canadian reporting company listed on the TSX Venture Exchange.

Jeffrey Cocks. Mr. Cocks has over 25 years of experience in consulting, sales, marketing, product development and branding, as well as corporate compliance including overseeing his company's accounting, compliance and finance departments and as a director of several public companies in both the United States and Canada. From August 1996 to the present, Mr. Cocks has served as the Chairman and Chief Executive Officer of West Isle Ventures, Ltd., a Canadian company that provides consulting services to start-ups and other companies. Mr. Cocks also serves on the board of directors and audit committees of Smooth Rock Ventures Corp, Lithium Energi Exploration Inc., and Edison Cobalt Corp. all of which are traded on the Toronto Stock Exchange. Since February 28, 2014, Mr. Cocks is the Chairman, CEO, and CFO of Nevada Canyon Gold Corp., an SEC reporting issuer. Mr. Cocks has a degree from Simon Frasier University in its securities program.

Cody McFarlane. Mr. McFarlane is the General Manager with the Latin American division of Harris Gómez Group, an international and multidisciplinary firm specializing in cross border transactions between Australia and Latin America. Mr. McFarlane brings with him an extensive knowledge of international acquisitions and expansions of various businesses into Chile, Peru, Bolivia, Colombia, Ecuador, Argentina, Brazil, Panama and Mexico, as well as expertise of working with international trade organizations (UK Trade, Canadian Embassy, etc.) whom he assisted in identifying opportunities in several Chilean key sectors such as mining, energy and infrastructure. Mr. McFarlane has earned his Diploma in Business Management from Grant MacEwan University, Edmonton, Canada, and his Bachelor of Commerce in Managerial Finance form the University of Lethbridge, Canada.

Involvement in Certain Legal Proceedings

During the past ten years, none of Red Metal's directors or officers has been:

- a person against whom a bankruptcy petition was filed;
- a general partner or executive officer of any partnership, corporation or business association against which any bankruptcy petition was filed, either at the time of the bankruptcy or two years prior to that time;
- convicted in a criminal proceeding or named subject to a pending criminal proceeding (excluding traffic violations and other minor offenses);
- subject to any order, judgment or decree, not subsequently reversed, suspended or vacated, of any court of competent jurisdiction, permanently or temporarily enjoining, barring, suspending or otherwise limiting his involvement in any type of business, securities or commodities trading or banking activities;
- subject to any order, judgment or decree, not subsequently reversed, suspended or vacated, of (1) any court of competent jurisdiction, permanently or temporarily enjoining him or otherwise limiting him from acting, or (2) any Federal or State authority barring, suspending or otherwise limiting for more than 60 days his right to act, as a futures commission merchant, introducing broker, commodity trading advisor, commodity pool operator, floor broker, leverage transaction merchant, any other person regulated by the Commodity Futures Trading Commission, or an associated person of any of the foregoing, or as an investment adviser, underwriter, broker or dealer in securities, or as an affiliated person, director or employee of any investment company, bank, savings and loan association or insurance company, or engaging in or continuing any conduct or practice in connection with such activity, or to be associated with persons engaged in any such activity;

- found by a court of competent jurisdiction in a civil action or by the SEC to have violated any Federal or State securities law, and the judgment in such civil action or finding by the SEC has not been subsequently reversed, suspended, or vacated;
- found by a court of competent jurisdiction in a civil action or by the Commodity Futures Trading Commission to have
 violated any Federal commodities law, and the judgment in such civil action or finding by the Commodity Futures
 Trading Commission has not been subsequently reversed, suspended or vacated;
- the subject of, or a party to, any Federal or State judicial or administrative order, judgment, decree, or finding, not subsequently reversed, suspended or vacated, relating to an alleged violation of:
 - any Federal or State securities or commodities law or regulation, or
 - any law or regulation respecting financial institutions or insurance companies including, but not limited to, a temporary or permanent injunction, order of disgorgement or restitution, civil money penalty or temporary or permanent cease-and-desist order, or removal or prohibition order, or
 - any law or regulation prohibiting mail or wire fraud or fraud in connection with any business entity; or
- the subject of, or a party to, any sanction or order, not subsequently reversed, suspended or vacated, of any self-regulatory organization (as defined in Section 3(a)(26) of the Exchange Act), any registered entity (as defined in Section 1(a)(29) of the Commodity Exchange Act), or any equivalent exchange, association, entity or organization that has disciplinary authority over its members or persons associated with a member.

Directors' Compensation

Director's compensation is described in the *Executive Compensation* section.

Section 16(a) Beneficial Ownership Reporting Compliance

Section 16(a) of the Exchange Act requires our executive officers and directors, and persons who beneficially own more than 10% of our equity securities (collectively, the "Reporting Persons"), to file reports of ownership and changes in ownership with the SEC. Under the SEC regulations, Reporting Persons are required to provide us with copies of all forms that they file pursuant to Section 16(a). To our knowledge, based solely upon review of the copies of such reports received or written representations from the reporting persons, we believe that during the period covered by this Annual Report, our directors, executive officers and persons who own more than 10% of our common stock complied with all Section 16(a) filing requirements.

Code of Ethics

We have adopted a code of ethics that applies to our principal executive officer, principal financial officer, principal accounting officer or controller, or persons performing similar functions. Our code of ethics will be provided to any person without charge, upon request. Requests should be in writing and addressed to Caitlin Jeffs, c/o Red Metal Resources Ltd., 278 Bay Street, Suite 102, Thunder Bay, ON P7B 1R8.

Corporate Governance

Our board of directors does not have an audit committee, a compensation committee or a nominating committee. We believe this is appropriate given the small size of our Company and the stage of our development.

We have not adopted any procedures by which our security holders may recommend nominees to our board of directors and that has not changed during the last fiscal year.

John da Costa, our Chief Financial Officer and a member of our Board of Directors, qualifies as an "audit committee financial expert", as defined by Item 407 of Regulation S-K promulgated under the Securities Act of 1933 and the Securities Exchange Act of 1934. We believe that Mr. da Costa's experience in preparing, analyzing and evaluating financial statements, as well as his knowledge of public company reporting, will provide us with the guidance we need until we are able to expand our board to include independent directors who have the knowledge and experience to serve on an audit committee.

ITEM 11: EXECUTIVE COMPENSATION

The following table summarizes all compensation received by our Executive Officers for the past two fiscal years:

	Year	Salary (\$)	Bonus (\$)	Stock Awards (\$)	Option Awards (\$)	Non-Equity Incentive Plan Compensation (\$)	Non-Qualified Deferred Compensation Earnings (\$)	All Other Compensation (\$)	Total (\$)
Caitlin Jeffs Chief Executive Officer, President and Secretary	2019 2018	nil nil	nil nil	nil nil	nil nil	nil nil	nil nil	7,061 ⁽¹⁾ 14,614 ⁽¹⁾	7,061 14,614
Michael Thompson Vice President of Exploration	2019 2018	nil nil	nil nil	nil nil	nil nil	nil nil	nil nil	7,061 ⁽¹⁾ 14,614 ⁽¹⁾	7,061 14,614
Joao (John) da Costa Chief Financial Officer and Treasurer	2019 2018	nil nil	nil nil	nil nil	nil nil	nil nil	nil nil	$30,000^{(2)}$ $60,000^{(2)}$	30,000 60,000

Table 20: Summary Compensation Table

(1) Represents interest we accrued on amounts due to Fladgate Exploration Consulting Corporation, of which Caitlin Jeffs and Michael Thompson are directors.

(2) Represents amounts we accrued to Da Costa Management Corp., of which John da Costa is the principal, for accounting, administrative and management services.

Equity Awards

On September 2, 2011, we adopted Red Metal Resources 2011 Equity Incentive Plan. The purpose of the Plan is to benefit the Company by enabling us to attract, retain and motivate officers, directors, employees and consultants by providing them with the opportunity, through grants of options to purchase our common stock, to acquire an increased proprietary interest in the Company.

As of the dated of the filing of this Annual Report on Form 10-K, we did not have options granted and outstanding under the Red Metal Resources 2011 Equity Incentive Plan.

We have no plans that provide for the payment of retirement benefits, or benefits that will be paid primarily following retirement, including but not limited to tax-qualified defined benefit plans, supplemental executive retirement plans, tax-qualified defined contribution plans and nonqualified defined contribution plans.

We have no contracts, agreements, plans or arrangements, written or unwritten, that provide for payment to a Named Executive Officer at, following, or in connection with the resignation, retirement or other termination of a Named Executive Officer, or a change in control of our Company or a change in the Named Executive Officer's responsibilities following a change in control. We have no employment agreements with our Named Executive Officers.

In the past we have not paid compensation to our Named Executive Officers, although we have paid and continue to pay or accrue fees to entities controlled by our Named Executive Officers for services rendered to us. See Item 13, "Certain Relationships and Related Transactions, and Director Independence". In the past we have granted options to purchase our common stock to our Named Executive Officers as compensation for the services they render to us in our day-to-day operations. Grants of options allow us to conserve cash at the same time as they increase the proprietary interest of our Named Executive Officers and the services with those of our shareholders. In the future, we may pay cash compensation to our Named Executive Officers and we may pay bonuses of cash or securities as a way of rewarding exceptional performance. We did not pay bonuses during the fiscal year ended January 31, 2019.

We do not have a compensation committee; instead the entire board of directors participates in deliberations concerning executive officer compensation.

Director Compensation

Other than the compensation set out in the table above, we have not paid compensation to our directors.

ITEM 12: SECURITY OWNERSHIP OF CERTAIN BENEFICIAL OWNERS AND MANAGEMENT

Table 21 presents, as of May 14, 2019, information regarding the beneficial ownership of our common stock with respect to each of our executive officers, each of our directors, each person known by us to own beneficially more than 5% of the common stock, and all of our directors and executive officers as a group. Beneficial ownership is determined under the rules of the Securities and Exchange Commission and generally includes voting or investment power over securities. Each individual or entity named has sole investment and voting power with respect to the shares of common stock indicated as beneficially owned by them, subject to community property laws, where applicable, except where otherwise noted. As of May 14, 2019, there were 37,504,588 shares of our common stock issued and outstanding.

		Number of shares	Percentage of
Class of security		beneficially owned	common stock
ê	ship of Management		
Common stock	Caitlin Jeffs		
	1158 Russell Street, Unit D,		
	Thunder Bay, ON P7B 5N2	1,691,909	4.51%
Common stock	Michael Thompson		
	1158 Russell Street, Unit D,		
	Thunder Bay, ON P7B 5N2	86,191	0.23%
Common stock	Fladgate Exploration Consulting Corp. ^(a)		
	1158 Russell Street, Unit D,		
	Thunder Bay, ON P7B 5N2	330,087	0.88%
Common stock	Joao (John) da Costa		
	789 West Pender Street, Unit 810		
	Vancouver, BC V6C 1H2	743,691	1.98%
Common stock	Jeffrey Cocks		
	2543 Nuttal Drive		
	Nanoose Bay, BC V9P 9B4	Nil	Nil
Common stock	Cody McFarlane		
	Punta Nogales 1324		
	House 19		
	Santiago, Chile	Nil	Nil
	All officers and directors as a group	2,851,878	7.60%
Security Owner	ship of Certain Beneficial Owners (more than 5%)		
Common stock	Diane Bjola ^(b)		
	85 Norquay Rd.		
	Victoria, BC V9B 1V1	5,000,000	12.50%
Common stock	Richard N. Jeffs		
	11750 Fairtide Road		
	Ladysmith, BC V9G 1K5	5,326,406	20.57%
Common stock	Robert Andjelic		
	PO Box 69		
	Millarville, AB T0L 1K0	2,500,000	6.67%
(a) Fl	ladgate Exploration Consulting Corporation is control	lled by Caitlin Jeffs and Mich	ael Thompson.

Table 21: Security ownership

(b) 5,000,000 shares listed as being beneficially held by Mrs. Bjola include warrants to purchase up to 2,500,000 shares of our common stock at an exercise price of \$0.1875 per share, subject to acceleration right as more fully described in the Recent Issuances of Unregistered Securities section under Item 5 of this Annual Report.

ITEM 13: CERTAIN RELATIONSHIPS AND RELATED TRANSACTIONS, AND DIRECTOR INDEPENDENCE

Director Independence

Using the definition of "independent" in Rule 5605 of the Rules of The Nasdaq Stock Market, we have determined that Mr. Cocks and Mr. McFarlane are independent directors.

Transactions with Related Persons

Since February 1, 2017, the directors, executive officers, or holders of more than 5% of our common stock, or members of their immediate families, as described below, have completed transactions with us in which they had direct or indirect material interests that exceeded the lesser of \$120,000 or 1% of the average of our total assets at year end for the last two completed fiscal years.

Loans from Richard N. Jeffs

During the year ended January 31, 2018, we borrowed from Richard N. Jeffs, our major shareholder, \$30,000 and \$19,580 (CAD\$26,000). We did not borrow any funds from Mr. Jeffs during the year ended January 31, 2019. On July 31, 2018, Mr. Jeffs agreed to forgive a total of \$622,607 we owed to him as at July 31, 2018. The debt comprised of \$456,369 in principal and \$128,666 in interest accrued on the notes payable we issued to Mr. Jeffs and \$37,571 for services Mr. Jeffs provided to our Subsidiary, Minera Polymet. As of January 31, 2019, we had no indebtedness with Mr. Jeffs. We did not have any transactions with Mr. Jeffs subsequent to January 31, 2019, and up to the date of this Annual Report on Form 10-K.

Loans from Caitlin L. Jeffs

During the year ended January 31, 2019, we borrowed from Caitlin L. Jeffs, our Chief Executive Officer, Secretary and a member of our Board of Directors \$52,045 and \$90,097 (CAD\$117,036). During the year ended January 31, 2018, we borrowed from Ms. Jeffs \$5,740 and \$106,656 (CAD\$138,505). The loans are subject to 8% interest compounded monthly, are unsecured and due on demand. On July 31, 2018, Ms. Jeffs agreed to forgive a total of \$127,675 in interest accrued on the notes payable we issued to Ms. Jeffs as at July 31, 2018. In addition, Ms. Jeffs agreed to extend the repayment period of the principal outstanding under all notes payable we issued to her to July 31, 2021; all other terms of the notes payable remained substantially unchanged. As of January 31, 2019, we were indebted to Ms. Jeffs in the amount of \$502,448 (2018 - \$478,355), consisting of the full principal of all advances made by Ms. Jeffs to that date plus accrued interest of \$17,425 (2018 - \$113,983). Subsequent to January 31, 2019, Ms. Jeffs advanced us a further \$34,618 (CAD\$44,200) and \$50,835 for working capital.

Loans from John da Costa

At January 31, 2019, we were indebted to Joao (John) da Costa, our Chief Financial Officer, Treasurer and a member of our Board of Directors, in the amount of \$8,849 (2018 - \$13,724), consisting of the full principal of the loan we received from Mr. da Costa plus accrued interest of \$349 (2018 - \$5,224). We did not borrow any additional funds from Mr. da Costa during the year ended January 31, 2018. On July 31, 2018, Mr. da Costa agreed to forgive \$5,777 in interest accrued on the note payable we issued to Mr. da Costa as at July 31, 2018. In addition, Mr. da Costa agreed to extend the repayment period of the principal outstanding under the note payable we issued to him to July 31, 2021; all other terms of the note payable remained substantially unchanged.

Transactions with Da Costa Management Corp.

We pay Da Costa Management Corp. for administrative and accounting services. Joao (John) da Costa, our Chief Financial Officer, Treasurer and a member of our Board of Directors is the principal of Da Costa Management Corp. During the year ended January 31, 2019, we accrued \$30,000 (2018 - \$60,000) to Da Costa Management for services provided by them. This amount has been included in the Summary Compensation Table included under Item 11 of this Annual Report on Form 10-K. On July 31, 2018, Da Costa Management Corp. agreed to forgive a total of \$721,947 we owed to them for services provided up to and including July 31, 2018. As of January 31, 2019, we were indebted to Da Costa Management Corp. in the amount of \$25 for reimbursable expenses (2018 - \$699,882).

Transactions with Fladgate Exploration Consulting Corporation

We pay Fladgate Exploration Consulting Corporation ("Fladgate") for mineral exploration and corporate communication services. Caitlin Jeffs, our Chief Executive Officer, Secretary and a member of our Board of Directors, and Michael Thompson, our Vice President of Exploration and a member of our Board of Directors are the principals of Fladgate, each owning 33% of the interest in the entity. During the years ended January 31, 2019 and 2018, we did not have any transaction with Fladgate, except for \$7,061 (2018 - \$14,614) in interest we accrued on unpaid invoices, and \$9,937 (2018 - \$11,481) in interest we accrued on the notes payable we issued to Fladgate. These amounts have been included in the Summary Compensation Table under Item 11 of this Annual Report on Form 10-K. On July 31, 2018, Fladgate agreed to forgive a total of \$416,466 we owed to them as at July 31, 2018. The debt comprised of \$55,302 in interest accrued on the notes payable we issued to Fladgate agreed to extend the repayment period of the principal outstanding under the notes payable we issued to them to July 31, 2021; all other terms of the notes payable remained substantially unchanged. As of January 31, 2019, we were indebted to Fladgate in the amount of \$104,067 for unpaid fees (2018 - \$371,303).

Transactions with Minera Farellon Limitada

We were paying Minera Farellon Limitada for rental of our Chilean office used by our Subsidiary, Minera Polymet SpA. Richard N. Jeffs, our major shareholders is the principal of Minera Farellon Limitada, owning 50% of the entity. On July 31, 2018, Minera Farellon agreed to forgive a total of \$85,374 we owed to them as at July 31, 2018, for rental fees, and advances the Company received from Minera Farellon up to July 31, 2018, and agreed to provide the office free of charge until such time that the Company is in position to pay the rent fees. During the year ended January 31, 2019, we accrued \$5,184 (2018 - \$10,245) in office rental fees. As of January 31, 2019, we had no indebtedness with Minera Farellon. We did not have any transactions with Minera Farellon subsequent to January 31, 2019, and up to the date of this Annual Report on Form 10-K.

ITEM 14: PRINCIPAL ACCOUNTING FEES AND SERVICES

Audit Fees and Related Fees

The aggregate fees billed and accrued for each of the last two fiscal years for professional services rendered by our principal accountant for the audit of our annual consolidated financial statements and for the review of our financial statements or for services that are normally provided by the accountant in connection with statutory and regulatory filings or engagements for those fiscal years were:

2019 - \$15,933 - Dale Matheson Carr-Hilton Labonte LLP 2018 - \$19,588 - Dale Matheson Carr-Hilton Labonte LLP

Audit-Related Fees

The aggregate fees billed in each of the last two fiscal years for assurance and related services by the principal accountants that are reasonably related to the performance of the audit or review of our financial statements and are not reported in the preceding paragraph:

2019 - \$0 - Dale Matheson Carr-Hilton Labonte LLP 2018 - \$0 - Dale Matheson Carr-Hilton Labonte LLP

Tax Fees

The aggregate fees billed in each of the last two fiscal years for professional services rendered by the principal accountant for tax compliance, tax advice, and tax planning was:

2019 - \$380 - Dale Matheson Carr-Hilton Labonte LLP 2018 - \$810 - Dale Matheson Carr-Hilton Labonte LLP

All Other Fees

The aggregate fees billed in each of the last two fiscal years for the products and services provided by the principal accountant, other than the services reported in paragraphs (1), (2) and (3) was:

2019 - \$0 - Dale Matheson Carr-Hilton Labonte LLP 2018 - \$0 - Dale Matheson Carr-Hilton Labonte LLP

We do not have an audit committee. Our board of directors pre-approves all audit and permissible non-audit services provided by the independent auditors. These services may include audit services, audit-related services, tax services and other services.

ITEM 15: EXHIBITS

See the index to financial statements on page 41.

The following table sets out the exhibits either filed herewith or incorporated by reference.

Exhibit Description

<u>3.1</u>	Articles of Incorporation ⁽¹⁾
<u>3.2</u>	By-laws ⁽¹⁾
10.1	Red Metal Resources Ltd. 2011 Equity Incentive Plan ⁽²⁾
10.2	Memorandum (Minutes) of Understanding between Geoactiva Spa and Minera Polymet Limitada ⁽³⁾
10.3	Extension of Memorandum of Understanding between Geoactiva Spa and Minera Polymet Limitada ⁽⁴⁾
10.4	Unilateral Purchase Option Contract for Mining Properties: Minera Polymet Limitada to Geoactiva SpA, dated April 30, 2013 (English translation of text) ⁽⁵⁾
10.5	Memorandum of Understanding between Minera Polymet Limitada and David Marcus Mitchel ⁽⁶⁾
10.6	Irrevocable Purchase Option Contract for Mining Property Quina 1-56, English translation ⁽⁷⁾
10.7	Irrevocable Purchase Option Contract for Mining Property Exeter 1-54 in Spanish ⁽⁸⁾
10.8	Irrevocable Purchase Option Contract for Mining Property Exeter 1-54, English translation ⁽⁸⁾
10.9	Amendment to the Contract of Purchase and Sale of Mine Holdings dated for reference May 9, 2008, between Minera
	Polymet Limitada and Compañía Minera Romelio Alday Limitada, dated December 9, 2013; English translation. ⁽⁹⁾
10.10	Amendment to the Contract of Purchase and Sale of Mine Holdings dated for reference May 9, 2008, between Minera
	Polymet Limitada and Compañía Minera Romelio Alday Limitada dated December 9, 2013 in Spanish. ⁽⁹⁾
10.11	Letter of Intent between Red Metal Resources Ltd. And Power Americas Minerals Corp. dated for reference February
	28, 2017 ⁽⁹⁾
<u>21.1</u> <u>31.1</u>	List of significant subsidiaries of Red Metal Resources Ltd.
<u>31.1</u>	Certification pursuant to Rule 13a-14(a) and 15d-14(a)
31.2	Certification pursuant to Rule 13a-14(a) and 15d-14(a)
32.1	Certification pursuant to Section 1350 of Title 18 of the United States Code
101	The following financial statements formatted in Extensive Business Reporting Language (XBRL):
	(i) Consolidated Balance Sheets;
	(ii) Consolidated Statements of Operations;
	(iii) Consolidated Statement of Stockholders' Deficit;
	(iv) Consolidated Statements of Cash Flows; and
	(v) Notes to the Interim Consolidated Financial Statements.

¹ Incorporated by reference from the registrant's report on Form SB-2 filed with the Securities and Exchange Commission on May 22, 2006 as file number 333-134-363

² Incorporated by reference from the registrant's registration statement on Form S-8 filed with the Securities and Exchange Commission on September 23, 2011.

³Incorporated by reference from the registrant's Current Report on Form 8-K filed with the Securities and Exchange Commission on February 14, 2013.

⁴Incorporated by reference from the registrant's Current Report on Form 8-K filed with the Securities and Exchange Commission on April 12, 2013.

⁵Incorporated by reference from the registrant's Current Report on Form 8-K filed with the Securities and Exchange Commission on May 6, 2013.

⁶ Incorporated by reference from the registrant's Current Report on Form 8-K, filed with the Securities and Exchange Commission on June 4, 2014.

⁷ Incorporated by reference from the registrant's Current Report on Form 8-K filed with the Securities and Exchange Commission on December 19, 2014

⁸ Incorporated by reference from the registrant's Current Report on Form 8-K filed with the Securities and Exchange Commission on June 18, 2015.

⁹ Incorporated by reference from the registrant's Annual Report on Form 10-K filed with the Securities and Exchange Commission on May 2, 2016.

45

SIGNATURES

In accordance with Section 13 or 15(d) of the Exchange Act, the registrant caused this report to be signed on its behalf by the undersigned, thereunto duly authorized.

Dated: May 16, 2019

RED METAL RESOURCES LTD.

By: <u>/s/ Caitlin Jeffs</u> Caitlin Jeffs, Chief Executive Officer

By: <u>/s/ Joao (John) da Costa</u> Joao (John) da Costa, Chief Financial Officer

Pursuant to the requirements of the Securities Exchange Act of 1934, this report has been signed below by the following persons on behalf of the Registrant and in the capacities and on the dates indicated

Signature	Title	Date
<u>/s/ Caitlin Jeffs</u> Caitlin Jeffs	Chief Executive Officer, (Principal Executive Officer) President, Secretary and Member of the Board of Directors	May 16, 2019
<u>/s/ Joao (John) da Costa</u> Joao (John) da Costa	Chief Financial Officer and director (Principal Financial and Accounting Officer) and Member of the Board of Directors	May 16, 2019
<u>/s/ Michael Thompson</u> Michael Thompson	Vice President of Exploration and Member of the Board of Directors	May 16, 2019
<u>/s/ Jeffrey Cocks</u> Jeffrey Cocks	Member of the Board of Directors	May 16, 2019
<u>/s/ Cody McFarlane</u> Cody McFarlane	Member of the Board of Directors	May 16, 2019

LIST OF SIGNIFICANT SUBSIDIARIES, EXHIBIT 21

<u>Subsidiary Name</u> Minera Polymet SpA. State of Incorporation Chile