UNITED STATES SECURITIES AND EXCHANGE COMMISSION Washington, D.C. 20549

FORM 10-K

(Mark One)

X

ANNUAL REPORT UNDER SECTION 13 OR 15(d) OF THE SECURITIES EXCHANGE ACT OF 1934

For the Fiscal Year Ended January 31, 2012

TRANSITION REPORT UNDER SECTION 13 OR 15(d) OF THE SECURITIES EXCHANGE ACT OF 1934

For the transition period from ______ to ______

Commission File Number 000-52055

RED METAL RESOURCES LTD.

(Exact name of registrant as specified in its charter)

<u>Nevada</u> (State or other jurisdiction of incorporation or organization) 20-2138504 (I.R.S. Employer Identification No.)

<u>195 Park Avenue Thunder Bay, Ontario P7B 1B9</u> (Address of principal executive offices)

Registrant's telephone number, including area code: (807) 345-7384

Securities registered pursuant to Section 12(b) of the Act:

Title of each class N/A Name of each exchange on which each is registered N/A

Securities registered pursuant to Section 12(g) of the Act: Common Stock, \$0.001 par value

Indicate by check mark if the registrant is a well-known seasoned issuer, as defined in Rule 405 of the Securities Act. Yes [] No [X]

Indicate by check mark if the registrant is not required to file reports pursuant to Section 13 or Section 15(d) of the Act. Yes [] No [X]

Indicate by check mark whether the registrant (1) has filed all reports required to be filed by Section 13 or 15(d) of the Securities Exchange Act of 1934 during the preceding 12 months (or for such shorter period that the registrant was required to file such reports); and (2) has been subject to such filing requirements for the past 90 days. Yes [x] No []

Indicate by check mark whether the registrant has submitted electronically and posted on its corporate Web site, if any, every Interactive Data File required to be submitted and posted pursuant to Rule 405 of Regulation S-T (§ 229.405 of this chapter) during the preceding 12 months (or for such shorter period that the registrant was required to submit and post such files). Yes [X] No [].

Indicate by check mark if disclosure of delinquent filers pursuant to Item 405 of Regulation S-K is not contained herein, and will not be contained, to the best of registrant's knowledge, in definitive proxy or information statements incorporated by reference in Part III of this Form 10-K or any amendment to this Form 10-K.

Indicate by check mark whether the registrant is a large accelerated filer, an accelerated filer, a non-accelerated filer, or a smaller reporting company.

Large accelerated filer [] Non-accelerated filer [] (Do not check if a smaller reporting company) Accelerated filer [] Smaller reporting company [X]

Indicate by check mark whether the issuer is a shell company (as defined in Rule 12b-2 of the Exchange Act). Yes [] No [X]

State the aggregate market value of the voting and non-voting common equity held by non-affiliates computed by reference to the price at which the common equity was last sold, or the average bid and asked price of such common equity, as of the last business day of the registrant's most recently completed second fiscal quarter. As of July 29, 2011, the aggregate market value of the voting and non-voting common equity held by non-affiliates computed by reference to the average bid and asked price of the common equity was \$2,270,581.

Indicate the number of shares outstanding of each of the registrant's classes of common stock, as of the latest practicable date. The number of shares of the registrant's common stock, \$0.001 par value per share, outstanding as of March 21, 2012 was 17,689,634.

GLOSSARY OF SELECTED MINING AND TECHNICAL TERMS	1
NOTE ABOUT FORWARD-LOOKING STATEMENTS	2
ITEM 1: BUSINESS	2
GENERAL UNPROVED MINERAL PROPERTIES COMPETITION RAW MATERIALS DEPENDENCE ON MAJOR CUSTOMERS PATENTS/TRADEMARKS/LICENSES/FRANCHISES/CONCESSIONS/ROYALTY AGREEMENTS/LABOR CONTRACTS COSTS AND EFFECTS OF COMPLIANCE WITH ENVIRONMENTAL LAWS EXPENDITURES ON RESEARCH AND DEVELOPMENT NUMBER OF TOTAL EMPLOYEES AND NUMBER OF FULL-TIME EMPLOYEES	2 4 24 25 25 25 25 25 25
ITEM 1A: RISK FACTORS	26
ITEM 1B: UNRESOLVED STAFF COMMENTS	30
ITEM 2: PROPERTIES	30
ITEM 3: LEGAL PROCEEDINGS	30
ITEM 4: MINE SAFETY DISCLOSURES	30
ITEM 5: MARKET FOR REGISTRANT'S COMMON EQUITY, RELATED STOCKHOLDER MATTERS AND ISSUER PURCHASES OF EQUITY SECURITIES	31
ITEM 6: SELECTED FINANCIAL DATA.	32
ITEM 7: MANAGEMENT'S DISCUSSION AND ANALYSIS OF FINANCIAL CONDITION AND RESULTS OF OPERATIONS	32
ITEM 7A: QUANTITATIVE AND QUALITATIVE DISCLOSURES ABOUT MARKET RISK	40
ITEM 8: FINANCIAL STATEMENTS AND SUPPLEMENTARY DATA	40
INDEX TO FINANCIAL STATEMENTS	40
ITEM 9: CHANGES IN AND DISAGREEMENTS WITH ACCOUNTANTS ON ACCOUNTING AND FINANCIAL DISCLOSURE	41
ITEM 9A: CONTROLS AND PROCEDURES	41
ITEM 9B: OTHER INFORMATION	42
ITEM 10: DIRECTORS, EXECUTIVE OFFICERS AND CORPORATE GOVERNANCE	42
ITEM 11: EXECUTIVE COMPENSATION	44
ITEM 12: SECURITY OWNERSHIP OF CERTAIN BENEFICIAL OWNERS AND MANAGEMENT	46
ITEM 13: CERTAIN RELATIONSHIPS AND RELATED TRANSACTIONS, AND DIRECTOR INDEPENDENCE	46
DIRECTOR INDEPENDENCE TRANSACTIONS WITH RELATED PERSONS	46 46
ITEM 14: PRINCIPAL ACCOUNTING FEES AND SERVICES	48
ITEM 15: EXHIBITS	49

TABLE OF CONTENTS

GLOSSARY OF SELECTED MINING AND TECHNICAL TERMS

The following is a glossary of selected mining terms used in the United States and Canada and referenced in this Annual Report on Form 10-K that may be technical in nature:

Table 1. Glossary

Term	Definition
Ag	Silver
Airborne survey	A survey made from an aircraft to obtain photographs, or measure magnetic properties, radioactivity, etc.
Assay	A chemical test performed on a sample of ores or minerals to determine the amount of valuable metals contained.
Au	Gold
Bulk sample	A large sample of mineralized rock, frequently hundreds of tonnes, selected in such a manner as to be representative of the potential mineral deposit (orebody) being sampled and used to determine metallurgical characteristics.
By-product	A secondary metal or mineral product recovered in the milling process.
Core	The long cylindrical piece of rock, about an inch in diameter, brought to surface by diamond drilling
Core sample	One or several pieces of whole or split parts of core selected as a sample for analysis or assay.
Cross-cut	A horizontal opening driven from a shaft and (or near) right angles to the strike of a vein or other orebody. The term is also used to signify that a drill hole is crossing the mineralization at or near right angles to it.
Cu	Copper
Cut-off grade	The lowest grade of mineralized rock that qualifies as ore grade in a given deposit, and is also used as the lowest grade below which the mineralized rock currently cannot be profitably exploited. Cut-off grades vary between deposits depending upon the amenability of ore to gold extraction and upon costs of production.
Diorite	An intrusive igneous rock composed chiefly of sodic plagioclase, hornblende, biotite or pyroxene.
Drift	A horizontal or nearly horizontal underground opening driven along a vein to gain access to the deposit.
Exploration	Prospecting, sampling, mapping, diamond drilling and other work involved in searching for or defining a mineral deposit.
Face	The end of a drift, cross-cut or stope in which work is taking place.
Fault	A break in the Earth's crust caused by tectonic forces which have moved the rock on one side with respect to the other.
Grade	Term used to indicate the concentration of an economically desirable mineral or element in its host rock as a function of its relative mass. With gold or silver, this term may be expressed as grams per tonne (g/t) or ounces per tonne (opt or oz/t).
Gram	0.0321507 troy ounces
g/t	Grams per metric tonne
Hydrothermal	Processes associated with heated or superheated water, especially mineralization or alteration.
Km	Kilometre(s). Equal to 0.62 miles.
Leaching	The separation, selective removal or dissolving-out of soluble constituents from a rock or ore body by the natural actions of percolating solutions.
М	Metre(s). Equal to 3.28 feet.
Metamorphic	Affected by physical, chemical, and structural processes imposed by depth in the earth's crust.
Mine	An excavation on or beneath the surface of the ground from which mineral matter of value is extracted.

Net Smelter Return	A payment made by a producer of metals based on the value of the gross metal production from the property, less deduction of certain limited costs including smelting, refining, transportation and insurance costs.
Orebody	A term used to denote the mineralization contained within an economic mineral deposit.
Outcrop	An exposure of rock or mineral deposit that can be seen on surface, that is, not covered by soil or water.
Oxidation	A chemical reaction caused by exposure to oxygen that results in a change in the chemical composition of a mineral.
Oz	Ounce. A measure of weight in gold and other precious metals, correctly troy ounces, which weigh 31.1 grams as distinct from an imperial ounce which weigh 28.4 grams.
Shaft	A vertical passageway to an underground mine for moving personnel, equipment, supplies and material including ore and waste rock.
Strike	The direction, or bearing from true north, of a vein or rock formation measure on a horizontal surface.
Stringer	A narrow vein or irregular filament of a mineral or minerals traversing a rock mass.
Sulphides	A group of minerals which contains sulfur and other metallic element such as copper and zinc. Gold is usually associated with sulphide enrichment in mineral deposits.
Tailings	Material rejected from a mill after most of the recoverable valuable minerals have been extracted.
Vein	A fissure, fault or crack in a rock filled by minerals that have travelled upwards from some deep source.
Zone	An area of distinct mineralization.
Vein	A fissure, fault or crack in a rock filled by minerals that have travelled upwards from some deep source.

NOTE ABOUT FORWARD-LOOKING STATEMENTS

This Annual Report on Form 10-K contains "forward-looking statements". These forward-looking statements are based on our current expectations, assumptions, estimates and projections about our business and our industry. Words such as "believe," "anticipate," "expect," "intend," "plan," "may," and other similar expressions identify forward-looking statements. In addition, any statements that refer to expectations, projections or other characterizations of future events or circumstances are forward-looking statements. These forward-looking statements are subject to certain risks and uncertainties that could cause actual results to differ materially from those reflected in the forward-looking statements. Factors that might cause such a difference include, but are not limited to, those discussed in the sections of this annual report titled "Risk Factors", "Business" and "Management's Discussion and Analysis of Financial Condition and Results of Operations", as well as the following:

- general economic conditions, because they may affect our ability to raise money
- our ability to raise enough money to continue our operations
- changes in regulatory requirements that adversely affect our business
- changes in the prices for minerals that adversely affect our business
- political changes in Chile, which could affect our interests there
- other uncertainties, all of which are difficult to predict and many of which are beyond our control

You are cautioned not to place undue reliance on these forward-looking statements, which relate only to events as of the date on which the statements are made. We undertake no obligation to publicly revise these forward-looking statements to reflect events or circumstances that arise after the date of this annual report. You should refer to and carefully review the information in future documents we file with the Securities and Exchange Commission.

ITEM 1: BUSINESS

General

Red Metal Resources Ltd. was incorporated in Nevada on January 10, 2005 as Red Lake Exploration, Inc. We changed our name to Red Metal Resources Ltd. on August 27, 2008.



On August 21, 2007, we formed Minera Polymet Limitada, a limited liability company, under the laws of the Republic of Chile. We own 99% of Polymet, which holds our Chilean mineral property interests. Under Chilean law, a resident of Chile must be a shareholder in a limitada. To meet this requirement, 1% of Polymet is owned by a Chilean resident, an experienced manager who has organized an office and other resources for us to use and is Polymet's legal representative in Chile. Polymet's office is located in Vallenar, III Region of Atacama, Chile.

Our resident agent's office is at 711 S. Carson Street, Suite 4, Carson City, Nevada, 89701. Our business office is at 195 Park Avenue, Thunder Bay, Ontario, Canada, P7B 1B9. Our telephone number is (807) 345-7384; our email address is <u>info@redmetalresources.com</u>; and our web address is <u>www.redmetalresources.com</u>. Information on our web site is not a part of this annual report.

We are a start-up exploration stage company without operations. We are in the business of acquiring and exploring mineral claims. All of our claims are located in the III Region of Atacama, Chile. We have not determined whether our claims contain mineral reserves that are economically recoverable. We have not produced revenues from our principal business and are considered an exploration stage company as defined by "Accounting and Reporting by Development Stage Enterprises."

Our ability to realize a return on our investment in mineral claims depends upon whether we maintain the legal ownership of the claims. Title to mineral claims involves risks inherent in the process of determining the validity of claims and the ambiguous transfer history characteristic of many mineral claims. To the best of our knowledge, and after consultation with an attorney knowledgeable in the practice of mining, we believe that we have taken the steps necessary to ensure that we have good title to our mineral claims. We have had our contracts and deeds notarized, recorded in the registry of mines and published in the mining bulletin and we review the mining bulletin regularly to determine whether other parties have staked claims over our ground. We have discovered no such claims.

Chile's mining and land tenure policies were established to secure the property rights of both domestic and foreign investors to stimulate development of mining in Chile. The government of Chile owns all mineral resources, but exploration and exploitation of these resources are permitted through exploration and mining concessions. A mineral concession must pass through three stages to become a permanent mining concession, namely, pedimento, manifestacion and mensura.

A pedimento is an initial exploration claim. It can be placed on any area, whereas the survey to establish a permanent mensura claim can only be completed on free areas where no other mensuras exist. A pedimento is valid for a maximum of two years. At the end of this period it may either be reduced in size by at least 50% and renewed for an additional two years or entered into the manifestacion process to establish a permanent mensura claim. New pedimentos can overlap existing pedimentos, but the pedimento with the earliest filing date takes precedence providing the claim holder maintains the pedimento in accordance with the mining code and the applicable regulations.

Manifestacion is the process by which a pedimento is converted to a permanent mining claim. At any stage during its two-year life, the holder of a pedimento can submit a manifestacion application, which is valid for 220 days. To begin the manifestacion process, the owner must request a survey (mensura) within 220 days. After the survey request is accepted, the owner has approximately 12 months to have the claim surveyed by a government-licensed surveyor, inspected and approved by the national mining service, and affirmed as a mensura (equivalent to a patented claim) by a judge. Thereafter, an abstract describing the claim is published in Chile's official mining bulletin (published weekly) and 30 days later the claim is inscribed in the appropriate mining registry.

A mensura is a permanent property right that does not expire so long as the annual fees (patentes) are paid in a timely manner. Failure to pay the patentes for an extended period can result in the claim being listed for sale at auction, where a third party can acquire a claim for the payment of the back taxes owed and a penalty.



In Chile, we have both pedimento and mensura claims. We cannot guarantee that any of our pedimento claims will convert to mensura claims. Some of our pedimentos are still in the registration process and some are in the manifestacion stage. We may decide, for geologic, economic or other reasons, not to complete a registration or manifestacion or to abandon a claim after it is registered. Some of our pedimentos may have been staked over other owners' claims as permitted by the Chilean mining code. Our pedimento rights in these claims will not crystallize unless the owners of the underlying claims fail to pay their taxes or otherwise forfeit their interests in their claims. Our purpose in over-staking is to claim free ground around others' claims and to have the first right to forfeited claims if we want them. Over-staking is easier and less costly than staking available ground around claims and ensures that all available ground is covered that might otherwise be missed.

We have a close working relationship with Minera Farellon Limitada, a Chilean company owned equally by Kevin Mitchell, Polymet's legal representative in Chile, and Richard Jeffs, the father of our president, who holds more than 5% of our shares of common stock (see Table 24 below). Minera Farellon investigates potential claims and often ties them up, by staking new claims, optioning or buying others' claims, all at its own cost. This gives us an opportunity to review the claims to decide whether they are of interest to us. If we are interested, then we either proceed to acquire an interest in the property directly from the owner, or, if Minera Farellon has already obtained an interest, we take an option to acquire its interest. Minera Farellon, which is located in the city of Vallenar, also provides some of our logistical support in Vallenar under a month-to-month contract, which enables us to limit our operating expenses to those needed from time to time.

Unproved mineral properties

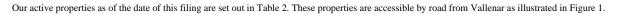
We have four active properties which we have assembled since the beginning of 2007— the Farellon, Perth, Mateo, and Veta Negra. These properties consist of both mining and exploration claims and are grouped into two district areas – Carrizal Alto area properties and Vallenar area properties.

Active properties

Table 2: Active properties

		Hectar	
Property	Percentage, type of claim	Gross area	Net area ^a
	Carrizal Alto area		
Farellon			
Farellon 1 – 8 claim	100%, mensura	66	
Farellon 3 claim	100%, pedimento	300	
Cecil 1 – 49 claim	100%, mensura	230	
Cecil 1 – 40 and Burghley 1 – 60 claims	100%, mensura in process	500	_
		1,096	1,096
Perth	100%	100	
Perth 1 al 36 claim	100%, mensura	109	
Lancelot I 1 al 30 claim	100%, mensura in process	300	
Lancelot II 1 al 20 claim	100%, mensura in process	200	
Rey Arturo 1 al 30 claim	100%, mensura in process	300	
Merlin I 1 al 10 claim	100%, mensura in process	60	
Merlin I 1 al 24 claim	100%, mensura in process	240	
Galahad I 1 al 10 claim	100%, mensura in process	50	
Galahad IA 1 al 46 claim	100%, mensura in process	230	
Percival III 1 al 30 claim	100%, mensura in process	300	
Tristan II 1 al 30 claim	100%, mensura in process	300	
Tristan IIA 1 al 5 claim	100%, mensura in process	15	
Camelot claim	100%, manifestacion	300	_
		2,404	
Overlapped claims (see Figure 4)		(121)	2,283
	Vallenar area		
Mateo			
Margarita claim	100%, mensura	56	
Che 1 & 2 claims	100%, mensura	76	
Irene & Irene II claims	100% ,mensura	60	
Mateo 1, 2, 3, 9,10,12, 13, 14 claims	100%, manifestacion	2,100	
Mateo 4 and 5 claims	100%, pedimento	600	
		2,892	
Overlapped claims (see Figure 6)		(469)	2,423
Voto Nogro			
Veta Negra Veta Negra 1 al 7 claim	Option to purchase mensure	28	
6	Option to purchase, mensura		
Exon 1 al 4 claim	Option to purchase, mensura	16	
Trixy (19 claims)	100%, manifestacion	2,900	
Pibe	Option to purchase, mensura in process	200	_
		3,144	
Overlapped claims (see Figure 8)		(238)	2,906
			8,708
^a Some pedimentos and manifestacions over			0,708

^a Some pedimentos and manifestacions overlap other claims. The net area is the total of the hectares we have in each property (i.e. net of our overlapped claims).



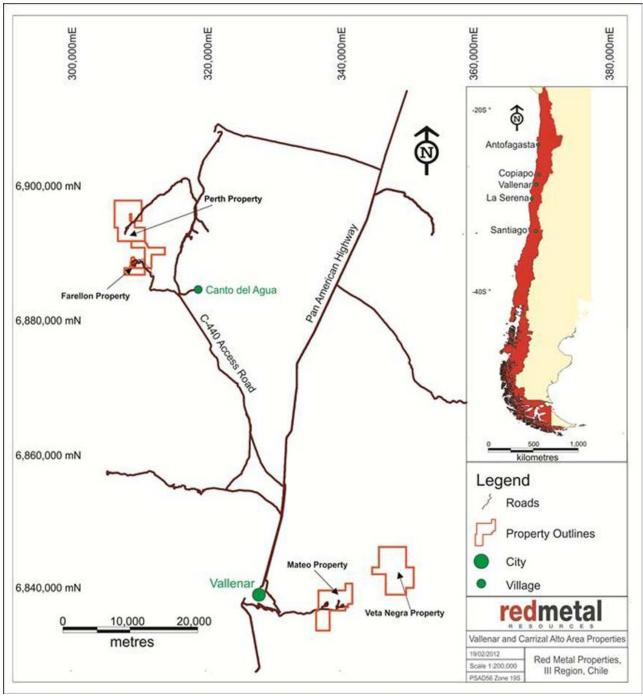


Figure 1: Location and access to active properties.

FARELLON PROPERTY

The Farellon property consists of two groups of claims—the Farellon claims and the Cecil and Burghley claims—which are not contiguous but lie within the historical Carrizal Alto mining district southwest of the Carrizal Alto mine. Table 3 describes the claims and Figure 2 illustrates them.

Table 3: Farellon property



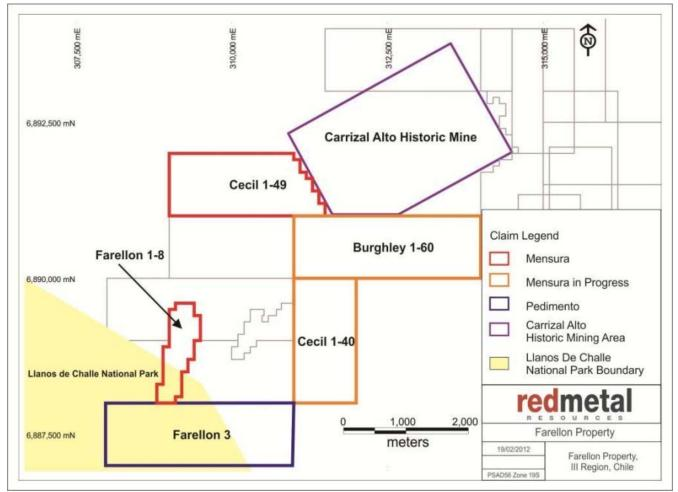


Figure 2: Farellon property

The Farellon 1 - 8 is the first mineral claim that we acquired in Chile. It covers 66 hectares and is centered about 309,150 east and 6,888,800 south UTM PSAD56 Zone 19 in Province of Huasco, Commune of Huasco, III Region of Atacama, Chile.

We acquired the claim on April 25, 2008 for \$550,000 and owe a royalty equal to 1.5% of the net proceeds that we receive from the processor to a maximum of \$600,000 with a monthly minimum of \$1,000 when we start exploiting the minerals extract from the claim. We can pay any unpaid balance of the royalty at any time. We have not yet exploited the claim.

On September 17, 2008, we bought the Cecil 1 – 49, Cecil 1 – 40 and Burghley 1 – 60 claims for \$20,000. The Cecil and Burghley claims cover 730 hectares and are centered at 311,500 east and 6,890,000 south UTM PSAD56 Zone 19 and lie approximately 1.7 kilometers north of the Farellon 1 – 8 border. The claims cover a 1.8-kilometer strike length of a mineralized vein interpreted to be part of the same mineralizing system as the Farellon 1 – 8 vein. An investigation completed during the Farellon 1 – 8 acquisition uncovered a broad regional reconnaissance sampling program completed in 1996 showing results from the areas covered by the Cecil and Burghley claims. Results from the 1996 sampling show copper and gold grades similar to grades returned from the Farellon vein, indicating that the Cecil and Burghley claims could have similar mineralized bodies. On December 1, 2009, we initiated the manifestacion process when we applied to convert the Cecil 1 – 40 and Burghley 1 – 60 exploration (pedimento) claims to mining (mensura) claims.

Between July 2010 and November 2011 we registered seven pedimento, Farellon 3-9, at a cost of \$2,408 to cover 1,800 hectares of ground around our Farellon 1 – 8 claim. Farellon 4-9 are not included on the map until we confirm that underlying ground is open for staking. As permitted by Chilean law, Farellon 4-9 are currently overlapping other pedimentos.

Location and means of access. The Farellon property is approximately 40 kilometers west of the Pan-American Highway, about 1 hour and 15 minutes by vehicle from the town of Vallenar which has a population of 40,000 and modern facilities. High-tension power lines and a fiber-optic communications line run along the highway and both power and rail are connected to the Cerro Colorado iron ore mine only 20 kilometers from the Farellon property. The area is serviced from Copiapó, a city of 70,000 with daily air and bus services to Santiago and other centers.

The Farellon property can be accessed by driving approximately 20 kilometers north on the Pan-American Highway from Vallenar then turning northwest towards Canto del Agua. From Canto del Agua, the Farellon property is approximately 10 kilometers along a well-maintained gravel road. There are numerous gravel roads in the area, so a guide is necessary to access the property the first time. All of the roads are well maintained and can support large machinery necessary to transport drills, backhoes and bulldozers. Water is readily available in Canto del Agua and could probably be found on the Farellon property where all of the historic drill holes intersected water.

Exploration history. The Farellon property is in the Carrizal Alto mining district and lies 5 kilometers along strike south of the center of the historic Carrizal Alto coppergold mine. Veins of the Farellon property were exploited as part of the Carrizal Alto mines. We have located no hard data summarizing all of the past mining activity, but tailings, slag dumps and the size of the shafts and some of the shallow surface workings are evidence of extensive historical mining.

Mine workings of various sizes are all along the Farellon property, but only one modern exploration program has been completed. In 1996, the Farellon and two other veins, the Fortuna and the Theresa, were explored by an Australian junior mining company under the name Minera Stamford S.A. Their exploration included a large mapping and surface sampling program followed by a 34-hole RC drilling program. Of these 34 drill holes, 23 were drilled on the Farellon 1 - 8 claim. The RC drilling program on the Farellon claim consistently intersected oxide and sulphide facies mineralization along a 2 kilometer-long zone covering the Farellon claim and strike extents to the south. Mineralization is 2 to 35 meters wide with an average width of 5 meters. The mineralized zone consists of one or more discrete veins and, in places, stockwork veining and mineralization. While drilling covered the length of the property, gaps up to 350 meters are untested and infill drilling is required to confirm an economic ore body. Table 4 presents the significant intersections from the 23 holes drilled on the Farellon claim in the 1996 drilling.

Table 4: Farellon historic significant intersections (1996)

Drill hole	S	ignificant intervals (r	n)		Assay results	
AR-96	From	То	Length	Gold (g/t)	Copper (%)	Cobalt (%)
06	49	54	5	0.15	0.73	0.01
07	25	34	9	0.38	1.05	0.02
09	57	84	27	0.51	0.91	0.03
010	31	36	5	1.00	0.68	0.04
011	20	26	6	0.67	0.46	0.02
013	86	93	7	0.87	1.68	0.04
014	77	83	6	0.66	0.85	0.06
015	59	79	20	0.99	0.98	0.06
015	99	109	10	0.18	1.02	0.03
24	24	26	2	0.95	1.57	0.02
016	64	70	6	0.73	0.81	0.07
020	14	16	2	0.46	1.85	0.05
020	39	43	4	0.75	0.90	0.03
021	22	25	3	4.17	5.29	0.11
022	29	39	10	1.53	1.31	0.04
022	100	108	8	3.72	2.49	0.06
	50	53	3	0.48	1.10	0.06
023	59	64	5	0.28	0.78	0.03
	132	147	15	0.60	1.42	0.03
024	33	36	3	0.94	2.89	0.06
025	65	85	20	0.97	1.22	0.02
028	55	58	3	0.12	0.52	0.06
020	30	34	4	0.18	1.15	0.07
029	82	87	5	0.09	0.96	0.01

Geology .The Farellon area has two major lithological units: Paleozoic metamorphic sediments consisting of schists, phyllites and quartzites; and the Franja Central diorites. The metamorphosed sediments outcrop in the western part of the property and have been metamorphosed to lower greenschist facies and then extensively overprinted by hydrothermal alteration. Hydrothermal alteration is directly associated with the shear zone. The diorite underlies the eastern part of the project area and has been extensively intruded by northeasterly trending intermediate mafic dykes. At the Farellon property, a small stock-like felsic body named Pan de Azucar intrudes the diorite. The intrusive relationship between the diorite and metamorphic sediments always appear to be tectonic. Within the property and at the main Carrizal Alto workings to the north, the major mineralization is intimately related to the south-southwest trending mylonitic sheared contact between the metamorphic sediments and the diorite. The shear is considered a splay of the main Atacama Fault Zone and dips 30° to 65° west. This contact parallels the regional geological trend and coincides with a major lineament which extends for hundreds of kilometers. The sheared contact is 50 meters to 200 meters wide over the 1.7-kilometre strike length of the Farellon property. Veins are typically 3 to 15 meters wide, striking south-southwest and dipping approximately 65 degrees to the northwest.

Mineralization. The Farellon property lies within the Candelaria iron oxide-copper-gold (IOCG) belt of Chile. Ore bodies in the belt occur in veins, breccias, stringer bodies and layer parallel replacement bodies and are typically associated with north-south trending faults related to the Atacama Fault Zone. All IOCG deposits have a strong association with iron oxides in the form of hematite or magnetite. In the Candelaria region, larger ore bodies are located where the fault zones intersect a lithological contact with significant rheological contrast such as a sedimentary and volcanic intrusive contact.

Economic IOCG deposits are generally polymetallic and can include iron, copper, gold, zinc, lead, uranium and cobalt among others. The Farellon property historically has been exploited for copper and to a lesser extent, gold. Cobalt mineralization was observed during the 1996–97 exploration work, but we have found no records of cobalt extraction.

Drilling (2009). In September 2009, we completed a 725-metre RC drilling program on the Farellon property. Table 5 summarizes the results of our drilling.

The drilling program was designed to confirm historic drilling results and test mineralization down dip of previous drilling. Of the five holes drilled, three holes—FAR-09–A, B and E—tested historic intersections FAR-96–09, 021 and 022 summarized in Table 3; and two—FAR-09–C and D—tested depth extents of the previously known mineralization. Results of the drilling show grades and widths of mineralization consistent with historic exploration results and have given us valuable geological information showing the possibility of a shallow, 30-degree dip of the mineralization.

Drill hole		Assay int	erval (m)		Assay	grade
FAR - 09		From	То	Core length	Gold (ppm)	Copper (%)
		31	34	3.0	0.81	1.99
А		79	109	30.0	0.18	0.62
	including	97	106	9.0	0.44	1.63
		56	96	40.0	0.27	0.55
В	including	56	63	7.0	0.22	0.66
В		74	96	22.0	0.42	0.79
	including	75	86	11.0	0.67	1.35
G		73	103	30.0	0.79	0.55
С	including	77	82	5.0	4.16	2.57
D		95	134	39.0	0.11	0.58
D	including	95	103	8.0	0.33	2.02
F		25	30	5.0	0.54	1.35
Е		65	68	3.0	0.58	1.46

Table 5: Farellon drilling results (2009)

We commissioned Micon International Limited to prepare a technical report that complies with Canadian National Instrument 43-101 summarizing the information obtained from this drilling program. Micon concluded that our drilling confirmed the general location and tenure of the mineralization identified during the 1996 drilling program and noted some minor disparities between historical 1996 gold and copper assays and the recent 2009 gold and copper assays in two of the drill holes—FAR–09–A and E. In FAR–09–E. Micon recommended that we investigate these disparities during the next phase of drilling.

The drilling identified that the copper and gold mineralization exhibited a direct correlation in both location and relative intensity and provided useful information for outlining the relative location and spacing of drill holes in our next exploration programs.

All of our 2009 drill holes intersected oxide facies mineralization with only minor amounts of sulphides observed in drill hole FAR-09-D. When we have established the general trend of the mineralization we can conduct some drilling to identify the oxide-sulphide interface.

Following the 2009 drilling program, Micon recommended that we conduct a two-phase drilling program. The first phase would consist of approximately 1,200 meters of diamond drilling to assist in defining the structural controls on the mineralization, which could have been misinterpreted in the past due to the limited geological information obtained from the historic RC drilling, and the depth and nature of the sulphide mineralization.

Phase I of drilling commenced in July 2011 with the goal not only of better defining structural controls on mineralization but to examine the continuity of mineralization along strike and at depth. The target of the program was to outline a 700m mineralized strike length down to 200m vertical depth with approximate 75m intercept spacing, and to infill gaps 300m further to the North to increase intercepts to 150m spacing.

Many of the existing intercepts in this area were from the 1996/97 drill program where no geological information can be located for these drill holes. By infilling the area with drilling at 75 meter pierce points the aim was to increase confidence in the continuity and increase knowledge of the nature and structural controls on mineralization to aid further exploration planning. 2011 drill results confirmed that mineralization is still present downdip of past drilling intercepts and still open at depth. Infill drilling confirmed mineralization is still of economic grade and now starts the process of having consistent 75m spacing between drillholes.

2011 drilling confirmed the overall regional shear structural controls on mineralization occurring within the oblique fault contact between overlying Paleozoic Metasediments and underlying Jurassic intermediate intrusives. Supergene mineralization seems to occur within local faults not immediately within the lithological fault contact – possibly fault splays emanating off the main regional structure. In 2011 drillholes, supergene copper-gold mineralization was intersected 50-150m downhole with abundant carbonate and iron oxide precipitation.

Hypogene mineralization occurred below 150m hosted in quartz and carbonate veins which appear closer to the main shear fault zone contact. Approximately within 20m downhole of intersected hypogene mineralized veins the lithological contact was encountered, passing through to the underlying intrusive package. The 2011 drill program was generally positive in better defining structural controls on mineralization and proving continuity of mineralization along strike and at depth. However, more drilling is needed to continue to expand on the mineralized zone along strike and at depth, and prove up infill targets for an initial resource estimation.

Micon now recommends that we conduct a much larger phase of exploration consisting of 5,000 meters of diamond drilling and 10,000 meters of RC drilling, and geophysical surveys and geological mapping. A geophysics survey using both magnetics and induced polarization will help to identify further mineralized structures on the property that may not have been noticed in the historic mapping. A phase two drill program would be at defined spacing to outline the continuity of mineralization leading to a 3D model and initial resource estimation. The depth of the drilling would be dependent on the results of the phase one drilling program. The estimated cost of this phase is \$1.9 million.

QA/QC, sampling procedures and analytical methods. We conducted sampling on one-meter intervals, which is generally the industry-standard sampling practice for RC drilling. Sampling started at the collar of the hole and proceeded to the toe or bottom of the drill hole on one-meter increments. Generally, the sample recovery was good to excellent for the 2009 drilling program. Table 5 summarizes significant assay results. They are reported as drill lengths as we have not established the width of the mineralized zone.

Drilling (2011). During June through September 2011 we conducted a combined RC/diamond drill program on the Farellon property. The program was designed to continue to expand on the results of the 2009 drill program, as well as to continue confirming historical results along the strike. During this program we completed 11 drillholes for a total of 2,233m. Significant results of assays are presented in the Table 6 below.

Drill Hole ID		Assay interval (m)		Assay	grade
	From	То	Length	Copper %	Gold g/t
FAR-11-001	36	49	13	2.51	0.35
FAR-11-001	78	85	7	0.43	0.04
FAR-11-002		No Significant I	ntersections . Zone faul	ted off	
FAR-11-003	150	155	5	0.40	0.28
FAR-11-003	177	182	5	0.44	0.15
FAR-11-004	141	145	4	0.73	0.01
FAR-11-005	124	133	9	0.84	0.26
FAR-11-006	80	112	32	1.35	0.99
FAR-11-007	56	74	18	0.50	0.40
FAR-11-008	98	102	4	0.85	0.26
FAR-11-009	202	211.55	9.55	0.95	0.42
FAR-11-010	179.13	183	3.87	0.50	0.39
FAR-11-011	54	56	2	0.97	0.48

Table 6: Farellon drilling results (2011)

Figure 3 below illustrates the Farellon geology and the 2006, 2009 and 2011 drillhole collar locations as well as surface traces of mineralized vein systems:

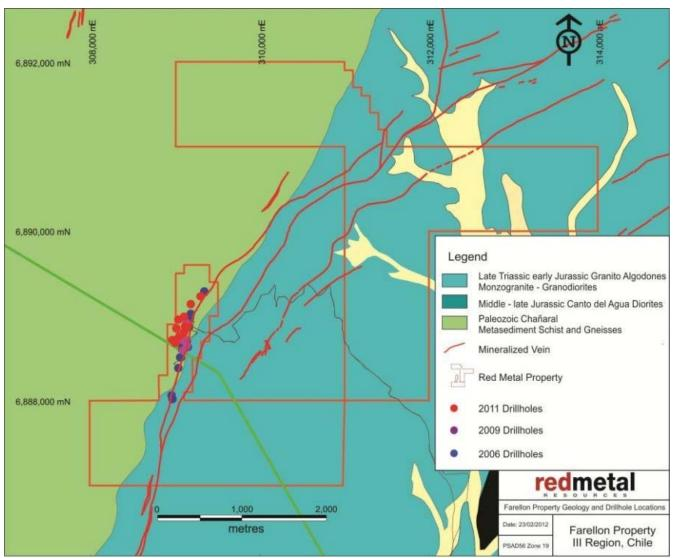


Figure 3: Farellon property geology

QA/QC, sampling procedures and analytical methods. Samples were taken at intervals between 0.5 and 2 metres. Sampling started at the collar of the hole and proceeded to the toe or bottom of the drill hole. Samples were taken at two metre intervals outside the previously identified main zone of interest. Through the main zone of interest samples were taken at one metre intervals. Generally, the sample recovery was good to excellent for the 2011 drilling program. Table 5 above summarizes significant assay results. They are reported as drill lengths as we have not established the width of the mineralized zone.

Our quality assurance, quality control (QA/QC) protocol consists of the addition of standards, blanks and laboratory duplicates to the sample stream. We inserted these into the sample series using the same number sequence as the samples themselves. One of the QA/QC check samples is inserted every 25 samples and it alternates between standards, blanks and laboratory duplicates.

PERTH PROPERTY

On March 10, 2011, we purchased for \$35,000 a group of 12 claims (the Perth) as described in Table 7 and illustrated in Figure 4.

Table 7: Perth property

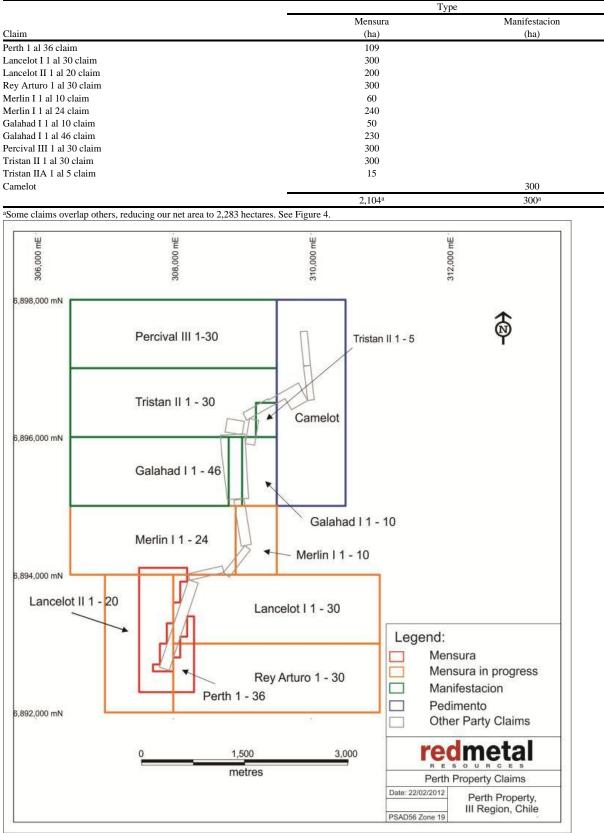


Figure 4. The Perth property



The Perth property is adjacent to the west side of the historic Carrizal Alto mine and lies approximately 3.5 kilometers north of our Farellon project. It is a 45 minute drive from Vallenar city, with major road access, power and water supply close by. The project lies on a similar geologic contact as the Farellon and Carrizal Alto properties.

Location and means of access. The Perth property is centered about 308,750 east and 6,895,000 south UTM PSAD56 Zone 19 approximately 75 km northwest of the city of Vallenar with the highest point at approximately 925 meters above sea level. The property is accessible by road from Vallenar. The Perth Caliza Property is accessed by taking the Pan American Highway north from Vallenar for 20 kilometres, then turning west onto the road to Canto del Agua a distance of 35 kilometres. Then take the Cardones Canyon road for 15 kilometres, turn southwest towards Cerro Cachina Grande along a secondary gravel road for 14 kilometres to the property.

Exploration history. Exploration programs on the Perth property have historically been limited to surface sampling and mapping programs completed in 2007 and 2008. Mapping identified 12 individual veins on surface, significant results from channel samples across the veins are show in Table 8. Numerous artisanal mine workings on the property have previously been exploited for both copper and gold; however, no records of grade or tonnage can be located.

SAMPLE	Au g/t	Cu %	Co%	Length of Sample (m)
521617	2.5	0.39	0.03	1.0
521796	2.5	0.21	0.00	1.0
521629	2.8	0.76	0.19	3.5
56905	3.1	1.00	0.19	1.0
521610	3.5	0.30	0.02	0.5
521622	4.5	1.72	0.02	1.0
521788	4.5	0.19	0.00	2.0
56858	5.0	0.42	0.16	1.0
521789	5.5	0.29	0.00	2.0
521628	6.2	0.59	0.14	1.3
521609	10.7	0.35	0.07	1.0

Geology The Perth property overlies the contact between Paleozoic metamorphic sediments and a Cretaceous tonalitic batholith. A swarm of north northeast trending fault related copper gold bearing quartz veins crosscuts the property. Surface mapping and sampling records show twelve veins identified so far on the south end of the property. The veins average two metres wide but have been measured up to six metres wide.

Figure 5 below illustrates the Perth geology as well as the 2007 and 2011 reconnaissance sample gold g/t assay results:

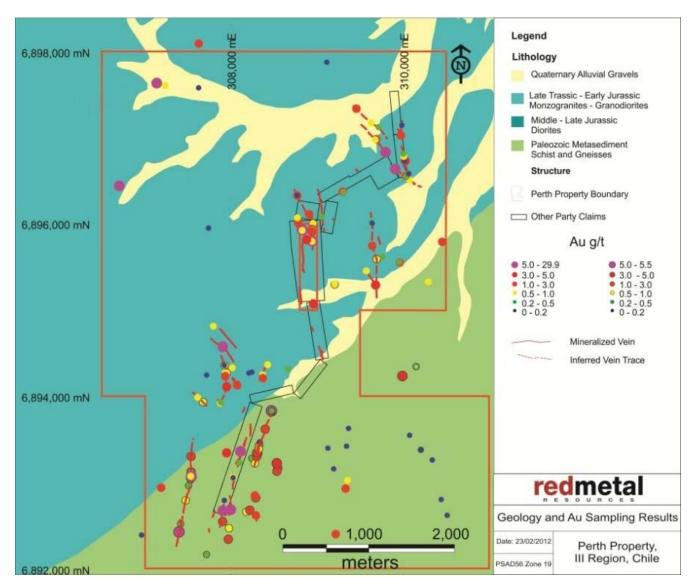


Figure 5 Perth Property Geology

Termination of Perth property joint venture earn-in agreement

On March 14, 2011, we entered into an agreement on the Perth property with Revonergy Inc. Revonergy Inc. paid \$35,000 on signing the agreement, which allowed Revonergy to earn a 35% interest in the Perth property if it spent a minimum of \$1,450,000 on a three phase exploration program, as follows:

- Successful completion of a Phase I exploration program costing at least \$115,000 one year from signing
- Successful completion of a Phase II exploration program costing at least \$300,000 two years from signing
- Successful completion of a Phase III exploration program costing at least \$1,000,000 and that can justify completing a preliminary feasibility study three years from signing

Revonergy failed to complete Phase I of the exploration program within the term specified, therefore the agreement has terminated.

MATEO PROPERTY

We have assembled a group of claims: the Che Uno and Che Dos, the Margarita, and the Irene Uno and Irene Dos mining claims, and the Mateo exploration claims as described in Table 9 and illustrated in Figure 6. The Mateo exploration claims overlap the Che, Margarita and Irene claims to secure the areas around the claims. Some of them may overlap others' prior claims. We will acquire rights to these overlapped prior claims only if the owners forfeit their rights, and we will exercise our rights only if we want the property. We acquired all of these claims for the same geological reasons and consider them one property, which we call the Mateo property.

Table 9: Mateo property

		Туре			
	Mensura	Manifestacion ^a	Pedimento ^a		
Claim	(ha)	(ha)	(ha)		
Che Uno 1 – 8	32				
Che Dos 1 – 10	44				
Margarita 1 – 14	56				
Irene Uno 1 – 2	10				
Irene Dos 1 – 10	50				
Mateo 1		300			
Mateo 2		300			
Mateo 3		200			
Mateo 4			300		
Mateo 5			300		
Mateo 9		300			
Mateo 10		300			
Mateo 12		200			
Mateo 13		200			
Mateo 14		300			
	192	2,100	600		

^a Some of the claims are staked over the mensuras to claim the ground surrounding them. See Figure 6.

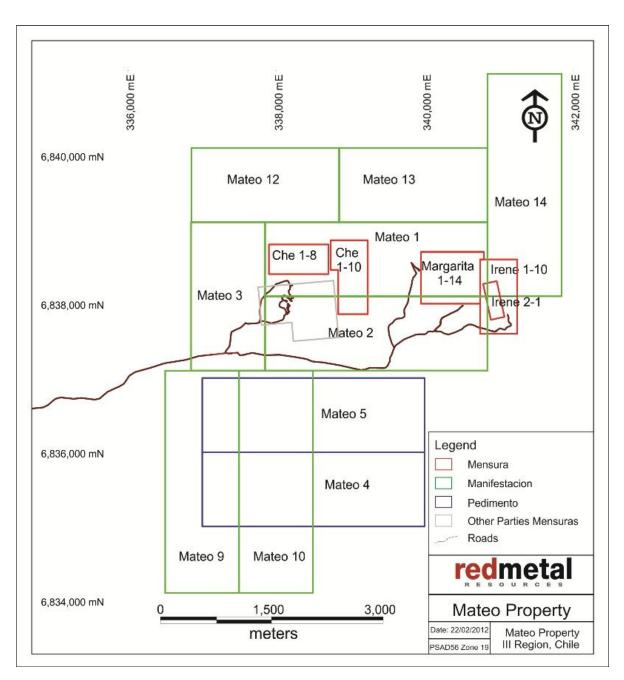


Figure 6: Mateo property

CHE UNO AND CHE DOS CLAIMS

On October 10, 2008 Minera Farellon granted us the option to purchase the Che Uno and Dos claims. The Che claims cover 76 hectares centered about 339,002 east and 6,838,450 south UTM PSAD56 Zone 19. They are in the northwest corner of the Mateo property. On April 12, 2011 we completed the acquisition of the Che claims by paying approximately \$20,000 to Minera Farellon.

We continue to owe a royalty equal to 1% of the net proceeds that we receive from the processor to a maximum of \$100,000 with no monthly minimum when we start exploiting the minerals we extract from the claim. We have not yet exploited the claim.

MARGARITA CLAIM

We bought the Margarita mining claim on November 27, 2008 through a public auction and at January 31, 2012 had spent a total of \$17,528 (including legal and registration costs) for this claim. The Margarita claim covers 56 hectares centered around 340,353 east and 6,838,347 south UTM PSAD56 Zone 19 located within the northeast corner of the Mateo claim.

IRENE UNO AND IRENE DOS CLAIMS

On September 7, 2010, we entered into a purchase agreement with Minera Farellon to buy the Irene Uno and Irene Dos mining claims. Under the terms of the agreement, as amended, we paid \$45,174 (equivalent of 21 million Chilean pesos) on May 10, 2011 to exercise the option and purchase the Irene claims. The Irene claims cover 60 hectares centered about 341,002 east and 6,838,101 south UTM PSAD56 Zone 19, are located within the northeast corner of the Mateo property, and share their western border with the Margarita claim.

MATEO CLAIMS

The Mateo claims consist of eight manifestaciones — Mateo 1-3, 9-10, and 12-14, and two pedimentos — Mateo 4 and 5, covering 2,220 hectares, which we staked between November, 2008 and November 2011. The claims are centered about 337,675 east and 6,837,600 south UTM PSAD56 Zone 19 and cover a five-kilometer strike length of intensely altered volcanics with significant massive sulphide mineralization.

Location and means of access. The Mateo property is centered about 337,675 east and 6,837,600 south UTM PSAD56 Zone 19 approximately 10 kilometers east of Vallenar with the highest point at approximately 1,050 meters above sea level. A well-used road leads from the city of Vallenar and crosses through the middle of the west half of the properties and along the southern border of the east half of the properties. Many unmarked dirt roads in the area provide reliable access to most areas of Mateo.

Description. The Mateo property is a copper-gold-silver project that lies in the Candelaria IOCG belt in the Chilean Coastal Cordillera. The Mateo property has undergone limited modern exploration including surface and underground RC drilling and artisanal mining on three separate mine sites, the Irene, Margarita and Santa Theresa mines. We have reviewed all available records of work completed to date, including some records of the mining activity. Our interpretation of the work completed to date indicates the potential for an economic ore body in mineralized mantos and skarn-style mineralization associated with IOCG deposits.

Exploration history. Historical work includes several drill programs completed by different Chilean private and public companies. Records exist from eight drillholes completed in 1994 on the Irene mine and include two full reports written by ENAMI (the Chilean national mining company) with interpretation of mineralization and recommendations for further exploration and mining work.

The Irene mine was investigated by ENAMI in 1994. Work completed during this time included surface RC drilling, including 490 meters in four RC drillholes, and underground diamond drilling, including 220 meters in four drillholes. We obtained ENAMI's reports of mining activities from 1994 through 1997. Approximately 11,875 tonnes of rock were mined in that time averaging 4.3% copper, 61.9 grams per tonne silver, and 1.01 grams per tonne gold. During the period from June 2009 to December 2010 the vendor of the Irene, Minera Farellon, conducted small scale mining activities on a different area of the Irene claims and mined 1,705 tonnes grading 1.39% Cu, 1.39g/t Ag, 0.29g/t Au in sulphides and 1,477 tonnes grading 1.98% Cu in oxides. The difference in grade between the historic work and the recent work is not an indication that further high grade material will not be found on the Mateo property and further modeling and exploration work needs to be completed to determine the best place to drill.

A private Chilean company, Minera Taurus, drilled 16 RC holes on the east end of the Irene claim, but we have no record from this drilling. An unknown company built a portal 250 meters long and approximately three meters wide by three meters high. The portal leads to three mined-out chimneys connected to the surface providing ventilation channels. On a recent property visit with ENAMI's geologists, we found an extension of the mineralized zone at the base of the tunnel below showing the potential for mineral resources.

Geology. Geologically, the Mateo property is located within the brittle-ductile north-south-trending Atacama Fault System that is known to host many of the major deposits in the Candelaria IOCG belt. Known mineralization is hosted in an andesitic volcaniclastic sequence assigned to the Bandurrias Formation. Widespread iron oxide and potassic alteration indicates an IOCG mineralizing system further supported by significant amounts of economic grade mineralization.

Exploration (2011). During August through October, 2011 we carried out an in-depth geological mapping and sampling program on the Mateo property. The Mateo property has very diverse mineralization styles through the property which includes mantos, veins, breccias and porphyries with significant gold and copper. A total of 138 reconnaissance samples were collected over the property. The highest assay values returned from reconnaissance samples were 21g/t Au and 10.3% Cu but more common values were between 1-3g/t Au and 1-3% Cu. Table 10 summarizes the significant assay results.

Sample	Cu%	Au g/t
201272	7.37	1.12
202871	2.63	1.14
202852	7.11	1.18
202849	10.3	1.73
201220	4.29	2.07
201277	9.39	2.42
202850	2.58	2.46
202810	2.44	2.49
202882	2.57	3.08
202812	0.50	3.10
202815	0.62	3.57
202880	1.46	5.70
202826	5.30	6.85
201217	3.46	10.11
202813	0.69	21.72

The detailed mapping identified nine significant mineralized zones where further work is recommended.

Figure 7 below illustrates the local Mateo geology including a thematic map of 2011 reconnaissance sample locations and corresponding percent copper assay ranges.

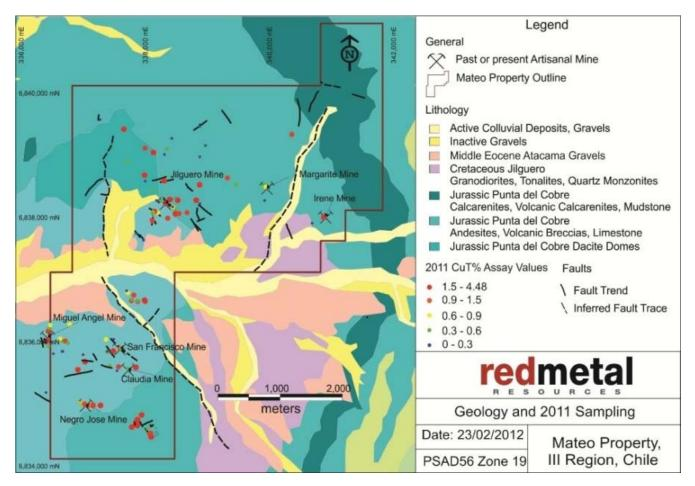


Figure 7: Mateo property geology

2011 Ground Magnetic Survey

During the month September 2011, we engaged Quantec International Project Services Ltd. to complete a ground magnetic survey on the Mateo Property. The ground magnetic survey consisted of 70 survey lines with an E-W orientation, and two control lines with a N-S orientation. The survey lines were separated by 100m, and data was collected at 10 m intervals on all lines. A total of 218.49 km of magnetic data was collected. The survey outlined areas of high and low magnetic response. Areas of high magnetic response indicated the presence of elevated levels of magnetic minerals such as magnetite, pyrotite and hematite whereas areas of low magnetic response may be caused by alteration processes such as magnetic destruction or may simply indicate rock types that never had magnetic minerals.

This ground magnetic survey demarcated the northern and western extent with a large, high magnetic anomaly with a southwest to northeast orientation. This magnetic high may correlate with the Jilguero Intermediate Intrusive formation which is only partially exposed on the property and underlies the Jurassic Punta Del Cobre volcanics, and mixed sedimentary sequence.

Two possible correlations with geology are drawn when looking at the magnetic geophysical response. Firstly, all artisanal mines, reconnaissance samples and documented surface mineralization is exposed on the Western edge of the magnetic high in an area where magnetic high-low gradients are greatest transitioning from high to low. Secondly, magnetic highs appear to persist away from the main magnetic high body in a NW direction. Although these persisting magnetic highs are only small stringers in appearance they possibly correlate to dominant NW trending faults on the property that are often mineralized. Visual correlations between magnetic high/low contrasts and geology seem strong enough to suggest further exploration including sampling and drilling along the steepest gradient of magnetic high/low dropoff.



VETA NEGRA

The Veta Negra property is made up of 19 Trixy exploration claims and three mining claims.

Table 11: Veta Negra property.

	Mensura	Manifestacion ^a
Claim	(ha)	(ha)
Veta Negra 1-7	28	
Exxon 1-4	16	
Pibe 1-20	200	
Trixy 1 (a,b,c)		300
Trixy 2 (a,b,c)		300
Trixy 3 (a,b,c)		300
Trixy 4 (a,b)		200
Trixy 5		300
Trixy 10		300
Trixy 12		300
Trixy 13		300
Trixy 14		300
Trixy 15(a,b,c)		300
	244	2,900

^a Figure 8 below illustrates the Veta Negra claims.

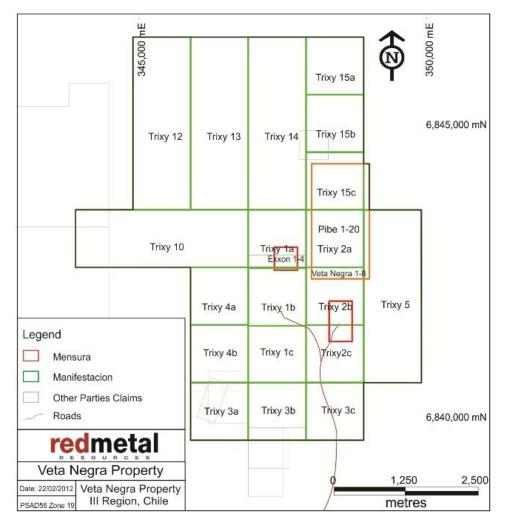


Figure 8: Veta Negra property

PIBE CLAIMS

On November 25, 2011, we entered into an option to purchase agreement with Manuel Antonio Cortez Araya to purchase the Pibe 1 - 20 mining claims. The Pibe claims are located in Sierra la Chinchilla, community of Vallenar, Province of Huasco, Region of Atacama; they cover 200 hectares with UTM coordinates: East 348,500,000, North 6,843,300,000. The option to purchase has a term of 36 months, requiring us to make semi-annual payments totaling \$500,000. We made our first payment of \$40,000 on December 12, 2011.

The claims are also a subject to a 1.5% royalty on the net proceeds that we receive from the processor to a maximum of \$1,000,000 with no monthly minimum. The payments are due once exploitation begins. We have not yet exploited the claim.

VETA NEGRA AND EXON CLAIMS

On June 30, 2011, we entered into an agreement with Minera Farellon to acquire its options to purchase the Veta Negra and Exon mining claims and the Trixy exploration claims for \$107,500. Under the terms of the option, we agreed to transfer our interest in several generative claims with the net book value of \$4,504. The claims are subject to a 1.5% royalty on the net sales of minerals extracted to a total of \$500,000. The royalty payments are due monthly once exploitation begins. At January 31, 2012, we paid \$10,000 in option payments and capitalized an additional \$8,480 as cost of transferred generative claims.

Location and means of access

The Veta Negra property is accessed from Vallenar by driving the Relincho, San Antonio, Los Morteros road east out of Vallenar along the Quebrada Jilgeuro Canyon to the 21km marker (before one reaches the village of San Antonio), there is black spray paint on rocks by the side of the road indicating the way to the Veta Negra and Exon mines at the UTM coordinates: East 338,097, North 6,839,203 at an altitude of 1,079 m above sea level. At this point turn north and drive for approximately 4 km until arriving at the Veta Negra artisanal mine.

The Veta Negra property is located approximately 25km from the Empresa Nacional de Mineria (ENAMI) crushing and processing facility.

Description

The Veta Negra property is a copper-gold project that lies in the Candelaria IOCG belt in the Chilean Coastal Cordillera. The Mateo property has undergone limited modern exploration, in the form of near surface artisanal mining. Mineralization occurs in tabular mantos or veins which trend approximately North-South through the property. There are 3 recognized mantos of approximately 4-6m in thickness, the longest of which extends for 2km on surface. The depth to which these mantos extend is unknown at this time. Supergene copper and gold mineralization within these mantos is very conspicuous as chrysocolla, malachite, atacamite, chalcocite, and minor cuprite. Sampling and mapping has been undertaken throughout the property

Exploration history

The Veta Negra property has been artisanally mined on the two mining concessions on the property, the Veta Negra 1-8 and Exxon 1-4 concessions. Many small pits and excavations on the property that do not have records of tonnage or grade are evident all along the surface traces of the exposed mantos.

Geology

The mineralization on the Veta Negra property is hosted in the middle Cretaceous Cerrillos formation composed of brecciated, flow, tuff, microcrystalline andesite, arenites and conglomerates. Abundant copper oxide mineralization is found on surface in distinct veins or 'mantos' deposited at the upper contact of a black altered andesite and an overlying vesicular iron oxidized andesite (some vesicular volcanics in the area exhibit hornfel metamorphic facies).

Primary structures on the Veta Negra property are made up of regional scale Cretaceous extension faults which predominantly dip to the East at 30-50 degrees. These faults likely provided accommodation space and fluid pathways along contacts of the Cerrillos volcanic units. There is also evidence of anticline structures which are not fully understood and later dip slip fault offsets seen where the mantos exhibit minor offset along strike.



Younger upper Cretaceous – Eocene intermediate composition Granodiorites and Monzonites are found in the Eastern and Northern region of the Veta Negra claim in contact with the Cerrillos volcanics to the South and West. These later units may have provided the hydrothermal heat and fluid source to produce mineralization which could have been injected into the faulted Cerrillos volcanics.

Beyond the claim boundaries to the West lies the lower Cretaceous Pabellon and Totoralillo bioclastic carbonates, volcanic and conglomerate formations. Beyond these formations – a few kilometers still - lies the Jurassic - lower Cretaceous Punta Del Cobre or Bandurrias formation composed of Dacites, andesites and carbonates.

Exploration (2011)

During June and July 2011 we carried out a preliminary exploration program on the Veta Negra property. As a result of the program we discovered a defined and continuous copper mineralized manto continuing on from the main manto previously known to exist. At the conclusion of this program three mantos were traced on surface, one manto, the East Manto, was traced for 1.9km on surface before becoming buried by surface rock, a second manto, the West Manto, was traced for a one kilometer strike length and a third manto, the Far West Manto, was traced for a 500 metre strike length.

During this program, 65 reconnaissance samples were collected along the strike length of these three mantos. Table 12 summarizes the significant assay results.

Sample ID	Easting	Northing	Au g/t	Cu %	Manto
200903	348488	6842508	0.16	1.01	East Manto
200932	348335	6843938	0.08	1.03	East Manto
200925	348440	6843689	0.43	1.08	East Manto
200913	348690	6842997	0.33	1.62	East Manto
200928	348522	6843441	0.19	1.68	East Manto
200943	348093	6844433	0.17	1.9	East Manto
200931	348349	6843900	0.2	1.91	East Manto
200905	348653	6842700	0.93	2.69	East Manto
200904	348545	6842549	0.20	3.56	East Manto
200958	347107	6844288	0	1.19	undefined
200957	347206	6843278	0.15	2.13	undefined
200908	348644	6841365	0.33	4.48	undefined
200961	346021	6843847	0.07	1.87	Far West Manto
200939	347947	6843726	0.35	1.11	West Manto
200921	348146	6843366	0.59	1.25	West Manto
200924	348183	6843307	0.19	1.3	West Manto
200937	348068	6843553	0.92	1.75	West Manto
200911	347927	6843510	0.14	1.84	West Manto
200938	348004	6843660	0.09	2.09	West Manto

Below Figure 9 illustrates the Veta Negra geology and the 2011 reconnaissance sample percent copper assay ranges:

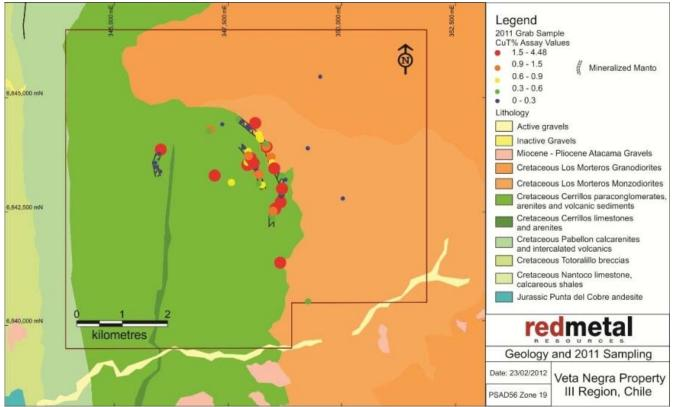


Figure 9: Veta Negra Geology

Generative claims

As an exploration company, from time to time we will stake, purchase or option claims to allow ourselves the time and access to fully consider the geological potential of the claims. This allows us to generate new properties in areas that have not been explored. We have conducted groundwork on numerous generative claims of interest to us in the areas of our active properties. We have acquired several of these claims, have options to acquire others, and have staked claims in the same areas. We continue to compile data on and review other claims and discuss terms with various owners.

Abandoned claims

During the year ended January 31, 2012, we wrote off certain mineral claims with a paid cost of \$15,471 and capitalized non-cash expenditures of \$2,433 as we decided not to pursue exploration of the claims. We did not write off any acquisition costs during the year ended January 31, 2011.

Competition

The mineral exploration business is an extremely competitive industry. We are competing with many other exploration companies looking for minerals. We are one of the smallest exploration companies and a very small participant in the mineral exploration business. Being a junior mineral exploration company, we compete with other similar companies for financing and joint venture partners, and for resources such as professional geologists, camp staff, helicopters and mineral exploration contractors and supplies.

Raw materials

The raw materials for our exploration programs include camp equipment, hand exploration tools, sample bags, first aid supplies, groceries and propane. All of these types of materials are readily available from a variety of local suppliers.



Dependence on major customers

We have no customers. Our first customer likely will be ENAMI, which refines and smelts copper from the ore that it buys from Chile's small- and medium-scale miners. ENAMI is located in Vallenar. We could also deliver our ore to the Dos Amigos heap leach facility located approximately fifty kilometers south of Vallenar in Domeyko.

Patents/Trademarks/Licenses/Franchises/Concessions/Royalty agreements/Labor Contracts

We have no intellectual property such as patents or trademarks, and, other than the royalties that we must pay if we begin to exploit our Chilean properties, no royalty agreements or labor contracts.

Government controls and regulations

We are not required to obtain permits or submit operational plans in order to conduct exploration on our properties. The mining business, however, is subject to various levels of government controls and regulations, which are supplemented and revised from time to time. We cannot predict what additional legislation or revisions might be proposed that could affect our business or when any proposals, if enacted, might become effective. Such changes, however, could require more operating capital and expenditures and could prevent or delay some of our operations.

The various levels of government controls and regulations address, among other things, the environmental impact of mining and mineral processing operations. For mining and processing, legislation and regulations in various jurisdictions establish performance standards, air and water quality emission standards and other design or operational requirements for various components of operations, including health and safety standards. Legislation and regulations also establish requirements for decommissioning, reclaiming and rehabilitating mining properties following the cessation of operations, and may require that some former mining properties be managed for long periods of time. As we are not mining or processing, and are unlikely to for some years, we have not investigated these regulations.

None of the exploration work that we have completed to date requires an environmental permit. We must repair any damage done to the land during exploration. Some of our claims are within the boundaries of a national park. According to the Mining Code of Chile, we will have to get written authorization from the government to mine or complete any exploration work within the park boundaries. We submitted an application to the government in December 2011 to explore within the park boundaries. We expect to be given an answer to this application in April.

If our operations in Chile become profitable, any earnings that we remit abroad will be subject to Chilean withholding tax.

We believe that we are in substantial compliance with all material government controls and regulations at each of our mineral claims.

Costs and effects of compliance with environmental laws

We have incurred no costs to date for compliance with environmental laws for our exploration programs on any of our claims.

Expenditures on research and development

We have incurred no research or development costs since our inception on January 10, 2005.

Number of total employees and number of full-time employees

Red Metal does not have any employees. Caitlin Jeffs and Michael Thompson, both of whom are directors and officers, and John da Costa, who is an officer, all provide their services to the company as independent consultants. Polymet retains Kevin Mitchell, who is Polymet's legal representative and manager in Chile, two administrative employees, and one assistant geologist. We contract for the services of geologists, prospectors and other consultants as we require them to conduct our exploration programs.



ITEM 1A: RISK FACTORS

IN ADDITION TO THE FACTORS DISCUSSED ELSEWHERE IN THIS ANNUAL REPORT, THE FOLLOWING RISKS AND UNCERTAINTIES COULD MATERIALLY ADVERSELY AFFECT OUR BUSINESS, FINANCIAL CONDITION AND RESULTS OF OPERATIONS. ADDITIONAL RISKS AND UNCERTAINTIES NOT PRESENTLY KNOWN TO US OR THAT WE CURRENTLY DEEM IMMATERIAL ALSO MAY IMPAIR OUR BUSINESS OPERATIONS AND FINANCIAL CONDITION.

During the fiscal years ended January 31, 2011 and 2012 we earned no royalty revenue while our operating expenses totalled \$2,928,188 and \$672,618, respectively. If we do not find sources of financing as and when we need them, we may be required to cease our operations.

Mineral exploration and development are very expensive. During the fiscal year that ended on January 31, 2012, we earned no royalty revenue while our operating expenses totalled \$2,928,188. During the fiscal year that ended on January 31, 2011 we earned no royalty revenue while our operating expenses totalled \$672,618. This resulted in a total accumulated loss of \$5,985,007 since inception. As of January 31, 2012 we had cash of \$24,467. Since our inception we have sold our securities and borrowed money to fund our operations. Our ability to continue our operations, including exploring and developing our properties, will depend on our ability to generate operating revenue, obtain additional financing, or enter into joint venture agreements. Until we earn enough revenue to support our operations, which may never happen, we will continue to be dependent on loans and sales of our equity or debt securities to continue our development and exploration activities. If we do not find sources of financing as and when we need them, we may be required to severely curtail, or even to cease, our operations.

Our auditors have expressed substantial doubt about our ability to continue as a going concern; as a result we could have difficulty finding additional financing.

Our financial statements have been prepared assuming that we will continue as a going concern. Except for approximately \$16,000 of royalty income that we received during the 2009 fiscal year from Minera Farellón, we have not generated any revenue since inception and have accumulated losses. As a result, our auditors have expressed substantial doubt about our ability to continue as a going concern. Our ability to continue our operations depends on our ability to complete equity or debt financings as we need capital or generate profitable operations. Such financings may not be available or may not be available on reasonable terms. Our financial statements do not include any adjustments that could result from the outcome of this uncertainty.

Unfavorable economic conditions may have a material adverse effect on us since raising capital to continue our operations could be more difficult.

The recent credit crisis and related turmoil in the global financial system had an impact on our business and financial position, and a similar financial crisis in the future may also impact us. Depending upon the ultimate severity and duration of any economic downturn, the resulting effects on Red Metal could be materially adverse if it is unable to raise the working capital required to carry out its business plan.

Our business was formed in January 2005 and our operations, to date, have earned only minimal revenues. Due to the high costs of acquiring and exploring claims, we may never be profitable. We expect to continue to incur operating losses during the next 12 months.

We were incorporated on January 10, 2005 and to date have been involved primarily in organizational activities, acquiring and exploring mineral claims and obtaining financing. We have earned minimal revenues and we are not profitable. Whether we will be successful as a mining company must be considered in light of the costs, difficulties, complications and delays associated with our proposed exploration programs. These potential problems include, but are not limited to, finding claims with mineral deposits that can be cost-effectively mined, the costs associated with acquiring the properties and the unavailability of human or equipment resources. We have a very short history and had no more than minimal operations until April 25, 2008 when we acquired the mining claims known as Farellon Alto 1 - 8 in Chile. We cannot assure you that we will ever generate significant revenue from our operations or realize a profit. We expect to continue to incur operating losses during the next 12 months.



Our joint development and operating arrangements may not be successful.

We have in the past, and may in the future, enter into joint venture arrangements in order to share the risks and costs of developing and operating properties. In a typical joint venture arrangement, the partners own a proportionate share of the assets, are entitled to indemnification from each other and are only responsible for any future liabilities in proportion to their interest in the joint venture. If a party fails to perform its obligations under a joint venture agreement, we could incur liabilities and losses in excess of our pro-rata share of the joint venture. We make investments in exploration and development projects that may have to be written off in the event we do not proceed to a commercially viable mining operation.

Our joint venture agreements may not always be successful. For example, on March 14, 2011, our subsidiary, Minera Polymet, granted to Revonergy Inc. the right to earn a 50% joint venture interest in the Perth property. However, Revonergy decided not to exercise that right and the agreement has been terminated.

In some instances members of the board of directors or an officer may be liable for losses incurred by holders of our common stock. If a shareholder were to prevail in such an action in the U.S., it may be difficult for the shareholder to enforce the judgment against any of our directors or officers, who are not U.S. residents.

In certain instances, such as trading securities based on material non-public information, a director may incur liability to shareholders for losses sustained by the shareholders as a result of the director's or officer's illegal or negligent activity. However, all of our directors and officers live and maintain a substantial portion of their assets outside the U.S. As a result it may be difficult or impossible to effect service of process within the U.S. upon these directors and officers or to enforce in the courts any judgment obtained here against them predicated upon any civil liability provisions of the U.S. federal securities laws.

Foreign courts may not entertain original actions predicated solely upon U.S. federal securities laws against these directors; and judgments predicated upon any civil liability provisions of the U.S. federal securities laws may not be directly enforceable in foreign countries.

As a result of the foregoing, it may be difficult or impossible for a shareholder to recover from any of these directors or officers if, in fact, the shareholder is damaged as a result of the negligent or illegal activity of an officer or director.

Mineral exploration is highly speculative and risky; we might not find mineral deposits that can be extracted cost effectively on our claims.

Exploration for mineral deposits is a speculative venture involving substantial risk. Problems such as unusual and unexpected rock formations often result in unsuccessful exploration efforts. We cannot assure you that our claims contain mineral deposits that can be extracted cost effectively.

Mineral exploration is hazardous. We could incur liability or damages as we conduct our business due to the dangers inherent in mineral exploration.

The search for minerals is hazardous. We could become liable for hazards such as pollution, cave-ins and other hazards against which we cannot insure or against which we may elect not to insure. We have no insurance for these kinds of hazards, nor do we expect to get such insurance for the foreseeable future. If we were to suffer from such a hazard, the costs of rectifying it could exceed our asset value and require that we liquidate our assets.

In the future we may be required to comply with government regulations affecting mineral exploration and exploitation, which could adversely affect our business, the results of our operations and our financial condition.

The mining business is subject to various levels of government control and regulation, which are supplemented and revised from time to time. We cannot predict what legislation or revisions might be proposed that could affect our business or when any such proposals, if enacted, might become effective. Our exploration activities are subject to laws and regulations governing worker safety, and, if we explore within the national park that is part of our Farellon property, protection of endangered and other special status species will likely require compliance with additional laws and regulations. The cost of complying with these regulations has not been burdensome to date, but if we mine our properties and process more than 5,000 tonnes of ore monthly, we will be required to submit an environmental impact study for review and approval by the federal environmental agency. We anticipate that the cost of such a study will be significant. If the study were to show too great an adverse impact on the environment, we might be unable to develop the property or we might have to engage in expensive remedial measures during or after developing the property, which could make production unprofitable. This requirement could materially adversely affect our business, the results of our operations and our financial condition if we were to proceed to mine a property or process ore on the property. We have no immediate or intermediate plans to process ore on any of our properties.

If we do not comply with applicable environmental and health and safety laws and regulations, we could be fined, enjoined from continuing our operations, and suffer other penalties. Although we make every attempt to comply with these laws and regulations, we cannot assure you that we have fully complied or will always fully comply with them.

We might not be able to market any minerals that we find on our mineral claims due to market factors that are beyond our control.

Even if we discover minerals that can be extracted cost-effectively, we may not be able to find a ready market for our minerals. Many factors beyond our control affect the marketability of minerals. These factors include market fluctuations, the proximity and capacity of natural resource markets and processing equipment, government regulations, including regulations relating to prices, taxes, royalties, land tenure, land use, importing and exporting minerals and environmental protection. We cannot accurately predict the effect of these factors, but any combination of these factors could result in an inadequate return on invested capital.

We are not certain that we can successfully compete in the mineral exploration business. We do not represent a significant presence in this industry.

The mineral exploration business is an extremely competitive industry. We are competing with many other exploration companies looking for minerals. We are one of the smallest exploration companies and we do not represent a significant presence in the mineral exploration business. Being a junior mineral exploration company, we compete with other similar companies for financing and joint venture partners, and for resources such as professional geologists, camp staff, helicopters and mineral exploration contractors and supplies. We may not have the means to compete successfully for these resources.

We conduct operations in a foreign jurisdiction, and are subject to certain risks that may limit or disrupt our business operations.

Our head office is in Canada and our mining operations are in Chile. Mining investments are subject to the risks normally associated with the conduct of any business in foreign countries including uncertain political and economic environments; wars, terrorism and civil disturbances; changes in laws or policies, including those relating to imports, exports, duties and currency; cancellation or renegotiation of contracts; royalty and tax increases or other claims by government entities, including retroactive claims; risk of expropriation and nationalization; delays in obtaining or the inability to obtain or maintain necessary governmental permits; currency fluctuations; restrictions on the ability of local operating companies to sell gold, copper or other minerals offshore for U.S. dollars, and on the ability of such companies to hold U.S. dollars or other foreign currencies in offshore bank accounts; import and export regulations, including restrictions on the export of gold, copper or other minerals; limitations on the repatriation of earnings; and increased financing costs.



These risks could limit or disrupt our exploration programs, cause us to lose our interests in our mineral claims, restrict the movement of funds, cause us to spend more than we expected, deprive us of contract rights or result in our operations being nationalized or expropriated without fair compensation, and could materially adversely affect our financial position or the results of our operations. If a dispute arises from our activities in Chile, we could be subject to the exclusive jurisdiction of courts outside North America, which could adversely affect the outcome of the dispute.

While we take the steps we believe are necessary to maintain legal ownership of our claims, title to mineral claims may be invalidated for a number of reasons, including errors in the transfer history or our acquisition of a claim we believed, after appropriate due diligence investigation, to be valid, but in fact, wasn't. If ownership of our claims was ultimately determined to be invalid, our business and prospects would likely be materially and adversely affected.

Our ability to realize a return on our investment in mineral claims depends upon whether we maintain the legal ownership of the claims. Title to mineral claims involves risks inherent in the process of determining the validity of claims and the ambiguous transfer history characteristic of many mineral claims. We take a number of steps to protect the legal ownership of our claims, including having our contracts and deeds notarized, recording these documents with the registry of mines and publishing them in the mining bulletin. We also review the mining bulletin regularly to determine whether other parties have staked claims over our ground. However, none of these steps guarantees that another party could not challenge our right to a claim. Any such challenge could be costly to defend and, if we lost our claim, our business and prospects would likely be materially and adversely affected.

We cannot guarantee that any of our pedimento claims will convert to mensura claims.

Some of our exploration claims (pedimentos) are still in the registration process. We cannot guarantee that any of our pedimento claims will convert to mining claims (mensuras). Some of our pedimentos may have been staked over other owners' claims, as permitted by the Chilean mining code. The pedimento with the earliest filing date takes precedence providing the claim holder maintains its claim in accordance with the mining code and the applicable regulations. Our pedimento rights in these claims will not crystallize unless the owners of the underlying claims fail to pay their taxes or otherwise forfeit their interests in their claims. We will exercise any right that we acquire through forfeiture only if the ground remains of interest to us.

We sometimes hold a significant portion of our cash in United States dollars, which could weaken our purchasing power in other currencies and limit our ability to conduct our exploration programs.

Currency fluctuations could affect the costs of our operations and affect our operating results and cash flows. Gold and copper are sold throughout the world based principally on the U.S. dollar price, but most of our operating expenses are incurred in local currencies, such as the Canadian dollar and the Chilean peso. The appreciation of other currencies against the U.S. dollar can increase the costs of our operations.

We sometimes hold a significant portion of our cash in U.S. dollars. Currency exchange rate fluctuations can result in conversion gains and losses and diminish the value of our U.S. dollars. If the U.S. dollar declined significantly against the Canadian dollar or the Chilean peso, our U.S.-dollar purchasing power in Canadian dollars and Chilean pesos would also significantly decline and we would not be able to afford to conduct our mineral exploration programs. We have not entered into derivative instruments to offset the impact of foreign exchange fluctuations.

Because our directors are not independent they can make and control corporate decisions that may be disadvantageous to other common shareholders.

Our securities are not listed on a national securities exchange or quoted on an inter-dealer quotation system that requires that directors be independent. Using the definition of "independent" in Section 803 of the Rules of the NYSE Amex, we have determined that none of our directors are independent. Our directors have a significant influence in determining the outcome of all corporate transactions or other matters, including mergers, consolidations, and the sale of all or substantially all of our assets. They also have the power to prevent or cause a change in control. The interests of our directors may differ from the interests of the other stockholders and thus result in corporate decisions that are disadvantageous to other shareholders.

We do not expect to declare or pay dividends in the foreseeable future.

We have never paid cash dividends on our common stock and have no plans to do so in the foreseeable future. We intend to retain any earnings to develop, carry on, and expand our business.

"Penny stock" rules may make buying or selling our common stock difficult, and severely limit its marketability and liquidity.

Trading in shares of our common stock is subject to regulations adopted by the SEC commonly known as the "penny stock" rules. The additional burdens imposed upon broker-dealers by the penny stock rules could discourage broker-dealers from participating in transactions involving shares of our common stock, which could severely limit its marketability and liquidity. Under the penny stock rules, broker-dealers participating in penny-stock transactions must first deliver to their customer a risk disclosure document describing the risks associated with penny stocks, the broker-dealer's duties in selling the stock, the customer's rights and remedies, and certain market and other information. The broker-dealer must determine the customer's suitability for penny- stock transactions based on the customer's financial situation, investment experience and objectives. Broker-dealers must also disclose these restrictions in writing to the customer, obtain specific written consent from the customer, and provide monthly account statements to the customer. The effect of these restrictions can decrease broker-dealers' willingness to make a market in our shares of common stock, decrease the liquidity of our common stock, and increase transaction costs for sales and purchases of our common stock as compared to other securities.

ITEM 1B: UNRESOLVED STAFF COMMENTS

As a smaller reporting company we are not required to provide this information.

ITEM 2: PROPERTIES

Our executive offices are located at 195 Park Avenue, Thunder Bay, Ontario, Canada, P7B 1B9. Our president, Caitlin Jeffs, provides this space free of charge although she is under no obligation to do so. We also have a field and administrative office in Vallenar, Chile, which we rent from month to month at the rate of 550,000 Chilean pesos (approximately \$1,000) per month. We believe that these properties are suitable and adequate for our business operations.

We have assembled interests in four mineral properties in Chile-the Farellon, Perth, Mateo, and Veta Negra-which we have described above in Item 1.

ITEM 3: LEGAL PROCEEDINGS

We are not a party to any pending legal proceedings and, to the best of our knowledge, none of our property or assets are the subject of any pending legal proceedings.

ITEM 4: MINE SAFETY DISCLOSURES

Not applicable.

ITEM 5: MARKET FOR REGISTRANT'S COMMON EQUITY, RELATED STOCKHOLDER MATTERS AND ISSUER PURCHASES OF EQUITY SECURITIES

Our common stock was quoted under the symbol RMES on the Pink Sheets from November 19, 2009 to November 21, 2010, and on the OTC Bulletin Board since September 21, 2010. From September 16, 2008 to November 19, 2009 our common stock was quoted on the OTC Bulletin Board under the symbol RMET. From January 16, 2007 to September 16, 2008, our symbol was RLKX. Table 13 presents the range of high and low bid quotes of our common stock for each quarter for the last two fiscal years as reported by the Pink OTC Markets. The bid prices represent inter-dealer quotations, without adjustments for retail mark-ups, markdowns or commissions and may not necessarily represent actual transactions.

Table 13: High and low bids

	High	Low
Fiscal year ended January 31, 2012		
First quarter	\$ 0.45 \$	0.25
Second quarter	\$ 0.45 \$	0.37
Third quarter	\$ 0.58 \$	0.36
Fourth quarter	\$ 0.52 \$	0.42
Fiscal year ended January 31, 2011		
First quarter	\$ 0.50 \$	0.20
Second quarter	\$ 0.50 \$	0.40
Third quarter	\$ 0.50 \$	0.20
Fourth quarter	\$ 0.40 \$	0.25

As of March 13, 2012 we had approximately 74 shareholders of record which includes the number of shareholders provided to us by our transfer agent as well as the holders included on the securities position report provided to us by Depositary Trust & Clearing Corporation. This number does not include an indeterminate number of shareholders whose shares are held by brokers in street name. Our transfer agent is Empire Stock Transfer, 1859 Whitney Mesa Dr. Henderson, Nevada, 89014 and their phone number is 702-818-5898.

Dividends

We have not paid any cash dividends on our common stock since our inception and do not anticipate paying any cash dividends in the foreseeable future. We plan to retain our earnings, if any, to provide funds for the expansion of our business.

Securities Authorized for Issuance under Equity Compensation Plans

Table 14 provides information as of January 31, 2012, regarding the compensation plan (2011 Equity Incentive Plan) under which equity securities of Red Metal are authorized for issuance.

Table 14. Equity compensation plans

			Number of securities remaining available	
	Number of securities to be issued upon exercise of	Weighted-average exercise price of	for future issuance under equity	
	outstanding options, warrants and rights	outstanding options, warrants and rights	compensation plans (excluding securities	
			reflected in column (a))	
Plan category	(a)	(b)	(c)	
Equity compensation plans not approved by security holders	1,040,000	\$0.50	560,000	

Recent Issuances of Unregistered Securities

On January 19, 2010, two-year warrants were issued to investors to purchase 250,000 shares of Red Metal's common stock at an exercise price of \$0.30. During the last quarter of our fiscal year, these holders exercised their warrants resulting in the issuance of 200,000 shares of our common stock on November 28, 2011 and 50,000 shares of our common stock on January 26, 2012, and net proceeds of approximately \$75,000.

We sold these securities to non-US persons in offshore transactions, relying on the registration exemption in Rule 903 of Regulation S promulgated under the Securities Act of 1933, as amended. We did not engage in any directed selling efforts in the United States, and each investor represented to us that the investor was not a U.S. person and was not acquiring the stock for the account or benefit of a U.S. person.

ITEM 6: SELECTED FINANCIAL DATA.

As a smaller reporting company we are not required to provide this information.

ITEM 7: MANAGEMENT'S DISCUSSION AND ANALYSIS OF FINANCIAL CONDITION AND RESULTS OF OPERATIONS

Overview

Red Metal is a mineral exploration company engaged in locating, and eventually developing, mineral resources in Chile. Our business strategy is to identify, acquire and explore prospective mineral claims with a view to either developing them ourselves or, more likely, finding a joint venture partner with the mining experience and financial means to undertake the development. All of our claims are in the Candelaria IOCG belt in the Chilean Coastal Cordillera.

We have no revenue-generating operations and are dependent upon the equity markets for our working capital. Despite the current market volatility, prices of copper and gold overall are moving in a positive direction and we are optimistic that we can raise equity capital under these market conditions. We completed an offering of 6,723,333 units on April 7, 2011 at \$0.30 per unit. Each unit consisted of one share of our common stock and one warrant for the purchase of one share of common stock exercisable at \$0.50 per share for two years. We realized net cash proceeds of \$1,862,462 from this offering and the payment of \$130,000 in debt.

On September 2, 2011 we adopted the Red Metal Resources Ltd. 2011 Equity Incentive Plan and reserved 1,600,000 shares of our common stock for awards under the Plan. On the same day we issued options to purchase 1,040,000 shares of our common stock to directors, officers, employees and consultants who provide services to Red Metal. The options have an exercise price of \$0.50 per share and a term of 2 years.

Consistent with our historical practices, we continue to monitor our costs in Chile by reviewing our mineral claims to determine whether they possess the geological indicators to economically justify the capital to maintain or explore them. Currently, we have four employees in Chile and engage part time assistants during our exploration programs. Most of our support — such as, vehicles, office and equipment — is supplied under short-term contracts. The only long-term commitments that we have are for royalty payments on four of our mineral claims – Farellon, Che, Veta Negra and Pibe. These royalties are payable once exploitation begins. Two of the above claims – Veta Negra and Pibe – have option payments payable during the next three years under the option to purchase contracts.

Please refer to section 'Unproved Mineral Properties' under Item 1 of this report for detailed description of our unproved mineral assets and associated exploration campaigns.

The cost and timing of all planned exploration programs are subject to the availability of qualified mining personnel, such as consulting geologists and geo-technicians, and drillers and drilling equipment. Although Chile has a well-trained and qualified mining workforce from which to draw and few early-stage companies such as Red Metal are competing for the available resources, if we are unable to find the personnel and equipment that we need when we need them and at the prices that we have estimated today, we might have to revise or postpone our plans.

Results of operations

SUMMARY OF FINANCIAL CONDITION

Table 15 summarizes and compares our financial condition at January 31, 2012 to the year-ended January 31, 2011.

Table 15:	Comparison	of financial	condition
-----------	------------	--------------	-----------

		anuary 31, 2012	Janu	ary 31, 2011
Working capital deficit	\$	(1,401,135)	\$	(866,179)
Current assets	\$	69,623	\$	46,227
Unproved mineral properties	\$	796,828	\$	662,029
Total liabilities	\$	1,470,758	\$	912,406
Common stock and additional paid in capital	\$	5,483,934	\$	2,923,517
Deficit	\$	(5,985,007)	\$	(3,056,819)

COMPARISON OF PRIOR QUARTERLY RESULTS

Table 16 and Table 17 present selected financial information for each of the past eight quarters.

 Table 16: Summary of quarterly results (2012)

	April 30, 2011		July 31, 2011	October 31, 2011	January 31, 2012
Revenue		-	-	-	_
Net loss	\$	(285,276)	\$ (782,841)	\$ (1,285,535)	\$ (574,536)
Basic and diluted loss per share	\$	(0.02)	\$ (0.05)	\$ (0.08)	\$ (0.03)

Table 17: Summary of quarterly results (2011)

	April 30, 2010	July 31, 2010	October 31, 2010	J	anuary 31, 2011
Revenue	 -	-	-		_
Net loss	\$ (196,851)	\$ (118,279)	\$ (154,436)	\$	(203,052)
Basic and diluted loss per share	\$ (0.02)	\$ (0.01)	\$ (0.02)	\$	(0.02)

During the quarters ended July 31, 2011, October 31, 2011, and January 31, 2012 we experienced substantially higher operating expenses mainly due to the drilling program on the Farellon property and exploration campaigns on other properties, including associated travel and geological consulting expenses, which we incurred between May and September 2011, and subsequent data analysis. During the quarter ended October 31, 2011, we granted 1,040,000 stock options to certain directors, employees, and consultants that resulted in a non-cash expense of \$527,318, increasing our net loss. During the quarter ended January 31, 2012, we began the due diligence review to potentially list our shares on the TSX Venture Exchange that resulted in higher legal costs.

Selected Financial Results

YEARS ENDED JANUARY 31, 2012 AND JANUARY 31, 2011

Our operating results for the years ended January 31, 2012 and 2011 and the changes in our operating results between those periods are summarized in Table 18.

Table 18: Changes in operating results

	Year ended January 31,							
	2012		2011	2012 and 2011				
Operating Expenses:								
Administration	\$ 44,056	\$	87,382	\$	(43,326)			
Advertising and promotion	202,125		111,835		90,290			
Automobile	30,769		24,124		6,645			
Bank charges	6,374		5,554		820			
Consulting fees	318,914		173,738		145,176			
Interest on current debt	104,314		37,466		66,848			
IVA Expense	33,780		-		33,780			
Mineral exploration costs	1,156,868		22,193		1,134,675			
Office	25,631		8,084		17,547			
Professional development	-		5,116		(5,116)			
Professional fees	225,858		111,878		113,980			
Rent	13,582		12,980		602			
Regulatory	28,433		15,000		13,433			
Travel and entertainment	96,014		50,455		45,559			
Salaries, wages and benefits	84,029		6,487		77,542			
Stock based compensation	527,318		-		527,318			
Foreign exchange loss	14,653		326		14,327			
Write-down of unproved mineral properties	15,470		-		15,470			
Net loss	\$ 2,928,188	\$	672,618	\$	2,255,570			

Operating expenses. Our operating expenses increased by \$2,255,570, or 335%, from \$672,618 for the year ended January 31, 2011 to \$2,928,188 for the year ended January 31, 2012.

The most significant year-to-date changes were:

- We restructured our administrative operations, which resulted in savings of \$43,326 for the year ended January 31, 2012, compared to the year ended January 31, 2011
- We completed a drilling program on our Farellon property and accomplished exploration campaigns on our Mateo and Veta Negra properties, which resulted in an increase of
- \$1,134,675, or 5,112%, in mineral exploration expenses for the year ended January 31, 2012.
- During the year ended January 31, 2012 we hired four assistant geotechnicians and additional office staff to keep up with the increased workload. This resulted in an increase of \$77,542, or 1,195%, in salary and wage expense for the year ended January 31, 2012.
- Our travel and entertainment expenses increased from \$50,455 to \$96,014, or 90%, for the year ended January 31, 2012. This increase was mainly associated
 with travel time incurred by consulting geologists during the drilling programs that were undertaken during the period. These travel expenditures were budgeted
 under the exploration campaign.
- Due to higher accounting and financial advisory requirements we incurred \$318,914 in consulting fees during the year ended January 31, 2012, an increase of \$145,176, or 84% over the prior year.
- During the year ended January 31, 2012, we completed a private equity financing and prepared and filed a registration statement on form S-1, which resulted in an increase in our professional and legal fees of \$113,980, or 102%, for the period, and an increase in regulatory fees of \$13,433, or 90%.
- During the year ended January 31, 2012, we expensed \$33,780 in Chilean value added tax charged on most operations in Chile.
- To continue with our operational plans and to raise awareness of the drilling programs we increased our advertising and promotion costs during the year ended January 31, 2012 by \$90,290, or 81%.
- During the year ended January 31, 2012, we expensed \$104,314 in interest on current debt, an increase of \$66,848, or 178%. This increase was associated with larger outstanding payables, mainly to related parties.
- On September 2, 2011 we adopted the Red Metal Resources Ltd. 2011 Equity Incentive Plan and granted 1,040,000 options to our officers, directors, and consultants. We recorded \$527,318 in employee stock option expense associated with these grants. We had no such expense during the year ended January 31, 2011.

Net loss. We had a net loss of \$2,928,188 for the year ended January 31, 2012, compared to a net loss of \$672,618 for the year ended January 31, 2011. The increase in net loss during the periods was due to the expense associated with the drilling program on our Farellon property as well as the exploration programs on our Mateo and Veta Negra properties, which resulted in increased exploration, travel, automobile costs, Chilean value added taxes, and increased salaries and wages; compensation in the form of employee stock option grants that we issued in September 2011; and an increase in our advertising and promotion activities in order to raise awareness of our exploration activities and seek additional external financing, which resulted in increased advertising costs as well as increased consulting, professional and regulatory fees.

Liquidity

GOING CONCERN

The consolidated financial statements included in this annual report have been prepared on a going concern basis, which implies that we will continue to realize our assets and discharge our liabilities in the normal course of business. We have not generated any significant revenues from mineral sales since inception, have never paid any dividends and are unlikely to pay dividends or generate significant earnings in the immediate or foreseeable future. Our continuation as a going concern depends upon the continued financial support of our shareholders, our ability to obtain necessary debt or equity financing to continue operations, and the attainment of profitable operations. Our ability to achieve and maintain profitability and positive cash flow depends upon our ability to locate profitable mineral claims, generate revenue from mineral production and control our production costs. Based upon our current plans, we expect to incur operating losses in future periods, which we plan to mitigate by controlling our operating costs and sharing mineral exploration expenses through joint venture agreements. At January 31, 2012, we had a working capital deficit of \$1,401,135 and accumulated losses of \$5,985,007 since inception. These factors raise substantial doubt about our ability to continue as a going concern. We cannot assure you that we will be able to generate significant revenues in the future. Our consolidated financial statements do not give effect to any adjustments that would be necessary should we be unable to continue as a going concern and therefore be required to realize our assets and discharge our liabilities in other than the normal course of business and at amounts different from those reflected in our financial statements.

INTERNAL AND EXTERNAL SOURCES OF LIQUIDITY

To date we have funded our operations by selling our securities and borrowing funds, and, to a minor extent, from mining royalties.

Sources and uses of cash

YEARS ENDED JANUARY 31, 2012 AND 2011

Table 19 summarizes our sources and uses of cash for the years ended January 31, 2012 and 2011.

Table 19: Summary of sources and uses of cash

	January 31,				
	 2012		2011		
Net cash provided by financing activities	\$ 2,145,606	\$	244,890		
Net cash used in operating activities	(1,944,032)		(212,200)		
Net cash used in investing activities	(170,089)		(18,548)		
Effect of foreign currency exchange	 (15,673)		(13,438)		
Net increase (decrease) in cash	\$ 15,812	\$	704		

Net cash provided by financing activities.

During the year ended January 31, 2012, as part of the private offering completed on April 7, 2011, we issued 6,290,000 units at \$0.30 per unit for cash proceeds of \$1,828,100, net of \$58,900 in commissions paid to agents, and 433,333 units at \$0.30 per unit in payment of \$130,000 in debt. Each unit consists of one share of our common stock and a two-year warrant exercisable for one share of our common stock at \$0.50 per share. We received \$24,999 on exercise of a warrant for 83,333 shares at \$0.30 per share. See *Non-cash financing transactions* below.

During the year ended January 31, 2012 we borrowed \$101,000 from significant shareholders; \$62,389 Cdn (approximately \$62,220 US) from a company controlled by two directors; \$55,000 Cdn (approximately \$54,715) from a director; and \$78,500 US and \$10,000 Cdn (approximately \$10,454 US) from our CFO. We also repaid \$14,382 in loans including accrued interest and recognized foreign exchange adjustment on \$50,000 Cdn that we borrowed during the year ended January 31, 2011 from our CEO. See *Non-cash financing transactions* below.

During the year ended January 31, 2011, we issued 540,000 shares of our common stock to three subscribers for \$135,000, borrowed \$50,000 from a company owned by a significant shareholder; and borrowed \$10,000 US and \$50,000 Cdn (approximately \$49,890 US) from our director.

Non-cash financing transactions. During the year ended January 31, 2012, as part of the private offering completed on April 7, 2011, the Company's CEO converted loans in the amount of \$50,000 into 166,666 units and the Company's CFO converted loans in the amount of \$80,000 into 266,667 units. In addition, a significant shareholder elected to convert \$50,000 loan to exercise of a warrant for 166,667 shares at \$0.30 per share.

During the year ended January 31, 2011, we did not have any non-cash financing transactions.

Net cash used in operating activities.

During the year ended January 31, 2012, we used net cash of \$1,944,032 in operating activities. We used \$2,928,188 to cover operating costs and increased prepaids and other receivables by \$7,584. As part of our operating costs we recorded a non-cash employee stock based compensation expense of \$527,318. These uses of cash were offset by increases in trade accounts payable and accrued liabilities by \$10,018 and \$31,380, respectively; accounts payable to related parties of \$395,451 and accrued interest on our notes payable to related parties of \$8,996.

During the year ended January 31, 2011, we used net cash of \$212,200 in operating activities. We used \$672,618 to cover operating costs, increased prepaids and other receivables by \$20,397, and decreased our accrued liabilities by \$495. These uses of cash were offset by net increases in accounts payable of \$67,123, associated with of legal fees incurred in preparing and filing our form 10 and the amendments to it; accounts payable to related parties of \$410,429 for administration, consulting, advertising and promotion, mineral exploration, and travel expenses; and accrued interest on our notes payable to related parties of \$3,758.

Net cash used in investing activities.

During the year ended January 31, 2012, we spent \$150,269 on acquisition of mineral claims, options to acquire mineral claims, and on property taxes associated with our mineral claims.

During the year ended January 31, 2011, we spent \$18,548 on acquisition of mineral claims and on property taxes associated with our mineral claims.

Since inception through January 31, 2012, we have invested \$1,177,038 in acquiring our mineral claims and \$19,820 for acquisition of other capital assets.

Capital resources

Our ability to acquire and explore our Chilean claims is subject to our ability to obtain the necessary funding. We expect to raise funds through loans from private or affiliated persons and sales of our debt or equity securities. We have no committed sources of capital. If we are unable to raise funds as and when we need them, we may be required to curtail, or even to cease, our operations.

On April 7, 2011, we completed a private equity financing pursuant to which we received net cash proceeds after commissions, legal and closing fees of \$1,862,462 and we paid \$130,000 in debt. We paid the placement agent a cash commission of \$58,900 and issued a warrant to purchase 196,333 shares of our common stock. The securities offered were not registered under the Securities Act of 1933 and may not be offered or sold in the United States absent registration or an applicable exemption from the registration requirements. On May 13, 2011, we filed a registration statement on form S-1 to register 4,623,333 shares of our common stock, and 4,819,666 shares of our common stock underlying warrants which were a part of the above private equity financing.

Contingencies and commitments

We had no contingencies at January 31, 2012.

We have the following long-term contractual obligations and commitments:

Our commitments under the Farellon, Che, Veta Negra and Pibe contracts are the only contractual obligations that we have. Table 20 summarizes contractual obligations and commitments as of January 31, 2012 for the next five fiscal years.

Table 20: Contractual Obligations

	Payments due by period								
Ι			1 – 3 years		_				Total
	year			3	– 5 years	ye	ars *		
\$	147,500	\$	410,000	\$	-	\$	-	\$	557,500
					-		2,220,000		2,220,000
\$	147,500	\$	410,000	\$	-	\$	2,200,000	\$	2,777,500
	\$	\$ 147,500	year \$ 147,500 \$	year \$ 147,500 \$ 410,000	year 3 \$ 147,500 \$ 410,000 \$	year 3 – 5 years \$ 147,500 \$ 410,000 \$ -	year 3 – 5 years ye \$ 147,500 \$ 410,000 \$ - \$ -	year 3 – 5 years years * \$ 147,500 \$ 410,000 - \$ - 2,220,000	year 3 – 5 years years * \$ 147,500 \$ 410,000 \$ - \$ - \$ - 2,220,000

*The royalty payments are due once exploitation begins.

- *Farellon royalty*. We are committed to paying the vendor a royalty equal to 1.5% on the net sales of minerals extracted from the Farellon claims up to a total of \$600,000. The royalty payments are due monthly once exploitation begins and are subject to minimum payments of \$1,000 per month. We have no obligation to pay the royalty if we do not commence exploitation. As of the date of this report we have not commenced exploitation.
- Che royalty. We are committed to paying a royalty equal to 1% of the net sales of minerals extracted from the claims to a maximum of \$100,000 to the former owner. The royalty payments are due monthly once exploitation begins, and are not subject to minimum payments.
- Veta Negra option. On June 30, 2011, Minera Farellon agreed to sell us its option to purchase the Veta Negra and Exon claims for the total cash payment of \$107,500 (\$17,500 payable to Minera Farellon to exercise the option, and \$90,000 payable to the vendors). As of the date of this report, we must pay \$97,500 payable in two installments over 14 months to exercise the option. If we complete acquisition of the property we are committed to paying the vendor a royalty equal to 1.5% of the net sales of minerals extracted from the claims to a total maximum of \$500,000. The royalty can also be bought for \$500,000 at any time. The royalty payments are due monthly once exploitation begins, and are not subject to minimum payments.
- Pibe option. On November 25, 2011 we entered into an option agreement to purchase the Pibe 1 20 mining claims for the total cash payment of \$500,000. Under the option agreement we paid \$40,000 on December 12, 2011 and must pay \$460,000 in six installments over 36 months to exercise the option. If we complete acquisition of the property we are committed to paying the vendor a royalty equal to 1.5% of the net sales of minerals extracted from the claims to a total maximum of \$1,000,000. The payments are due once exploitation begins. We have not yet exploited the claim.

Equity financing

To generate working capital, between January 31, 2010 and February 29, 2012 we issued 7,513,333 shares of our common stock and warrants for the purchase of 7,459,666 shares to raise \$2,072,462 under Regulations S and D promulgated under the Securities Act of 1933.

Based on our operating plan, we anticipate incurring operating losses in the foreseeable future and will require additional equity capital to support our operations and develop our business plan. If we succeed in completing future equity financing, the issuance of additional shares will result in dilution to our existing shareholders.

Debt financing

On February 22, 2010, we borrowed US \$50,000 and issued a demand promissory note payable to the lender for the principal sum together with interest at 6% per annum. See *Related-party transactions* below.

On March 2, 2011, we borrowed US \$11,000 and issued a demand promissory note payable to the lender for the principal sum together with interest at 8% per annum. See *Related-party transactions* below.

On August 25, 2011, we borrowed US \$30,000 and issued a demand promissory note payable to the lender for the principal sum together with interest at 8% per annum. See *Related-party transactions* below.

On September 19, 2011, we borrowed Cdn \$62,389 (equivalent to US \$62,220) and issued a demand promissory note payable to the lender for the principal sum together with interest at 8% per annum. See *Related-party transactions* below.

On October 25, 2011, we borrowed US \$10,000 and issued a demand promissory note payable to the lender for the principal sum together with interest at 8% per annum. See *Related-party transactions below*.

On December 9, 2011, we borrowed Cdn \$25,000 (equivalent to US \$24,871) and issued a demand promissory note payable to the lender for the principal sum together with interest at 8% per annum. See *Related-party transactions below*.

On January 12, 2012, we borrowed Cdn \$30,000 (equivalent to US \$29,845) and issued a demand promissory note payable to the lender for the principal sum together with interest at 8% per annum. See *Related-party transactions below*.

On January 30, 2012, we borrowed US \$8,500 and issued a demand promissory note payable to the lender for the principal sum together with interest at 8% per annum. See *Related-party transactions below*.

Challenges and risks

We do not anticipate generating any revenue over the next twelve months. We plan to fund our operations through any combination of equity or debt financing from the sale of our securities, private loans, joint ventures or through the sale of part interest in our mineral properties. Although we have succeeded in raising funds as we have needed them, we cannot assure you that this will continue in the future. Many things, such as the continued general downturn, worldwide, of the economy or a significant decrease in the price of minerals, could affect the willingness of potential investors to invest in risky ventures such as ours. In addition to the Perth joint venture earn-in agreement, we may consider entering into a joint venture partnership with a more senior resource company to complete a mineral exploration program on other properties in Chile. If we enter into a joint venture arrangement, we would likely have to assign a percentage of our interest in our mineral claims to our joint venture partner in exchange for the funding.



Investments in and expenditures on mineral interests

Realization of our investments in mineral properties depends upon our maintaining legal ownership, producing from the properties or gainfully disposing of them.

Title to mineral claims involves risks inherent in the difficulties of determining the validity of claims as well as the potential for problems arising from the ambiguous conveyancing history characteristic of many mineral claims. Our contracts and deeds have been notarized, recorded in the registry of mines and published in the mining bulletin. We review the mining bulletin regularly to discover whether other parties have staked claims over our ground. We have discovered no such claims. To the best of our knowledge, we have taken the steps necessary to ensure that we have good title to our mineral claims.

Foreign exchange

We are subject to foreign exchange risk for transactions denominated in foreign currencies. Foreign currency risk arises from the fluctuation of foreign exchange rates and the degree of volatility of these rates relative to the United States dollar. We do not believe that we have any material risk due to foreign currency exchange.

Trends, events or uncertainties that may impact results of operations or liquidity

The economic crisis in the United States and the resulting economic uncertainty and market instability may make it harder for us to raise capital as and when we need it and have made it difficult for us to assess the impact of the crisis on our operations or liquidity and to determine if the prices we will receive on the sale of minerals will exceed the cost of mineral exploitation. If we are unable to raise cash, we may be required to cease our operations. Other than as discussed in this report, we know of no other trends, events or uncertainties that have or are reasonably likely to have a material impact on our short-term or long-term liquidity.

Off-balance sheet arrangements

We have no off-balance sheet arrangements and no non-consolidated, special-purpose entities.

Related-party transactions

Related-party transactions are disclosed in Item 13 on page 45 of this annual report.

Critical Accounting Estimates

The preparation of financial statements in conformity with U.S. Generally Accepted Accounting Principles requires management to make estimates and assumptions that affect certain of the reported amounts of assets and liabilities, disclosure of contingent assets and liabilities at the date of the financial statements and the reported amounts of revenues and expenses during the year. The Company regularly evaluates estimates and assumptions. The Company bases its estimates and assumptions on current facts, historical experience and various other factors it believes to be reasonable under the circumstances, the results of which form the basis for making judgments about the carrying values of assets and liabilities and the accrual of costs and expenses that are not readily apparent from other sources. The actual results experienced by the Company may differ materially and adversely from the Company's estimates. To the extent there are material differences between the estimates and the actual results, future results of operations will be affected. The most significant estimates with regard to these financial statements relate to carrying values of unproven mineral properties, determination of fair values of stock-based transactions, and deferred income tax rates.



Reclassifications

Certain comparative amounts in the accompanying consolidated financial statements have been reclassified to conform to the current year's presentation. These reclassifications had no effect on the consolidated results of operations or financial position for any year presented.

Financial instruments

Our financial instruments include cash, accounts receivable, accounts payable, accrued liabilities, accrued professional fees and accrued mineral property costs. The fair value of these financial instruments approximates their carrying values due to their short maturities.

Recently Adopted Accounting Guidance

The Company has reviewed recently issued accounting pronouncements and plans to adopt those that are applicable to it. We do not expect the adoption of these pronouncements to have a material impact on our financial position, results of operations or cash flows.

ITEM 7A: QUANTITATIVE AND QUALITATIVE DISCLOSURES ABOUT MARKET RISK

As a smaller reporting company we are not required to provide this information.

ITEM 8: FINANCIAL STATEMENTS AND SUPPLEMENTARY DATA

Index to Financial Statements

Page No.

Financial Statements	-
Report of Independent Registered Public Accounting Firm	F-1
Consolidated Balance Sheets as of January 31, 2012 and January 31, 2011	F-2
Consolidated Statements of Operations for the years ended January 31, 2012 and 2011, and the period	
from inception (January 10, 2005)	F-3
Consolidated Statement of Stockholders' Deficit for the period from January 10, 2005 (inception) to	
January 31, 2012	F-4
Consolidated Statements of Cash Flows for the years ended January 31, 2012 and 2011, and the period	
from inception (January 10, 2005)	F-5
Notes to Consolidated Financial Statements	F-6



VANCOUVER 1500 – 1140 W. Pender Street Vancouver, BC V6E 4G1 TEL 604.687.4747 | FAX 604.689.2778

TRI-CITIES 700 – 2755 Lougheed Hwy. Port Coquitlam, BC V3B 5Y9 TEL 604.941.8266 | FAX 604.941.0971

WHITE ROCK 301 – 1656 Martin Drive White Rock, BC V4A 6E7 TEL 604.531.1154 | FAX 604.538.2613 WWW.DMCL.CA

DALE MATHESON CARR-HILTON LABONTE LLP CHARTERED ACCOUNTANTS & BUSINESS ADVISORS

REPORT OF INDEPENDENT REGISTERED PUBLIC ACCOUNTING FIRM

To the Stockholders and Board of Directors of Red Metal Resources, Ltd:

We have audited the accompanying consolidated balance sheets of Red Metal Resources, Ltd. (the "Company") (an exploration stage company) as at January 31, 2012 and January 31, 2011 and the related consolidated statements of operations, stockholders' deficit and cash flows for the years then ended and the cumulative period from January 10, 2005 (inception) to January 31, 2012. These financial statements are the responsibility of the Company's management. Our responsibility is to express an opinion on these financial statements based on our audits.

We conducted our audits in accordance with the standards of the Public Company Accounting Oversight Board (United States). Those standards require that we plan and perform an audit to obtain reasonable assurance whether the financial statements are free of material misstatement. The Company is not required to have, nor were we engaged to perform, an audit of its internal control over financial reporting. Our audits included consideration of internal control over financial reporting as a basis for designing audit procedures that are appropriate in the circumstances, but not for the purpose of expressing an opinion on the effectiveness of the Company's internal control over financial reporting. Accordingly, we express no such opinion. An audit also includes examining, on a test basis, evidence supporting the amounts and disclosures in the financial statements. An audit also includes assessing the accounting principles used and significant estimates made by management, as well as evaluating the overall financial statement presentation. We believe that our audits provide a reasonable basis for our opinion.

In our opinion, based on our audits and the report of other auditors, these financial statements present fairly, in all material respects, the financial position of the Company as at January 31, 2012 and January 31, 2011 and the results of its operations and its cash flows for the years then ended and for the period from January 10, 2005 (inception) to January 31, 2012, in conformity with accounting principles generally accepted in the United States of America.

The accompanying consolidated financial statements have been prepared assuming that the Company will continue as a going concern. As discussed in Note 1 to the financial statements, the Company has not generated significant revenues since inception, has incurred losses in developing its business, and further losses are anticipated. The Company requires additional funds to meet its obligations and the costs of its operations. These factors raise substantial doubt about the Company's ability to continue as a going concern. Management's plans in this regard are described in Note 1. The financial statements do not include any adjustments that might result from the outcome of this uncertainty.

/s/DMCL

DALE MATHESON CARR-HILTON LABONTE LLP CHARTERED ACCOUNTANTS

Vancouver, Canada March 19, 2012

PARTNERSHIP OF:

VANCOUVER Robert J. Burkart, Inc. James F. Carr-Hilton Ltd. Kenneth P. Chong Inc. Alvin F. Dale Ltd. David J. Goertz, Inc. Barry S. Hartley, Inc. Reginald J. LaBonte Ltd. Robert J. Matheson, Inc. Rakesh I. Patel Inc. F.M. Yada FCA Inc. WHITE ROCK Michael K. Braun Inc. Peter J. Donaldson, Inc. TRI-CITIES G.D. Lee Inc. Fraser G. Ross, Ltd. Brian A. Shaw Inc.

RED METAL RESOURCES LTD. (AN EXPLORATION STAGE COMPANY) CONSOLIDATED BALANCE SHEETS

	Jan	uary 31, 2012	January 31, 2011		
ASSETS					
Current assets					
Cash	\$	24,467	\$	8,655	
Prepaids and other receivables	Ŷ	45,156	Ψ	37,572	
Fotal current assets		69,623		46,227	
Equipment		16,713			
Unproved mineral properties		796,828		662,029	
Total assets	\$	883,164	\$	708,256	
LIABILITIES AND STOCKHOLDERS' DEFICIT					
Current liabilities					
Accounts payable	\$	206,675	\$	196,657	
Accrued liabilities		121,701		91,990	
Due to related parties		905,562		510,111	
Notes payable to related party		236,820		113,648	
Total liabilities		1,470,758		912,400	
Stockholders' deficit					
Common stock, \$0.001 par value, authorized 500,000,000, 17,189,634 and 10,216,301 issued and outstanding at					
January 31, 2012 and January 31, 2011		17,190		10,21	
Additional paid in capital		5,466,744		2,913,30	
Deficit accumulated during the exploration stage		(5,985,007)		(3,056,819	
Accumulated other comprehensive loss		(86,521)		(70,84	
Total stockholders' deficit		(587,594)		(204,15	
Total liabilities and stockholders' deficit	\$	883,164	\$	708,250	

The accompanying notes are an integral part of these consolidated financial statements

RED METAL RESOURCES LTD. (AN EXPLORATION STAGE COMPANY) CONSOLIDATED STATEMENTS OF OPERATIONS

		Year ende January 3	From January 10, 2005 (Inception)		
		2012	2011	to Jar	nuary 31, 2012
Revenue					
Royalties	\$	- \$	-	\$	15,658
Operating expenses					
Administration		44,056	87,382		319,196
Advertising and promotion		202,125	111,835		527,235
Automobile		30,769	24,124		96,488
Bank charges		6,374	5,554		22,986
Consulting fees		318,914	173,738		785,262
Interest on current debt		104,314	37,466		213,108
IVA expense		33,780	-		33,780
Mineral exploration costs		1,156,868	22,193		1,905,250
Office		25,631	8,084		52,937
Professional development		-	5,116		5,116
Professional fees		225,858	111,878		694,137
Rent		13,582	12,980		55,275
Regulatory		28,433	15,000		77,079
Travel and entertainment		96,014	50,455		292,680
Salaries, wages and benefits		84,029	6,487		136,711
Stock based compensation		527,318	-		527,318
Foreign exchange loss		14,653	326		14,951
Write-down of unproved mineral properties		15,470	-		241,156
Total operating expenses		2,928,188	672,618		6,000,665
Net loss	\$	(2,928,188) \$	(672,618)	\$	(5,985,007)
Net loss per share - basic and diluted	\$	(0.10) \$	(0.07)		
nei 1055 per snare - Daste and undeu	¢	(0.19) \$	(0.07)	=	
Weighted average number of shares outstanding - basic and diluted		15,759,661	10,099,524	-	

The accompanying notes are an integral part of these consolidated financial statements

RED METAL RESOURCES LTD. (AN EXPLORATION STAGE COMPANY) CONSOLIDATED STATEMENT OF STOCKHOLDERS' DEFICIT FOR THE PERIOD FROM JANUARY 10, 2005 (INCEPTION) TO JANUARY 31, 2012

	Com	nmon Stock Issue	d Additional		Accumulated Other	
	Number of Shares	Amount	Paid-in Capital	Accumulated Deficit	Comprehensive Loss	Total
Balance at January 10, 2005 (Inception)	- \$	-	\$ -	\$-	\$-\$	-
Net loss	-	-	-	(825)	-	(825)
Balance at January 31, 2005	-	-	-	(825)	-	(825)
Common stock issued for cash Common stock adjustment	5,525,000 45	5,525	53,725	-	-	59,250
Donated services Net loss	-	-	3,000	(12,363)	-	3,000 (12,363)
Balance at January 31, 2006	5,525,045	5,525	56,725	(13,188)	-	49,062
Donated services Net loss	-	-	9,000	(43,885)	-	9,000 (43,885)
Balance at January 31, 2007	5,525,045	5,525	65,725	(57,073)	-	14,177
Donated services Return of common stock to treasury Common stock issued for cash	(1,750,000) 23,810	(1,750) 24	2,250 1,749 99,976	- - -	- - -	2,250 (1) 100,000
Net loss	-	-	-	(232,499)	-	(232,499)
Balance at January 31, 2008	3,798,855	3,799	169,700	(289,572)	-	(116,073)
Common stock issued for cash Net loss Foreign currency exchange loss	357,147	357	1,299,643	(1,383,884)	(21,594)	1,300,000 (1,383,884) (21,594)
	115000		1 1 50 0 10	(1.550.150)		
Balance at January 31, 2009	4,156,002	4,156	1,469,343	(1,673,456)	(21,594)	(221,551)
Common stock issued for cash Common stock issued for debt Net loss	1,678,572 3,841,727	1,678 3,843	160,822 1,148,675	(710,745)	-	162,500 1,152,518 (710,745)
Foreign currency exchange loss	-	-	-	-	(35,816)	(35,816)
Balance at January 31, 2010	9,676,301	9,677	2,778,840	(2,384,201)	(57,410)	346,906
Common stock issued for cash Net loss for the year ended January 31, 2011 Foreign currency exchange loss	540,000	540	134,460	(672,618)	(13,438)	135,000 (672,618) (13,438)
Balance at January 31, 2011	10,216,301	10,217	2,913,300	(3,056,819)	(70,848)	(204,150)
Common stock issued for cash	6,290,000	6,290	1,821,810	-	-	1,828,100
Common stock issued for debt	433,333	433	129,567	-	-	130,000
Warrants exercised for cash Warrants exercised for debt	83,333 166,667	83 167	24,916 49,833	-	-	24,999 50,000
Stock options			527,318	-	-	527,318
Net loss for the year ended January 31, 2012	_	-		(2,928,188)	_	(2,928,188)
Foreign currency exchange loss	-	-	-	-	(15,673)	(15,673)
Balance at January 31, 2012	17,189,634 \$	17,190	\$ 5,466,744	\$ (5,985,007)	\$ (86,521) \$	(587,594)

The accompanying notes are an integral part of these consolidated financial statements

RED METAL RESOURCES LTD. (AN EXPLORATION STAGE COMPANY) CONSOLIDATED STATEMENTS OF CASH FLOWS

		From January 10, 2005 (Inception)		
		2012	2011	to January 31, 2012
Cash flows used in operating activities:				
Net loss	\$	(2,928,188) \$	(672,618)	\$ (5,985,007)
Adjustments to reconcile net loss to net cash used in operating activities:				
Donated services and rent		-	-	14,250
Write-down of unproved mineral properties		15,470	-	241,156
Amortization		3,107	-	3,107
Stock based compensation		527,318	-	527,318
Changes in operating assets and liabilities:				
Prepaids and other receivables		(7,584)	(20,397)	(45,156)
Accounts payable		10,018	67,123	206,675
Accrued liabilities		31,380	(495)	262,425
Due to related parties		395,451	410,429	1,243,586
Accrued interest on notes payable to related party		8,996	3,758	82,746
Net cash used in operating activities		(1,944,032)	(212,200)	(3,448,900)
Cash flows used in investing activities:				
Purchase of fixed assets		(19,820)	_	(19,820)
Acquisition of unproved mineral properties		(150,269)	(18,548)	(1,177,038)
Net cash used in investing activities		(170,089)	(18,548)	(1,196,858)
Cash flows provided by financing activities:				
Cash received on issuance of notes payable to related party		306,889	109,890	1,161,279
Repayment of related party notes, including accrued interest		(14,382)	10,,070	(14,382)
Proceeds from issuance of common stock		1,853,099	135,000	3,609,849
Net cash provided by financing activities		2,145,606	244,890	4,756,746
Effects of foreign currency exchange		(15,673)	(13,438)	(86,521)
Increase in cash		15,812	704	24,467
Cash, beginning		8,655	7,951	-
Cash, ending	\$	24,467 \$	8,655	\$ 24,467
Supplemental disclosures:				
Cash paid for:				
Income tax	\$	- \$	-	\$ -
Interest	\$	(1,778) \$	_	\$-

The accompanying notes are an integral part of these consolidated financial statements

RED METAL RESOURCES LTD. (AN EXPLORATION STAGE COMPANY) NOTES TO THE CONSOLIDATED FINANCIAL STATEMENTS JANUARY 31, 2012

NOTE 1 - ORGANIZATION AND BASIS OF PRESENTATION

Nature of Operations

Red Metal Resources Ltd. (the "Company") was incorporated on January 10, 2005 under the laws of the State of Nevada. On August 21, 2007, the Company acquired a 99% interest in Minera Polymet Limitada ("Polymet"), a limited liability company formed on August 21, 2007 under the laws of the Republic of Chile. The Company is involved in acquiring and exploring mineral properties in Chile. The Company has not determined whether its properties contain mineral reserves that are economically recoverable.

The Company's consolidated financial statements are prepared on a going concern basis in accordance with US generally accepted accounting principles ("GAAP") which contemplates the realization of assets and discharge liabilities and commitments in the normal course of business. The Company is in the exploration stage. It has not generated operating revenues to date, and has accumulated losses of \$5,985,007 since inception. The Company has funded its operations through the issuance of capital stock and debt. Management plans to raise additional funds through equity and/or debt financings. There is no certainty that further funding will be available as needed. These factors raise substantial doubt about the ability of the Company to continue operating as a going concern. The Company's ability to continue its operations as a going concern, realize the carrying value of its assets, and discharge its liabilities in the normal course of business is dependent upon its ability to raise new capital sufficient to fund its commitments and ongoing losses, and ultimately on generating profitable operations.

NOTE 2 - SUMMARY OF SIGNIFICANT ACCOUNTING POLICIES

Basis of Presentation

These consolidated financial statements and related notes are presented in accordance with US GAAP, and are expressed in United States dollars. The Company has not produced revenues from its principal business and is an exploration stage company as defined by "Accounting and Reporting by Development Stage Enterprises." These financial statements include the accounts of the Company and its wholly owned subsidiary, Polymet. All intercompany transactions and balances have been eliminated.

Reclassifications

Certain comparative amounts in the accompanying consolidated financial statements have been reclassified to conform to the current year's presentation. These reclassifications had no effect on the consolidated results of operations or financial position for any year presented.

Accounting Estimates

The preparation of financial statements in conformity with US GAAP requires management to make estimates and assumptions that affect certain of the reported amounts of assets and liabilities, disclosure of contingent assets and liabilities at the date of the financial statements and the reported amounts of revenues and expenses during the year. The Company regularly evaluates estimates and assumptions. The Company bases its estimates and assumptions on current facts, historical experience and various other factors it believes to be reasonable under the circumstances, the results of which form the basis for making judgments about the carrying values of assets and liabilities and the accrual of costs and expenses that are not readily apparent from other sources. The actual results experienced by the Company may differ materially and adversely from the Company's estimates. To the extent there are material differences between the estimates and the actual results, future results of operations will be affected. The most significant estimates with regard to these financial statements relate to carrying values of unproved mineral properties, fair value of stock based transactions, and future deferred income tax rates.

Asset Retirement Obligations

The Company records the fair value of an asset retirement obligation as a liability in the period in which it incurs an obligation associated with the retirement of tangible long-lived assets that result from the acquisition, construction, development and/or normal use of the assets. The estimated fair value of the asset retirement obligation is based on the current cost escalated at an inflation rate and discounted at a credit adjusted risk-free rate. This liability is capitalized as part of the cost of the related asset and amortized over its useful life. The liability accretes until the Company settles the obligation. To date the Company has not incurred any measurable asset retirement obligations.

Long Lived Assets

The carrying value of intangible assets and other long-lived assets is reviewed on a regular basis for the existence of facts or circumstances that may suggest impairment. The Company recognizes impairment when the sum of the expected undiscounted future cash flows is less than the carrying amount of the asset. Impairment losses, if any, are measured as the excess of the carrying amount of the asset over its estimated fair value.

Fair Value of Financial Instruments

The estimated fair values for financial instruments are determined at discrete points in time based on relevant market information. These estimates involve uncertainties and cannot be determined with precision. The estimated fair value of cash, other receivables, amounts due to related parties and accounts payable approximates their carrying value due to their short-term nature.

Foreign Currency Translation and Transaction

The functional currency for the Company's foreign subsidiary is the Chilean peso. The Company translates assets and liabilities to US dollars using year-end exchange rates, translates unproved mineral properties using historical exchange rates, and translates revenues and expenses using average exchange rates during the period. Exchange gains and losses arising from the translation of foreign entity financial statements are included as a component of other comprehensive loss.

Transactions denominated in currencies other than the functional currency of the legal entity are re-measured to the functional currency of the legal entity at the year-end exchange rates. Any associated transactional currency re-measurement gains and losses are recognized in current operations.

Revenue Recognition

The Company records revenues and royalties from the sale of minerals when persuasive evidence of an arrangement exists, the minerals have been delivered to the customer and the risk of ownership or title has been transferred, and collectability is reasonably assured.

Income Taxes

Income taxes are determined using the liability method. Deferred tax assets and liabilities are recognized for the future tax consequences attributable to differences between the financial statement carrying amounts of assets and liabilities and their respective tax basis. Deferred tax assets and liabilities are measured using the enacted tax rates expected to apply to taxable income in the years in which those temporary differences are expected to be recovered or settled. The effect on deferred tax assets and liabilities of a change in tax rates is recognized in income in the period that includes that date of enactment. In addition, a valuation allowance is established to reduce any deferred tax asset for which it is determined that it is more likely than not that some portion of the deferred tax asset will not be realized.

The Company accounts for uncertainty in income taxes by applying a two-step method. First, it evaluates whether a tax position has met a more likely than not recognition threshold, and second, it measures that tax position to determine the amount of benefit, if any, to be recognized in the financial statements. The application of this method did not have a material effect on the Company's financial statements.



Loss per Share

The Company presents both basic and diluted loss per share ("LPS") on the face of the statements of operations. Basic LPS is computed by dividing net loss available to common shareholders by the weighted average number of shares outstanding during the year. Diluted LPS gives effect to all dilutive potential common shares outstanding during the period including convertible debt, stock options, and warrants, using the treasury stock method. Diluted LPS excludes all dilutive potential shares if their effect is anti-dilutive.

Mineral Properties

Realization of the Company's investment in and expenditures on mineral properties is dependent upon the establishment of legal ownership, the attainment of successful production from the properties or from the proceeds of their disposal.

Title to mineral properties involves certain inherent risks due to the difficulties of determining the validity of certain claims as well as the potential for problems arising from the frequently ambiguous conveyancing history characteristics of many mineral properties. To the best of its knowledge the Company believes all of its unproved mineral interests are in good standing and that it has title to all of these mineral interests.

The Company classifies its mineral rights as tangible assets and accordingly acquisition costs are capitalized as mineral property costs. Mineral exploration costs are expensed as incurred until commercially mineable deposits are determined to exist within a particular property.

Stock Options and Other Share-Based Compensation

For equity awards, such as stock options, total compensation cost is based on the grant date fair value and for liability awards, such as stock appreciation rights, total compensation cost is based on the settlement value. The company recognizes stock-based compensation expense for all awards over the service period required to earn the award, which is the shorter of the vesting period or the time period an employee becomes eligible to retain the award at retirement.

Recently Adopted Accounting Guidance

The Company has reviewed recently issued accounting pronouncements and plans to adopt those that are applicable to it. It does not expect the adoption of these pronouncements to have a material impact on its financial position, results of operations or cash flows.

NOTE 3 - RELATED-PARTY TRANSACTIONS

The following amounts were due to related parties at January 31, 2012 and January 31, 2011:

	Janua	January 31, 2012		January 31, 2011	
Due to a company owned by an officer	\$	190,608	\$	228,330	
Due to a company controlled by directors		658,950		207,742	
Due to a company controlled by a major shareholder		51,957		63,692	
Due to an officer of Chilean subsidiary		4,047		10,347	
Total due to related parties (a)	\$	905,562	\$	510,111	
Note payable to a related party (b)	\$	56,164	\$	52,902	
Note payable to a director (c)		55,129		60,746	
Note payable to an chief financial officer (c)		8,502		-	
Note payable to a major shareholder (c)		53,115		-	
Note payable to a company controlled by directors (c)		63,910			
Total notes payable to related parties	\$	236,820	\$	113,648	

F-8

(a) Amounts due to related parties are unsecured, are due on demand and bear no interest.

(b) The note payable is due on demand, unsecured and bears interest at 6% per annum.

(c) The notes payable to related parties are due on demand, unsecured and bear interest at 8% per annum.

Transactions with Related Parties

During the years ended January 31, 2012 and 2011, the Company incurred the following expenses with related parties:

	January 31, 2012		Janu	January 31, 2011	
Consulting fees and other business expenses paid to a company owned by the Chief Financial Officer Advertising and promotion, mineral exploration and other business expenses paid to a company controlled by two	\$	298,797	\$	181,384	
directors	\$	667,796	\$	142,547	
Administration and business expenses paid to a company controlled by a major shareholder.	\$	48,990	\$	63,208	
Administration expenses paid to an officer of the Company's Chilean subsidiary.	\$	47,315	\$	26,221	
	\$	1,062,898	\$	413,360	
NOTE 4 – UNPROVED MINERAL PROPERTIES					

	Janu	ary 31,2012	Janu	ary 31, 2011
Unproved mineral properties, beginning	\$	662,029	\$	643,481
Acquisition		150,269		18,548
Unproved mineral properties written down		(15,470)		-
Unproved mineral properties, ending	\$	796,828	\$	662,029

Farellon Property

Farellon Alto Uno al Ocho Mineral Claim

On April 25, 2008, the Company acquired the Farellon Alto Uno al Ocho mining claim located in the Commune of Freirina, Province of Huasco, III Region of Atacama, Chile for \$550,000. The claim is subject to a 1.5% royalty on the net sales of minerals extracted from the property to a total of \$600,000. The royalty payments are due monthly once exploitation begins, and are subject to minimum payments of \$1,000 per month. The Company has no obligation to pay the royalty if it does not commence exploitation. The Company had spent a total of \$552,976 on the acquisition of this claim at January 31, 2012, and \$550,844 at January 31, 2011.

Cecil Mineral Claims

On September 17, 2008, the Company acquired the Cecil mining claims for \$20,000. The claims are located near the Farellon property in commune of Freirina, Province of Huasco, III Region of Atacama, Chile. At January 31, 2012, the Company had spent a total of \$38,650 on the acquisition of these claims and accrued \$3,096 in unpaid property taxes. At January 31, 2011, the Company had spent a total of \$32,803 on the acquisition of these claims and accrued \$3,096 in unpaid property taxes.

Perth Property

Perth Claims

On March 10, 2011, the Company purchased the Perth mining claims for \$35,000. The properties are located in Sierra Pan de Azucar in commune of Freirina, Province of Huasco, III Region of Atacama, Chile. At January 31, 2012, the Company had spent \$54,371 in acquisition costs for this property, which were offset against a joint venture payment of \$35,000 received on March 14, 2011. The joint venture has been terminated.

Mateo Property

Margarita Claim

On November 27, 2008, the Company purchased the Margarita mining claim for \$16,072. At January 31, 2012, the Company had spent \$17,528 on the acquisition of this claim and accrued \$667 in unpaid property taxes. At January 31, 2011, the Company had spent \$17,078 on the acquisition of this claim and accrued \$667 in unpaid property taxes.

Che Claims

On October 10, 2008, the Company acquired an option to purchase the Che Uno and Che Dos mining claims. The Company exercised its option on April 12, 2011 by paying \$20,000 to the vendor. The claims are subject to a 1% royalty on the net sales of minerals extracted from the property to a total of \$100,000. The royalty payments are due monthly once exploitation begins and are not subject to minimum payments. The Company has no obligation to pay the royalty if it does not commence exploitation. At January 31, 2012, the Company had spent a total of \$22,631 on the acquisition of these claims and accrued \$1,264 in unpaid property taxes. At January 31, 2011, the Company had spent a total of \$1,313 on the acquisition of these claims and accrued \$1,264 in unpaid property taxes.

Mateo Exploration Claims

At January 31, 2012, the Company had spent a total of \$28,368 on the acquisition of these claims and accrued \$4,698 in unpaid property taxes and other costs. At January 31, 2011 the Company had spent a total of \$6,833 on the acquisition of these claims and accrued \$8,304 in unpaid property taxes and other costs.

Irene Claims

On September 7, 2010 the Company entered into a purchase agreement with a related company to acquire the Irene claims. Under the terms of the agreement, as amended, the Company paid \$45,174 (equivalent of 21 million Chilean pesos) on May 10, 2011 to exercise the option and purchase the Irene claims. At January 31, 2012, the Company had spent \$47,174 in acquisition costs for these claims. At January 31, 2011, the Company capitalized \$838 in the acquisition of these claims.

Veta Negra Property

Veta Negra Claims

On June 30, 2011, the Company entered into an agreement with a related company to acquire its options to purchase the Veta Negra and Exon mining claims and the Trixy exploration claims for a total of \$107,500, payable in installments until February 2013 and its interest in several generative claims with the net book value of \$4,504. The claims are subject to a 1.5% royalty on the net sales of minerals extracted to a total of \$500,000. The royalty payments are due monthly once exploitation begins. At January 31, 2012, the Company paid \$10,000 in option payments and capitalized an additional \$8,480 as cost of transferred generative claims and property taxes.



Pibe Claim

On November 25, 2011, the Company entered into an option to purchase agreement with unrelated vendor to acquire the Pibe 1 - 20 mining claims. The Pibe claims are located in Sierra la Chinchilla, community of Vallenar, Province of Huasco, Region of Atacama and cover 200 hectares. The option to purchase contract has a term of 36 month with semi-annual payments totaling \$500,000. The claims are subject to a 1.5% royalty on the sales of minerals extracted to a total of \$1,000,000 with no monthly minimum. The payments are due once exploitation begins. At January 31, 2012 the Company paid \$40,000 in acquisition costs for the Pibe claims.

Other Property Costs

At January 31, 2012 and January 31, 2011, the Company had spent or accrued a total of \$1,925 and \$5,209 for other generative claims.

As at January 31, 2012, the Company did not capitalize any Chilean value added tax ("IVA") as part of unproved mineral claims. \$98,200 of IVA is included in mineral exploration costs. As at January 31, 2011, the Company capitalized \$33,780 in IVA as part of the unproved mineral claims. The Company wrote off the capitalized IVA during the year due to uncertainty of recoverability. This VAT is recoverable from future VAT payable.

Abandoned claims

During the year ended January 31, 2012, the Company abandoned mineral claims with a paid cost of \$15,470 as it decided not to pursue exploration of the claims. During the year ended January 31, 2011, the Company did not abandon any mineral claims.

NOTE 5 - COMMON STOCK

On April 7, 2011, the Company issued 6,723,333 units at a price of \$0.30 per unit for a total of \$2,017,000. Each unit consists of one share of common stock and one common share purchase warrant. The warrants have an exercise price of \$0.50 per share and are exercisable for a period of two years. The warrants contain a call provision which allows the Company to call the warrants upon the occurrence of certain conditions. The net proceeds to the Company from the offering were \$1,862,462 after legal fees of \$95,638 and agent commissions of \$58,900. The net proceeds included cash proceeds of \$1,828,100 and converted loans in the amount of \$130,000. Also, 196,333 common share purchase warrants were issued to agents in connection with this financing. A fair value of \$73,263 was assigned to these warrants calculated using the Black-Scholes option pricing model using the following assumptions:

	April 7, 2011
Risk-free interest rate	0.81%
Expected life of options	2 years
Expected annualized volatility	246%
Expected dividend rate	-%

During the year ended January 31, 2012, the Company issued 250,000 shares of common stock with the exercise of 250,000 warrants for cash proceeds of \$24,999.

As part of the warrants exercised above, a \$50,000 loan was converted into 166,667 shares.

On April 20, 2010, the Company engaged in a private offering of units pursuant to which it issued 100,000 units at \$0.25 per unit for cash of \$25,000. Each unit consists of one common share and one share purchase warrant. Each share purchase warrant is exercisable at \$0.30 for two years.

F-11

On April 14, 2010, the Company engaged in a private offering of units pursuant to which it issued 40,000 units at \$0.25 per unit for cash of \$10,000. Each unit consisted of one common share and one share purchase warrant. Each share purchase warrant is exercisable at \$0.30 for two years.

On March 29, 2010, the Company engaged in a private offering of units pursuant to which it issued 200,000 units at \$0.25 per unit for cash of \$50,000. Each unit consisted of one common share and one share purchase warrant. Each share purchase warrant is exercisable at \$0.30 for two years.

On March 23, 2010, the Company engaged in a private offering of units pursuant to which it issued 200,000 units at \$0.25 per unit for cash of \$50,000. Each unit consisted of one common share and one share purchase warrant. Each share purchase warrant is exercisable at \$0.30 for two years.

Warrants

	January 31, 2012	January 31, 2011
Warrants, beginning	790,000	607,147
Granted	6,919,666	540,000
Exercised	(250,000)	-
Expired		(357,147)
Warrants, ending	7,459,666	790,000

The weighted average life and weighted average exercise price of the warrants at January 31, 2012 is 1.11 years and \$0.49, respectively.

Options

On September 2, 2011, the Company adopted the Red Metal Resources Ltd. 2011 Equity Incentive Plan (the "Plan") and reserved 1,600,000 shares of the Company's common stock for awards under the Plan. The Plan will terminate 10 years from the date of adoption. On September 2, 2011, the Company's board of directors granted 1,040,000 options to purchase the Company's common stock to certain officers, directors, and consultants, including 230,000 options granted to each of the Company's Chief Executive Officer, Chief Financial Officer, and Vice President of Exploration. The options are exercisable at \$0.50 for a term of two years and vest upon grant.

The Company recorded \$527,318 as employee stock-based expense, which was calculated using the following assumptions under the Black-Scholes option-pricing model:

	September 2, 2011
Risk-free interest rate	0.20%
Expected life of options	2 years
Expected annualized volatility	246%
Expected dividend rate	-%

The weighted average life and weighted average exercise price of the warrants at January 31, 2012 is 1.84 years and \$0.50, respectively.

NOTE 6 – INCOME TAXES

The provision for income taxes differs from the amount that would have resulted in applying the combined federal statutory tax rate as follows:

	Jan	uary 31, 2012	January 31, 2011
Loss before discontinued operations and non-controlling interest	\$	(2,928,189)	\$ (672,618)
Statutory income tax rate		34%	34%
Expected in tax recovery at statutory income tax rates		(995,584)	(228,690)
Non-deductible expenses		196,535	(32,530)
Difference in foreign tax rates		253,546	44,099
Change in valuation allowance		545,503	217,121
Income tax recovery	\$	-	\$ -

Temporary differences that give rise to the following deferred income tax assets and liabilities at are:

	Jan	uary 31, 2012	Janua	ry 31, 2011
Deferred income tax assets				
Federal loss carryforwards	\$	824,272	\$	532,315
Foreign loss carryforwards		471,928		221,012
Mineral properties		40,997		38,366
		1,337,197		791,693
Valuation allowance		(1,337,197)		(791,693)
	\$	-	\$	-

The Company has \$2,424,329 of United States federal net operating loss carry forwards that may be offset against future taxable income. These losses expire as follows:

2026	\$ 1,188
2027	14,932
2028	231,644
2029	430,210
2030	378,766
2031	508,891
2032	 858,698
	\$ 2,424,329

The Company also has \$2,821,624 of Chilean tax losses. The Chilean tax losses can be carried forward indefinitely.

NOTE 7 – SUBSEQUENT EVENTS

Subsequent to year end, 500,000 warrants were exercised at \$0.30 for proceeds of \$150,000.

ITEM 9: CHANGES IN AND DISAGREEMENTS WITH ACCOUNTANTS ON ACCOUNTING AND FINANCIAL DISCLOSURE

Not applicable.

ITEM 9A: CONTROLS AND PROCEDURES

Report on Controls and Procedures

We carried out an evaluation, under the supervision and with the participation of our management, including our chief executive officer and our chief financial officer, of the effectiveness of the design and operation of our disclosure controls and procedures as of the end of the period covered by this report. The evaluation was undertaken in consultation with our accounting personnel. Based on that evaluation, our chief executive officer and our chief financial officer concluded that our disclosure controls and procedures are effective to ensure that information required to be disclosed by us in the reports that we file or submit under the Securities Exchange Act of 1934 is recorded, processed, summarized and reported within the time periods specified in the Securities and Exchange Commission's rules and forms.

Report on Internal Control over Financial Reporting

Our chief executive officer and our chief financial officer are responsible for establishing and maintaining internal control over financial reporting. Internal control over financial reporting is defined in Rule 13a-15(f) and 15d-15(f) promulgated under the Securities Exchange Act of 1934 as a process designed by, or under the supervision of, our principal executive and principal financial officers and effected by our board of directors, management and other personnel, to provide reasonable assurance regarding the reliability of financial reporting and the preparation of financial statements for external purposes in accordance with generally accepted accounting principles and includes those policies and procedures that:

- pertain to the maintenance of records that in reasonable detail accurately and fairly reflect the transactions and dispositions of our assets;
- provide reasonable assurance that transactions are recorded as necessary to permit preparation of financial statements in accordance with generally accepted
 accounting principles, and that our receipts and expenditures are being made only in accordance with authorizations of management and our directors; and
- provide reasonable assurance regarding prevention or timely detection of unauthorized acquisition, use or disposition of our assets that could have a
 material effect on the financial statements.

Because of its inherent limitations, our internal control over financial reporting may not prevent or detect misstatements. Therefore, even those systems determined to be effective can provide only reasonable assurance with respect to financial statement preparation and presentation. Projections of any evaluation of effectiveness to future periods are subject to the risk that controls may become inadequate because of changes in conditions, or that the degree of compliance with the policies or procedures may deteriorate.

Our chief executive officer and our chief financial officer assessed the effectiveness of our internal control over financial reporting as of January 31, 2012. In making this assessment, management used the criteria set forth by the Committee of Sponsoring Organizations of the Treadway Commission (COSO) in *Internal Control—Integrated Framework*

Based on our assessment, our chief executive officer and our chief financial officer determined that, as of January 31, 2012, our internal control over financial reporting is effective.



Changes in Internal Control over Financial Reporting

There have been no changes in our internal control over financial reporting (as such term is defined in Rules 13a-15(f) and 15d-15 (f) under the Exchange Act) during the fourth quarter of the last fiscal year that have materially affected, or are reasonably likely to materially affect, our internal control over financial reporting.

ITEM 9B: OTHER INFORMATION

Not applicable.

ITEM 10: DIRECTORS, EXECUTIVE OFFICERS AND CORPORATE GOVERNANCE

Table 21 contains certain information regarding our directors, executive officers and key personnel. There is a family relationship between Caitlin Jeffs and Michael Thompson. Directors serve for one year and until their successors are duly elected and qualified. In Chile, Polymet has one legal representative, which is similar to a director, and a manager, which is similar to a president.

Table 21: Directors and officers

Name	Age	Position
Caitlin Jeffs	36	Director, chief executive officer, president and secretary
Michael Thompson	42	Director and vice president of exploration
John Da Costa	47	Chief financial officer and treasurer
Kevin Mitchell	51	Legal representative and manager of Polymet

Caitlin Jeffs, P. Geo. Ms. Jeffs has been a director since October 2007 and our president, chief executive officer and secretary since April 21, 2008. She has more than seven years of experience as an exploration geologist. Ms. Jeffs graduated from the University of British Columbia in 2002 with an honors bachelor of science in geology. She is a professional geologist on the register of the Association of Professional Geoscientists of Ontario. She worked for Placer Dome (CLA) Ltd. in Canada from February 2003 until May 2006 where she worked as both a project geologist managing drill programs for the exploration department at Placer Dome's Musselwhite Mine in Northwestern Ontario and then as part of the generative team evaluating potential projects in Northwestern Ontario. Placer Dome (since acquired by Barrick Gold Corp. and Gold Corp.) was a major mining company with operations in North America, Australia, Africa and South America. None of these companies is related to Red Metal. Ms. Jeffs was a self-employed consulting geologist from May 2006 to April 2007. She is one of the founders and the general manager of Fladgate Exploration Consulting Corporation, a firm of consulting geologists in Ontario, Canada, which provides its services to Red Metal. She was a director of Trilogy Metals Inc., a resource exploration company listed on the TSX Venture Exchange, from July 2006 to May 2007. She lives with Michael Thompson as a family.

Michael Thompson, P. Geo. Mr. Thompson has been a director since October 2007 and our vice-president of exploration since April 2008. He has more than ten years of experience as an exploration geologist. Mr. Thompson graduated from the University of Toronto in 1997 with an honors bachelor of science in geology. He is a professional geologist on the register of the Association of Professional Geoscientists of Ontario. He worked in Canada for Teck Resources Ltd. from 1999 until 2002 as a project geologist managing exploration projects in Northwestern Ontario. From January 2003 until May 2006 he worked for Placer Dome (CLA) Ltd. as both a project geologist managing drill programs for the exploration department at Placer Dome's Musselwhite Mine in Northwestern Ontario and then as part of the generative team evaluating potential projects in Northwestern Ontario. Teck Resources and Placer Dome (since acquired by Barrick Gold Corp.) are major mining companies with operations in North America, Australia, Africa and South America. None of these former employers is related to Red Metal. Mr. Thompson was a self-employed consulting geologist from May 2006 to April 2007. He is a founder and the president of Fladgate Exploration Consulting Corporation, a firm of consulting geologists in Ontario, Canada, which provides its services to Red Metal. Since October 2011 Mr. Thompson is a director of Fairmont Resources Inc., a resource exploration company listed on the TSX Venture Exchange. He lives with Caitlin Jeffs as a family.

We believe that the extensive education and experience that Ms. Jeffs and Mr. Thompson have as geologists make them uniquely qualified to serve as directors of our company. Their knowledge of mining and geology provides them with the tools necessary to set goals for our business and to determine how those goals can be achieved.

John Da Costa. Mr. Da Costa has been our chief financial officer and treasurer since May 13, 2008. Mr. Da Costa has more than twenty years of experience providing bookkeeping and accounting services for both private and public companies and is the founder and president of Da Costa Management Corp., a company that has provided management and accounting services to public and private companies since August 2003. Red Metal is a client of Da Costa Management Corp. Currently, Mr. Da Costa is also a director and the chief executive officer (since February 2006) and chief financial officer and secretary (since May 2002) of GlobeTrac Inc., a public US company. Mr. Da Costa has hold a number of executive positions in the following companies: the treasurer of Rock City Energy Corp., a non-reporting public company, a position he has hold since August 2006 until December 2011; and a director (from March 2004 – to July 2007) and chief executive officer and president (from July 2006 – to July 2007) and the chief financial officer (from April 2005 – to July 2007) of Trilogy Metals Inc. a resource exploration company listed on the TSX Venture Exchange. GlobeTrac sold, marketed, distributed and installed global wireless tracking and telematics equipment in Europe until November 2004 when it wound down its operations. GlobeTrac's only business objective is to locate and complete a merger with or acquire a viable business.

Biographical information: Significant employee

Kevin Mitchell. Mr. Mitchell has been the legal representative and manager of Minera Polymet Limitada since it was formed in August 2007. He is a Canadian who has lived in Chile for more than twenty years. He has owned and operated a heavy equipment company for all of that time, mainly servicing the mining industry. Since February 2007 he has been the legal representative and manager of Minera Farellon Limitada, a Chilean company that investigates potential projects, conducts due diligence reviews, and provides logistical support.

During the past ten years none of our directors or executive officers was involved in any legal proceedings described in subparagraph (f) of Item 401 of Regulation S-K.

Directors' compensation

Director's compensation is described below in the Executive Compensation section.

Section 16(a) Beneficial Ownership Reporting Compliance

Section 16(a) of the Securities Exchange Act of 1934, as amended, and the rules thereunder require our officers and directors, and persons who own more than 10% of our common stock, to file reports of ownership and changes in ownership with the Securities and Exchange Commission and to furnish us with copies. To our knowledge, based solely upon review of the copies of such reports received or written representations from the reporting persons, we believe that during the period covered by this annual report, our directors, executive officers and persons who own more than 10% of our common stock complied with all Section 16(a) filing requirements with the exception of Susan Jeffs, a holder of more than 10% of our common stock, who filed a Form 4 on January 18, 2012 reporting the exercise of a warrant to purchase 200,000 shares of common stock that occurred on October 25, 2011.



Code of Ethics

We have adopted a code of ethics that applies to our principal executive officer, principal financial officer, principal accounting officer or controller, or persons performing similar functions. Our code of ethics will be provided to any person without charge, upon request. Requests should be in writing and addressed to Caitlin Jeffs, c/o Red Metal Resources Ltd., 195 Park Avenue, Thunder Bay, Ontario P7B 1B9.

Corporate Governance

Our board of directors does not have an audit committee, a compensation committee or a nominating committee. We believe this is appropriate given the small size of our company and the stage of our development.

We have not adopted any procedures by which our security holders may recommend nominees to our board of directors and that has not changed during the last fiscal year.

None of the members of our board of directors qualifies as an "audit committee financial expert", as defined by Item 407 of Regulation S-K promulgated under the Securities Act of 1933 and the Securities Exchange Act of 1934. Our chief financial officer has the attributes of an audit committee financial expert. We believe that Mr. Da Costa's experience in preparing, analyzing and evaluating financial statements, as well as his knowledge of public company reporting, will provide us with the guidance we need until we are able to expand our board to include independent directors who have the knowledge and experience to serve on an audit committee.

ITEM 11: EXECUTIVE COMPENSATION

Table 22 summarizes all compensation for the 2012 and 2011 fiscal years received by our chief executive officer, our two most highly compensated executive officers who earned more than \$100,000 and up to two additional individuals for whom disclosure would have been provided but for the fact that the individual was not serving as an executive officer at the end of the last completed fiscal year (collectively, the "Named Executive Officers").

Table 22: Summary Compensation Table

						Non-Equity	Nonquali-fied		
							Deferred Compen-	All Other	
			Bonus	Stock Awards	Option Awards	Compen-sation	sation Earnings	Compen-	
	Year	Salary (\$)	(\$)	(\$)	(\$)	(\$)	(\$)	sation (\$)	Total (\$)
Caitlin Jeffs, chief executive	2012				116,618ª				116,618
officer, president and secretary	2011								
Michael Thompson, vice president	2012				116,618 ª				116,618
	2011								
Joao Da Costa, chief financial officer	2012 2011				116,618 ^a 				116,618

^a For information on the assumptions used to compute this amount, see Note 5 to our audited financial statements for the fiscal year ended January 31, 2012.

Equity Awards

Table 23: Equity Awards at Fiscal Year End

On September 2, 2011 we adopted Red Metal Resources 2011 Equity Incentive Plan. The purpose of the Plan is to benefit the company by enabling us to attract, retain and motivate officers, directors, employees and consultants by providing them with the opportunity, through grants of options to purchase our common stock, to acquire an increased proprietary interest in the company. Table 23 provides information regarding the outstanding equity awards held by our executive officers as of January 31, 2012.

Name	Number of securities underlying unexercised options (exercisable)	Number of securities underlying unexercised options (unexercisable)	Equity Incentive Plan Awards: Number of securities underlying unexercised unearned options	Option exercise price	Option expiration date
Caitlin Jeffs	230,000	0	0	\$0.50	September 2, 2013
Michael Thompson	230,000	0	0	\$0.50	September 2, 2013
Joao Da Costa	230,000	0	0	\$0.50	September 2, 2013

We have no plans that provide for the payment of retirement benefits, or benefits that will be paid primarily following retirement, including but not limited to taxqualified defined benefit plans, supplemental executive retirement plans, tax-qualified defined contribution plans and nonqualified defined contribution plans.

We have no contracts, agreements, plans or arrangements, written or unwritten, that provide for payment to a Named Executive Officer at, following, or in connection with the resignation, retirement or other termination of a Named Executive Officer, or a change in control of our company or a change in the Named Executive Officer's responsibilities following a change in control. We have no employment agreements with our Named Executive Officers.

In the past we have not paid compensation to our Named Executive Officers, although we have paid and continue to pay fees to entities controlled by our Named Executive Officers for services rendered to us. See Item 13, "Certain Relationships and Related Transactions, and Director Independence". During the fiscal year ended January 31, 2012, we determined to grant options to purchase our common stock to our Named Executive Officers as compensation for the services they render to us in our day-to-day operations. Grants of options allow us to conserve cash at the same time as they increase the proprietary interest of our Named Executive Officers and we may pay cash compensation to our Named Executive Officers and we may pay bonuses of cash or securities as a way of rewarding exceptional performance. We did not pay bonuses during the fiscal year ended January 31, 2012.

We do not have a compensation committee. Both Caitlin Jeffs and Michael Thompson, who are executive officers as well as directors, participated in deliberations of the board of directors concerning executive officer compensation.

ITEM 12: SECURITY OWNERSHIP OF CERTAIN BENEFICIAL OWNERS AND MANAGEMENT

Table 24 presents, as of March 13, 2012, information regarding the beneficial ownership of our common stock with respect to each of our executive officers, each of our directors, each person known by us to own beneficially more than 5% of the common stock, and all of our directors and executive officers as a group. Beneficial ownership is determined under the rules of the Securities and Exchange Commission and generally includes voting or investment power over securities. Each individual or entity named has sole investment and voting power with respect to the shares of common stock indicated as beneficially owned by them, subject to community property laws, where applicable, except where otherwise noted.

Shares of common stock subject to options or warrants that are currently exercisable or exercisable within 60 days from March 13, 2012 are considered outstanding and beneficially owned by the person holding the options or warrants for the purpose of computing the percentage ownership of that person but are not treated as outstanding for the purpose of computing the percentage ownership of any other person.

Table 24: Security ownership

		Number of shares	Percentage of
Class of security	Name and address of beneficial owner	beneficially owned	common stock
Common stock	Caitlin Jeffs ^a	2,005,242 b	11.46
Common stock	Michael Thompson ^a	399,524 °	2.28
Common stock	Fladgate Exploration Consulting Corp.d	830,087	4.83
Common stock	John Da Costa ^e	1,240,358 ^f	7.01
	All officers and directors as a group	4,475,211	25.58
Common stock	Richard N. Jeffs ^{g,h}	4,472,119 ⁱ	24.81
Common stock	Susan Jeffs ^{g,h}	2,246,670 ^j	12.47
Common stock	Robert Andjelic ^{k,h}	5,000,000 ¹	25.39

^aThe address for Caitlin Jeffs and Michael Thompson is 195 Park Avenue, Thunder Bay, Ontario P7B 1B9.

^bThis sum includes warrants exercisable for 83,333 shares and options to purchase 230,000 shares.

"This sum includes warrants exercisable for 83,333 shares and options to purchase 230,000 shares.

^dFladgate Exploration Consulting Corporation is controlled by Caitlin Jeffs and Michael Thompson.

eThe address for John Da Costa is 610-1100 Melville Street, Vancouver, British Columbia V6E 4A6.

^fThis sum includes 296,667 shares held by DaCosta Management Corp., a company owned by John Da Costa, warrants exercisable for 266,667 shares and options to purchase 230,000 shares.

gThe address for Richard N. Jeffs and Susan Jeffs is 49 Pont Street, London, United Kingdom SW1X 0BD.

^h5% shareholder.

ⁱThis sum includes warrants exercisable for 833,334 shares.

^jThis sum includes warrants exercisable for 833,333 shares.

^kThe address for Robert Andjelic is PO Box 69, Millarville, AB T0L 1K0.

¹This sum includes warrants exercisable for 2,500,000 shares.

ITEM 13: CERTAIN RELATIONSHIPS AND RELATED TRANSACTIONS, AND DIRECTOR INDEPENDENCE

Director independence

Using the definition of "independent" in Section 803 of the Rules of the NYSE Amex, we have determined that none of our directors is independent.

Transactions with related persons

Since February 1, 2010, the directors, executive officers, or holders of more than 5% of our common stock, or members of their immediate families, as described below, have completed transactions with us in which they had direct or indirect material interests that exceeded the lesser of \$120,000 or 1% of the average of our total assets at year end for the last two completed fiscal years.



Amounts due to related parties

Table 25 describes amounts due to related parties that were incurred during the fiscal years ended January 31, 2011 and January 31, 2012, and through February 29, 2012.

Table 25: Due to related parties

	Period ended			Fiscal years ended January 31,		
	February 29, 2012		2012	2011		
Due to Da Costa Management Corp. ^a	 \$	208,237	\$	190,608	\$	228,330
Due to Fladgate Exploration Consulting Corporation ^b	\$	703,404	\$	658,950	\$	207,742
Due to Minera Farellon Limitada ^c	\$	55,648	\$	51,957	\$	63,692
Due to Kevin Mitchell ^d	\$	4,127	\$	4,047	\$	10,347

^a During the period from February 1, 2012 to February 29, 2012 we paid or accrued a total of \$25,409 in consulting and other business expenses paid on our behalf to Da Costa Management Corp. During the years ended January 31, 2012 and 2011, we paid or accrued a total of \$298,797 and \$181,384, respectively in consulting and other business expenses paid on our behalf to Da Costa Management Corp.

^b During the period from February 1, 2012 to February 29, 2012 we paid or accrued a total of \$38,509 in administration, mineral exploration, and investor relations services as well as other business expenses paid on our behalf to Fladgate Exploration Consulting Corporation, a company controlled by our directors. During the year ended January 31, 2012, we paid or accrued a total of \$667,796 in advertising and promotion, mineral exploration and associated travel, and other business expenses to the same company. During the year ended January 31, 2011, we paid or accrued a total of \$142,547 in advertising and promotion, mineral exploration and associated travel, and other business to the same company.

^c During the period from February 1, 2012 to February 29, 2012 we paid or accrued a total of \$2,279 in administration, automobile and rental expenses to Minera Farellon Limitada, a company owned by Kevin Mitchell, and Richard Jeffs, the father of our president. During the years ended January 31, 2012 and 2011, we paid or accrued a total of \$48,990 and \$63,208 in administration, automobile, rental, and other business expenses to the same company.

^d During the period from February 1, 2012 to February 29, 2012 we paid or accrued a total of \$2,296 in administration expense to Kevin Mitchell, an officer of Chilean subsidiary. During the years ended January 31, 2012 and 2011, we paid or accrued \$47,315 and \$26,221, respectively, in administration expenses to the same officer.

Notes payable to related party

Table 26 describes the promissory notes payable to related parties including accrued interest as at January 31, 2012 and 2011, and through February 29, 2012

Table 26: Notes payable to related parties

		Period ended			Fiscal years ended January 31,			
	Per							
	Februa	ary 29, 2012		2012		2011		
Note payable to the company owned by Richard Jeffs ^a	\$	56,432	\$	56,164	\$	52,902		
Note payable to Richard Jeffs ^a	\$	53,452	\$	53,115	\$	-		
Note payable to Fladgate Exploration Consulting Corporation ^b	\$	64,728	\$	63,910	\$	-		
Notes payable to Caitlin Jeffs ^b	\$	55,835	\$	55,129	\$	60,746		
Notes payable to John da Costa ^c	\$	8,556	\$	8,502	\$	-		
Total notes payable to related parties	\$	239,003	\$	236,820	\$	113,648		

^a Principle amount of the note payable to the company owned by Richard Jeffs is \$50,000; it is payable on demand, unsecured and bears interest at 6% per annum compounded monthly. Interest of \$6,432 had accrued as at February 29, 2012. Principle amount of the notes payable to Richard Jeffs is \$51,000; these notes are payable on demand, unsecured and bear interest at 8% per annum compounded monthly. Interest of \$3,452 had accrued as at February 29, 2012. The largest aggregate amount of principal outstanding to Richard Jeffs and the company owned by him during the period for which disclosure is provided was \$101,000.

^b The principle amounts of the notes payable to Caitlin Jeffs are \$55,000 Cdn, they are payable on demand, unsecured and bear interest at 8% per annum compounded monthly. Interest of \$768 had accrued as at February 29, 2012. Principle amount of the note payable to Fladgate Exploration Consulting Corporation is \$62,389 Cdn; it is payable on demand, unsecured and bears interest at 8% per annum compounded monthly. Interest of \$2,262 Cdn had accrued as at February 29, 2012. The largest aggregate amount of principal outstanding to Caitlin Jeffs during the period for which disclosure is provided was approximately \$117,389 Cdn (approximately 117,530 US).

^c The principle amount of the note payable to John da Costa is \$8,500 US, it is payable on demand, unsecured and bears interest at 8% per annum compounded monthly. Interest of \$56 had accrued as at February 29, 2012. The largest aggregate amount of principle outstanding to John da Costa during the period for which disclosure is provided was approximately \$80,454 US.

Transactions with directors and officers

We have completed a number of transactions with our directors and officers:

- On April 7, 2011, under the private equity financing, we issued 83,333 units at \$0.30 per unit to Caitlin Jeffs and 83,333 units at \$0.30 per unit to Michael Thompson. Each unit consists of one common share and one warrant entitling the holder to purchase one share of common stock for \$0.50 per share. The warrants expire on April 7, 2013.
- On April 7, 2011, under the private equity financing, we issued 266,667 units at \$0.30 per unit to John da Costa. Each unit consists of one common share and one warrant entitling the holder to purchase one share of common stock for \$0.50 per share. The warrants expire on April 7, 2013.
- On September 2, 2011, under the Equity Incentive Plan we granted to John da Costa, Caitlin Jeffs and Michael Thompson 230,000 options each to purchase the

Company's common stock. The options are exercisable at \$0.50 for a term of two years.

Transactions with other related parties

On April 12, 2011, we paid Minera Farellon Limitada 10,000,000 pesos (approximately \$20,000) to acquire the Che mining claims. On August 12, 2011, we paid 4,741,000 pesos (approximately \$10,000 US) to acquire an option to purchase the Veta Negra and Exon mining claims.

On April 7, 2011, under a private equity financing, we issued 2,500,000 units at \$0.30 per unit to Robert Andjelic. Each unit consists of one common share and one warrant entitling the holder to purchase one share of common stock for \$0.50 per share. The warrants expire on April 7, 2013. On the same date, we entered into the Board Observer Agreement with Mr. Andjelic. Subject to certain exceptions, Mr. Andjelic has the right to attend in a non-voting capacity any meeting of the board, to receive all notices of board meetings and other information distributed to the members of the board, and to receive copies of actions taken by written consent.

We have completed a number of transactions with relatives of our president:

- On April 7, 2011, under the private equity financing, we issued 833,334 units at \$0.30 per unit to Richard Jeffs. Each unit consists of one common share and one
 warrant entitling the holder to purchase one share of common stock for \$0.50 per share. The warrants expire on April 7, 2013.
- On April 7, 2011, under the private equity financing, we issued 833,333 units at \$0.30 per unit to Susan Jeffs. Each unit consists of one common share and one warrant entitling the holder to purchase one share of common stock for \$0.50 per share. The warrants expire on April 7, 2013
- On October 25, 2011 Susan Jeffs exercised her warrant to purchase 200,000 units of our common stock at a price of \$0.30 per share. The shares were issued on November 28, 2011.

ITEM 14: PRINCIPAL ACCOUNTING FEES AND SERVICES

(1) Audit Fees and Related Fees

The aggregate fees billed and accrued for each of the last two fiscal years for professional services rendered by our principal accountant for the audit of our annual consolidated financial statements and for the review of our financial statements or for services that are normally provided by the accountant in connection with statutory and regulatory filings or engagements for those fiscal years were:

2012 - \$23,984 - Dale Matheson Carr-Hilton Labonte LLP 2011 - \$31,966 - Dale Matheson Carr-Hilton Labonte LLP

(2) Audit-Related Fees

The aggregate fees billed in each of the last two fiscal years for assurance and related services by the principal accountants that are reasonably related to the performance of the audit or review of our financial statements and are not reported in the preceding paragraph:

2012 - \$0 - Dale Matheson Carr-Hilton Labonte LLP 2011 - \$0 - Dale Matheson Carr-Hilton Labonte LLP

(3) Tax Fees

The aggregate fees billed in each of the last two fiscal years for professional services rendered by the principal accountant for tax compliance, tax advice, and tax planning was:

2012 - \$5,832 - Dale Matheson Carr-Hilton Labonte LLP 2011 - \$2,755 - Dale Matheson Carr-Hilton Labonte LLP

(4) All Other Fees

The aggregate fees billed in each of the last two fiscal years for the products and services provided by the principal accountant, other than the services reported in paragraphs (1), (2) and (3) was:

2012 - \$0 - Dale Matheson Carr-Hilton Labonte LLP

2011 - \$0 - Dale Matheson Carr-Hilton Labonte LLP



We do not have an audit committee. Our board of directors pre-approves all audit and permissible non-audit services provided by the independent auditors. These services may include audit services, audit-related services, tax services and other services.

ITEM 15: EXHIBITS

See the index to financial statements on page 40.

The following table sets out the exhibits either filed herewith or incorporated by reference.

Exhibit	Description
3.1	Articles of Incorporation ¹
3.2	By-laws ¹
10.1	Securities Purchase Agreement dated as April 7, 2011 ²
10.2	Registration Rights Agreement pursuant to the Securities Purchase Agreement dated April 7, 2011 ²
10.3	Form of Warrant dated April 7, 2011 ²
10.4	Red Metal Resources Ltd. 2011 Equity Incentive Plan ³
10.5	Contract for the option to purchase mining holdings (Pibe) dated November 25, 2011 between Manuel Antonio Cortes Araya and Minera Polymet
	Limitada ⁶
10.6	Form of the Loan Agreement and Promissory Note issued for the debt financing with related parties ^{6,7}
16	Letter re change in certifying accountant ⁴
21	List of significant subsidiaries of Red Metal Resources Ltd. ⁵
23	Consent of Dale Matheson Carr-Hilton Labonte LLP ⁶
31.1	Certification of chief executive officer and president pursuant to Rule 13a-14(a)/15d-14(a) ⁶
31.2	Certification of chief financial officer pursuant to Rule 13a-14(a)/15d-14(a) ⁶
32	Certification pursuant to 18 U.S.C. Section 1350 ⁶
101	The following financial statements formatted in Extensive Business Reporting Language (XBRL): (i) consolidated statements of operations, (ii)
	consolidated statements of cash flows, (iii) consolidated balance sheet, (iv) consolidated statement of changes in stockholders' equity, and (v) the notes
	to the consolidated financial statements. ⁹

¹Incorporated by reference from the registrant's report on Form SB-2 filed with the Securities and Exchange Commission on May 22, 2006 as file number 333-134-363

² Incorporated by reference from the registrant's registration statement on Form S-1 filed with the Securities and Exchange Commission on May 16, 2011 ³ Incorporated by reference from the registrant's registration statement on Form S-8 filed with the Securities and Exchange Commission on September 23, 2011.

⁴ Incorporated by reference from the registrant's report on Form 10 filed with the Securities and Exchange Commission on February 12, 2010 ⁵ Incorporated by reference from the registrant's report on Form 10 filed with the Securities and Exchange Commission on February 12, 2010

6 Filed herewith

7 Denotes a management contract



SIGNATURES

In accordance with Section 13 or 15(d) of the Exchange Act, the registrant caused this report to be signed on its behalf by the undersigned, thereunto duly authorized.

Dated: March 22, 2012

RED METAL RESOURCES LTD.

By: /s/ Caitlin Jeffs

Caitlin Jeffs, Chief Executive Officer

By: /s/ John Da Costa

John Da Costa, Chief Financial Officer

Pursuant to the requirements of the Securities Exchange Act of 1934, this report has been signed below by the following persons on behalf of the Registrant and in the capacities and on the dates indicated

Signature	Title	<u>Date</u>
<u>/s/ Caitlin Jeffs</u> Caitlin Jeffs	Chief Executive Officer, President, Secretary and director	March 22, 2012
<u>/s/ John Da Costa</u> John Da Costa	Chief Financial Officer	March 22, 2012
<u>/s/ Michael Thompson</u> Michael Thompson	Director	March 22, 2012

Exhibit 10.5

267 Notary Stamp Ricardo Olivares Pizarro Signature

Notary Stamp Ricardo Olivares Pizarro

Index No. 1,352

ACV

Mining Manifestación Purchase Option Contract from Manuel Antonio Cortes Araya To Minera Polymet Limitada

Appearing in Vallenar, Republic of Chile, on November 25, 2011, before me, **RICARDO OLIVARES PIZARRO**, Lawyer, Notary Public and Official Registrar of Commerce and Mines, with an office at 960 Calle Prat, local 14, are: **MANUEL ANTONIO CORTEZ ARAYA**, ID No. 9 466 739-9, Chilean, single, domiciled at 298-A calle Arturo Alessandri, community of Vallenar, hereinafter "the Seller"; and **KEVIN ROBERT MITCHELL**, Canadian, married with totally separate assets, miner, ID No.14 498 917-1, representing, as authorized, **MINERA POLYMET LIMITADA**, a Chilean mining company, tax No. 76 814 170-3, both domiciled at 3260 calle Baldomero Lillo, Vallenar. The appearing parties are of legal age and have verified their identities with ID cards and state: **I:** Identification of Manifestación: Manuel Cortés declares to be the sole and exclusive owner of the mining manifestación designated PIBE 1-20, located in sector Sierra la Chinchilla, community of Vallenar, Province of Huasco, Region of Atacama. Its UTM coordinates refer to the international elipsoide reference of 1924, Datum sudamericano La Canoa of 1956, Zone 19 and are, as a point of interest, the following: North:6.843.300.000m and East 348.500.000m. The total surface area at the time was 200 hectares, divided into 20 properties of 10 hectares each. The application for mensura was filed on the date of June 24, 2011, for the total of the properties stated, with a total surface area of 200 hectares, divided into 20 properties of 10 hectares each. The application for Discoveries of the Registrar of Mines of Vallenar. The mining Manifestación identified was presented before the First Court of Vallenar and the substantiation of the establishment process is in case no. V-25,114-2010. The Manifestación PIBE 1-20 identified above will be designated hereinafter "Manifestación".

II: Declaration of Certainty and Responsibility: The Seller declares to be the sole owner of the Manifestación identified in Clause I of the present document, and that said Manifestación is not affected by any mortgage, ban, litigation, seizure, lien, promise of sale, option, or any other impediment that may affect free use, enjoyment or disposal and that no person may, with good reason, claim rights or report defects with respect to said Manifestación that has rightfully established and valid constitutional proceedings and has fully and timely paid all of the patents and taxes necessary for its establishment and protection. The Seller states that there exists no legal action, judgment, claim or threat of proceeding with respect to the Manifestación and that the legal titles are lawful and established in conformity with mining legislation and no person may, with good reason, claim rights or report defects with respect to said Manifestación, and the minerals contained therein, and that there exists no overlap, clash or conflict with any third party rights that may authorize said third party to explore or exploit any substance capable of being mined on the same land or area.

III: Option to Purchase Offer: By the present document, the Seller, MANUEL ANTONIO CORTÉS ARAYA, grants to MINERA POLYMET LIMITADA the option to purchase and irrevocably offers to sell, assign and transfer to MINERA POLYMET LIMITADA the Manifestación designated PIBE 1-20 identified in Clause I above, authorizing MINERA POLYMET LIMITADA to accept the option cited under the terms and conditions related in this contract. The Manifestación, and the minerals contained therein, will be sold and transferred with all of its usage, rights, customs, and obligations and free from all burdens, prohibitions, resolutory conditions, embargos, pending litigations, overlaps as well as any impediment that may affect free usage, enjoyment and disposal and with all of the mining patents fully paid. The Seller is responsible for the clear title, in conformity with the law.

IV: Purchase Price: The purchase price for the Manifestación identified in Clause I above is equivalent, in national currency, to the amount of US\$100,000. In spite of the above, in the event that the option to purchase the Mining Property is exercised prior to the expiration of the term indicated in Clause V that follows, the price of sale will increase by the amount of the option price that has not been accrued and paid, in conformity with that which is stipulated in Clause VII.

<u>V: Option Term</u>: The option term, within which MINERA POLYMET LIMITADA may freely accept or reject the offer of sale for the mining properties identified in Clause I, expires 36 months from the date of this document.

VI: KEVIN ROBERT MITCHELL, on behalf of MINERA POLYMET LIMITADA, accepts the option granted to MINERA POLYMET LIMITADA by virtue of this document, being authorized by said company to accept or reject the offer made by the Seller so that MINERA POLYMET LIMITADA may decide to accept or not accept the purchase of the Manifestación identified in Clause I at any time from the date of this document until the expiration of 36 months, under the terms of Article 169 and other applicable articles of the Mining Code. If MINERA POLYMET LIMITADA decides to accept the offer, it will declare its intentions by signing, before the Notary that authorizes this contract or before a substitute or replacement Notary, a public document stating the acceptance and that is accompanied by the payment of the outstanding portion of the option and sale price at the time of the signing of the acceptance document. The Notary will submit the payment to the Seller after having registered ownership of the Manifestación referred to in this document, which is free of all liens, mortgages, prohibitions and litigations, in the name of MINERA POLYMET LIMITADA. For this purpose, MINERA POLYMET LIMITADA will submit a cashier's cheque in the name of the Seller to the Notary that authorizes this document so that said Notary may submit said cheque to the Seller, or to whomsoever is his rightful representative, once the registrations with the Registrar of Mines of Vallenar and the other certifications that fulfill that which is indicated in this Clause have been duly verified. The parties expressly stipulate that the submission of the cashier's cheque for the amount of the price of sale before indicated will produce a novation and, as a consequence, the act of submission will fully and irrevocably extinguish the obligation of MINERA POLYMET LIMITADA to pay the price of sale. The corresponding Registrar of Mines, having seen a copy of the present document and a copy of the acceptance document that MINERA POLYMET LIMITADA may sign, will register the mining properties, identified in Clause I of this document, in the name of MINERA POLYMET LIMITADA, all by virtue of that which is stipulated in the final paragraph of Article 169 of the Mining Code that deals with option contracts for mining concession purchase, according to which, the sole acceptance of the irrevocable offer will be sufficient to complete the proposed sale, with the sole requirement that both the offer and the acceptance be recorded in public documents. It is stated that the present option is granted to be exercised upon all of the concessions together, and as such may not be exercised upon any one of the concessions, but rather upon all of them as if they were one body. MINERA POLYMET LIMITADA will send a copy of the acceptance that it may sign, in conformity with this Clause, to the Seller by means of ordinary mail to the address related in the appearing section of this document. The parties agree that an error or omission in the sending of said mail will not affect the full validity and effectiveness of said acceptance and the purchase of the mining rights. Without damage to the above, at any moment MINERA POLYMET LIMITADA may express, by public document annotated at the Registrar of Mines, its decision to decline the present option contract, without giving reason and taking the date of the marginal notation in the respective document as the date of the rejection of the offer. The document referred to must be sent by certified mail to the domicile of the Seller 30 consecutive days prior to the anticipated date on which the marginal notation is to be made. It will also be understood that MINERA POLYMET LIMITADA has declined to exercise the option if any one of the payments referred to in the following clause fails to be paid. In this case, the obligation of MINERA POLYMET LIMITADA to carry out the option installment payments and the price of sale, as indicated in the following clause, will cease immediately. Finally, in the event that MINERA POLYMET LIMITADA declines, it must lift, within 60 days and at its own expense, all of the prohibitions that may have been established with respect to these mining properties, by virtue of the present document.

<u>VII</u>: Option Price and Method of Payment: The price of the option contract is the amount of US\$400,000 to be paid in the equivalent of national currency pesos at the exchange rate indicated in Clause XI that follows. MINERA POLYMET LIMITADA will pay the price to the Seller in the following manner:

- a) Payment One: With the amount in legal currency that is equivalent to US\$40,000, to be paid in cash with this act and the Seller declares to have received in full conformity and satisfaction,
- b) Payment Two: With the amount in legal currency that is equivalent to US\$50,000 that will be paid within the term of 6 months from the date of this document,
- c) Payment Three: With the amount in legal currency that is equivalent to US\$60,000 that will be paid within the term of 12 months from the date of this document,
- d) Payment Four: With the amount in legal currency that is equivalent to US\$70,000 that will be paid within the term of 18 months from the date of this document,
- e) Payment Five: With the amount in legal currency that is equivalent to US\$80,000 that will be paid within the term of 24 months from the date of this document, and
- f) Payment Six: With the amount in legal currency that is equivalent to US\$100,000 that will be paid within the term of 30 months from the date of this document.

Payment one shall be paid in any event. The rest of the payments will accrue only in the case where MINERA POLYMET LIMITADA decides to pursue the option to purchase. Therefore, if MINERA POLYMET LIMITADA declines the offer made, whether by means of a declaration as referred to in Clause V of this contract or by failing to pay the amounts related above within the terms stated, the obligation of MINERA POLYMET LIMITADA to carry out the remainder of the option payments that have not accrued as of the date of the abandonment and to pay the purchase price will cease immediately, without damage to that which is stipulated later in this document. The Seller will not be obligated to repay the payments already received, which will be retained as sole and exclusive indemnity for the damages of any nature or type that may have, within the option term, caused the act of having impeded the negotiation or exploration of the Manifestación that is the object of this contract or that may have caused MINERA POLYMET LIMITADA to decide to decline the offer or that may have resulted from any other cause or motive related to this contract. If, within the term of 36 months, MINERA POLYMET LIMITADA opts to acquire the mining properties, it will pay the remaining price of sale upon exercising the acceptance option within the thirty days following the date of acceptance. In all cases the payment will be made by means of a cashier's cheque in the name of MANUEL ANTONIO CORTÉS ARAYA and against the signing before the Notary of the respective document who will report the payment itself.

<u>VIII: Payment for the price of sale</u>: The price of sale for the Manifestación identified in Clause I, payable upon the exercising of the option to purchase, is the amount in national currency pesos equivalent to US\$100,000 and which will be paid within the term of 36 months from the date of this document.

IX: Irrevocability: This contract will have the character of the option to purchase mines contract, indicated in Article 169 of the Mining Code, and agrees with the nature of irrevocability, so that the Seller may not repent or retract the offer. Consequently, at any time the sole acceptance of the irrevocable offer by MINERA POLYMET LIMITADA, will be sufficient to complete the sale with respect to the Manifestación. If the option term expires and MINERA POLYMET LIMITADA has not accepted the offer of sale for the Mining Properties referred to herein, it will be understood that MINERA POLYMET LIMITADA has declined to exercise the option granted in this document. If any of the payments of the option price that are identified in Clause VII of this document are not paid, it will be understood that MINERA POLYMET LIMITADA has declined to request the cancellation of the registrations that may have been made by virtue of this contract.

X: Royalty: MINERA POLYMET LIMITADA, in the case of exercising the purchase option in this document and provided that the Manifestación is exploited, is obligated to pay royalties, hereinafter "the Royalty", of 1.5% of the value corresponding to the liquid or net sales of the refined minerals of copper or NSR that have been extracted from the Manifestación and have been paid for by ENAMI or any other purchaser. This payment will have an upper limit of US\$1,000,000 to be paid in the equivalent of national currency at the "observed" exchange rate. The payment of the royalty of 1.5% corresponding to the net or liquid sales referred to above will be made monthly and, to that effect, the settlements for each period will be carried out within the 10 days following the date on which ENAMI or any other purchaser has carried out the respective payment. The settlement will be sent to MANUEL ANTONIO CORTÉS ARAYA, for his review, together with sufficient data to determine the amount and the value corresponding to the royalty. If Manuel Cortés does not carry out observances regarding the settlement within seven days following the submission on the part of MINERA POLYMET LIMITADA, it will be understood that said settlement and the corresponding payment will have been totally and definitively approved. The payment of the royalty must be accompanied by a declaration that demonstrates, with reasonable detail, the work carried out on the mining properties and the results up until the date of payment. In with the sufficient data that MINERA POLYMET LIMITADA must provide, there must be the bills of sale from ENAMI or any other purchaser together with the respective invoice book. In the event that MANUEL ANTONIO CORTÉS ARAYA has observances with respect to said documents, he may request from MINERA POLYMET LIMITADA authorization to access the records related to them, having given proper advance notice. At any time, and while the amount indicated in this clause is not fully paid, MINERA POLYMET LIMITADA may put and end to the payment of the Royalty indicated above, and as such, it must pay to Manuel Cortes the difference between the payments made as of that date and the total amount of US\$1,000,000. Nothing in the present clause shall be interpreted as though MINERA POLYMET LIMITADA assumes the obligation to exploit the Manifestación that is given as an option in this act.

XI: Exchange Rate: The amounts of money expressed as dollars in the present document will be paid in national currency pesos at the Observed U.S. Dollar exchange rate, according to the exchange rate published by the Central Bank of Chile in the Official Gazette on the day of the respective payment according to that which is stipulated in number 6 of the First Chapter of the International Compendium of Exchange Rates. If there fails to be said exchange rate, that which is referred to in Article 20 of the First paragraph of the 2010 law will be applied.

XII: Protection of the Properties: During the option term, the Seller will be responsible for the judicial and extrajudicial defense of the Manifestación and the minerals contained therein. Consequently, the cost of said defense will be the exclusive responsibility of the Seller.

XIII: Prohibition to Mortgage or Transfer: For the purpose of the fulfillment of the obligations that arise in the present unilateral purchase option contract, the Seller, in this act, establishes in favour of MINERA POLYMET LIMITADA, the prohibition to transfer, establish mortgages or any other encumbrance, promise of sale and/or entering into of acts and contracts of any nature on the Manifestación that is the object of this contract, without express prior consent from MINERA POLYMET LIMITADA. If, in spite of the above, any act is executed or any contract is celebrated that limits or affects or that may limit or affect the tenancy, possession or ownership of the mining properties that are the object of this contract, or the minerals contained therein, that act or Contract will be terminated ipso facto once the company accepts the irrevocable offer made in this document, in conformity with Article 169 of the Mining Code and without damage to the other corresponding rights, in conformity with this contract and with the law.

<u>XIV</u>: Other Rights and Obligations of MINERA POLYMET LIMITADA</u>: Without damage to that which is established in the present contract, MINERA POLYMET LIMITADA will also have the following rights and obligations:

1) As of this date, MINERA POLYMET LIMITADA will be able to carry out labour or work for the purpose of exploration, examination, prospecting and exploitation of the minerals in which it is interested and in any form in which they are found, and whether or not they are associated with other minerals, within the area of the Manifestación identified in Clause I above. MINERA POLYMET LIMITADA may make their own the minerals extracted as a result of the labour or work identified above. For these purposes, MINERA POLYMET LIMITADA may carry out work of examination, investigation, prospecting, drilling, galleries, tunnels, roads, boring, sample analysis and other necessary work sufficient to determine the decision to accept, to not pursue, to decline or to reject the option and all to be done with human resources and its own equipment or that of a third party contracted for such purposes. MINERA POLYMET LIMITADA will be exclusively responsible for the mining worksites for exploration and exploitation that are located on the property, as well as the effects that such worksites produce, having to fulfill all applicable judicial resolutions in kind. In the event that MINERA POLYMET LIMITADA initiates the exploitation of the Manifestación prior to the date of the exercising of the purchase option, it must pay to the Seller the Royalty indicated above. If, after having initiated the exploitation of the Mining Properties, MINERA POLYMET LIMITADA decides to accept the offer of sale and to exercise the option to purchase the Manifestación, the amounts paid as Royalty, as described in the present number, will be considered an advance on the price of sale. Likewise, in the event that MINERA POLYMET LIMITADA decides not to accept the offer of sale and to not exercise the option to purchase the Manifestación, the amounts paid as Royalty as described in the present number, will remain the property of the Seller as indemnity for damages.

- 2) To make the payments agreed upon in the amounts indicated, within the terms stipulated in Clause VII of the present document, unless it is decided to not pursue, to decline or to reject the purchase option.
- 3) To reimburse the Seller for the amounts paid as payments or patents for the protection of the mining properties that are the object of this contract and identified in Clause I, and those which are incurred during the option term.
- 4) To not establish mining concessions for itself or for a third party in the area of the Manifestación identified in Clause I of this document.
- 5) To carry out all of the geophysical and geological studies and drilling campaigns at its own consideration and when deemed convenient, for the purpose of making a decision to exercise the Purchase Option. If the decision is to not exercise the option, said studies will be submitted, without cost and in their entirety, to the Seller within the term of 60 days.
- 6) The parties are in agreement that in the event that, for any reason outside of their control, including the acts of nature examined in Article 45 of the Civil Code, MINERA POLYMET LIMITADA finds itself unable to carry out the work of exploration, examination and prospecting on the Manifestación, the terms indicated in the present document will be suspended while the impediment lasts and remains. The terms related will be increased by the number of days they were suspended.

XV: Prohibitions and Limitations:

1) The Seller shall not, for the benefit of a third party, whether they are concession miners or surface landowners, establish obligations or other rights that may totally or partially affect the exercising of the rights that MINERA POLYMET LIMITADA acquires in the present contract. Likewise, rights of any nature regarding the surface land, surface and subterranean waters shall not be established for the benefit of a third party. Equally, in the event that MINERA POLYMET LIMITADA must establish obligations in order to carry out the work of exploration, discovery, sample analysis and the gathering of minerals, the Seller is obligated to give the written authorization required to obtain said obligations.

- 2) The Seller is obligated to maintain strict confidentiality regarding all of the information, technical data from exploration and exploitation, and know-how as well as all other information related to the work MINERA POLYMET LIMITADA or its contracted parties develop on the mining properties.
- 3) MANUEL ANTONIO CORTÉS ARAYA shall not file new pediments or manifestaciones and shall not establish new exploration or exploitation concessions, either for himself or for a third party, within the area of the mining Manifestación identified in Clause I of this document.
- 4) MANUEL ANTONIO CORTÉS ARAYA shall not totally or partially assign or transfer the rights and authorizations that are dealt with in this contract, without prior and written consent from MINERA POLYMET LIMITADA

<u>XVI</u>: Water Rights: During the term of the present contract, MINERA POLYMET LIMITADA may use the water that originates within the area of the Manifestación for the work of exploration. Likewise, MINERA POLYMET LIMITADA may also, at its own expense, request the exploration of subterranean water or rightfully request the respective subterranean water use rights.

XVII: Assignment of the Contract on the part of MINERA POLYMET LIMITADA: MINERA POLYMET LIMITADA may, being authorized by the Seller, at any time sell, assign, transfer or dispose of in any form, all or part of its rights in this contract or of the mining properties and other goods acquired by virtue of this contract, provided that the purchaser or assignee of such rights promises to fully observe the obligations that MINERA POLYMET LIMITADA has contracted in this document.

XVIII: Domicile: For all legal purposes, the parties establish their domicile in the city and community of Vallenar, and defer to the authority of the courts of said city.

XIX: Expenses: The notary, Registrar, and other expenses generated as a result of the signing of this option contract will be the responsibility of MINERA POLYMET LIMITADA.

XX: Power of Attorney: The contracting parties agree to grant power of attorney to Néstor Pérez de Arce Senoceaín, national ID no. 2 497 949-8, domiciled at 1583 calle Prat in the city of Vallenar, so that he may issue the public or private documents needed for the purpose of correcting errors, rectifying, clarifying, adding, complementing, and omitting all of the facts, citations, designations, mentions and records of any nature that may be necessary for the completion, registration and subregistration of the present document with the registers of the respective Registrar of Mines or any other corresponding Registrar.

XXI: Power: The holder of an official copy of the present document is authorized to request the registrations, subregistrations, marginal annotations and any other procedures that the parties wish to make before the Registrar of Mines or any other corresponding Registrar. The legal capacity of Kevin Robert Mitchell to represent MINERA POLYMET LIMITADA is stated in the public document of Constitution of said company dated July 17, 2007 and signed before the notary of Vallenar, Ricardo Olivares Pizarro, and is not inserted here because it is known by the parties and the authorizing Notary. Minutes drawn up by the lawyer Enrique Benítez Urrutia and received by email. After having read and understood the appearing parties sign. Copies are given. Annotated in the index under no. 1,352. I hereby swear.

XXXXX (illegible on translator copy) 50000 XXXXX (illegible on translator copy 214060

> Signature and fingerprint Manuel Antonio Cortes Araya C.I.No. 9466739-9

Signature and fingerprint Kevin Robert Mitchell C.I.No. 14498917-1 Authorized representative of Minera Polymet Limitada

> Notary Stamp Ricardo Olivares Pizarro Signature

> Notary Stamp Ricardo Olivares Pizarro Signature

I sign and stamp the present copy as a true copy of the original. C7 DIC 2011 Vallenar Ricardo Olivares Pizarro Registrar of Mines Vallenar

This Registrar of Mines certifies that on this date the purchase option contract for the Manifestación between MANUEL ANTONIO CORTÉS ARAYA and MINERA POLYMET LIMITADA for the mining property designated "PIBE 1-20" is entered on page 228, no.32 of the 2011 Register of Mortgages and Liens and the prohibitions on the back of page 39, no.23 of the 2011 Register of Bans and Prohibitions and also note has been made in the margin of the following registrations on page 3444, no.2797 of the 2011 Register of Discoveries of this Registrar of Mines of Vallenar.

Vallenar, December 7, 2011

Notary Stamp Ricardo Olivares Pizarro Signature

LOAN AGREEMENT

♦ date

♦ (the "Lender") of ♦ address, advanced \$♦ (the "Principal Sum") to Red Metal Resources Ltd. (the "Borrower") of 195 Park
Avenue, Thunder Bay, Ontario, P7B 1B9. The Lender advanced the funds on ♦ date.
The lender hereby agrees to advance to Borrower the principal amount of USD\$♦ (the "Principal Sum") on or before ♦ date.

The Borrower agrees to repay the Principal Sum on demand, together with interest calculated and compounded monthly at the rate of 8% per year (the "Interest") from \blacklozenge date. The Borrower is liable for repayment for the Principal Sum and accrued Interest and any costs that the Lender incurs in trying to collect the Principal Sum and the Interest.

The Borrower will evidence the debt and its repayment of the Principal Sum and the Interest with a promissory note (the "Note") in the attached form.

The Lender may, in its sole discretion, elect to convert any and all amounts of the Note into a private placement offering conducted by the Company upon the same terms and conditions of such offering. The parties agree to execute any and all documents necessary to effect such conversion.

LENDER

Red Metal Resources Ltd.

BORROWER

Per:

Per:

Authorized Signatory

PROMISSORY NOTE

Principal Amount: USD\$

For VALUE RECEIVED Red Metal Resources Ltd., (the "Borrower") promises to pay on demand to the order of \blacklozenge (the "Lender") the sum of \blacklozenge lawful money of United States of America (the "Principal Sum") together with interest on the Principal Sum from \blacklozenge date ("Effective Date") both before and after maturity, default and judgment at the Interest Rate as defined below.

For the purposes of this promissory note (the "Note"), Interest Rate means eight (8%) per cent per annum. Interest at the Interest Rate must be calculated and compounded monthly not in advance from and including the Effective Date (for an effective rate of 8.3% per annum calculated monthly), and is payable together with the Principal Sum when the Principal Sum is repaid.

Unless earlier repaid, the Lender may, in its sole discretion, elect to convert any and all amounts of the Note into a private placement offering conducted by the Company upon the same terms and conditions of such offering.

The Borrower may repay the Principal Sum and the Interest in whole or in part at any time without penalty.

The Borrower waives presentment, Protest, notice of protest and notice of dishonour of this Promissory Note.

BORROWER Red Metal Resources Ltd.

Per:

Authorized signatory

♦ date